Biogeosciences, 11, 4381–4391, 2014 www.biogeosciences.net/11/4381/2014/ doi:10.5194/bg-11-4381-2014 © Author(s) 2014. CC Attribution 3.0 License.





Field ¹³CO₂ pulse labeling reveals differential partitioning patterns of photoassimilated carbon in response to livestock exclosure in a *Kobresia* meadow

J. Zou^{1,3}, L. Zhao¹, S. Xu¹, X. Xu², D. Chen¹, Q. Li¹, N. Zhao¹, C. Luo¹, and X. Zhao¹

Correspondence to: X. Zhao (xqzhao@nwipb.cas.cn)

Received: 22 September 2013 – Published in Biogeosciences Discuss.: 12 November 2013

Revised: 25 June 2014 - Accepted: 12 July 2014 - Published: 20 August 2014

Abstract. Livestock exclosure has been widely used as an approach for grassland restoration. However, the effects of exclosures on grasslands are controversial and can depend on many factors, such as the grassland ecosystem types, evolutionary history and so on. In this study, we conduct field experiments to investigate the variations of the ecosystem function in response to livestock exclosure in a Kobresia humilis meadow with 6 years of grazing exclosure on the Qinghai-Tibetan Plateau. We focused on two ecosystem functions: plant community structure and ecosystem carbon cycling. The plant aboveground productivity, plant diversity and the composition of plant functional groups of the meadow were addressed as the indicators of the plant community structure. The ¹³C isotope pulse labeling technique was applied to evaluate the alterations of ecosystem carbon cycling during a short term. The results showed that the plant community structure was changed after being fenced in for 6 years, with significantly decreased aboveground productivity, species loss and varied composition of the four plant functional groups (grasses, sedges, legumes and forbs). Using the pulse labeling technique, we found a lower cycling rate of ¹³C in the plant-soil system of the fenced plots compared with the grazed sites during the first 24 h after labeling. A higher proportion of recovered ¹³C in the plant–soil system migrated into the soil as root exudates immediately after labeling at both fenced and control grazed sites, with a significantly lower proportion in the fenced site, coinciding with

the lower proportion of ¹³C lost from soil respiration. Thirty-two days after labeling, 37 % of the recovered ¹³C remained in the soil of the fenced plots, with significant differences compared to in the grazed plots (47 %). In addition, less ¹³C (5 vs. 7 %) was lost by soil respiration in the fenced plots during the chase period of 32 days. Overall, our study suggests that livestock exclosures have negative effects on the plant community structure and partitioning patterns of the photoassimilated carbon in the *Kobresia* meadow, and the effects on photoassimilated carbon cycling are likely to result from the variations of community structures in the ecosystem.

1 Introduction

In the grazing ecosystem, livestock is a major force in the determination of grassland productivity (McNaughton, 1979, 1983). Many studies have revealed the positive effects of grazing on grassland productivity with plant compensatory mechanisms (McNaughton, 1985; Kotanen and Jefferies, 1989). Moreover, grazing can increase the plant diversity and indirectly change the competitive relationships among species (Collins, 1987; Denslow, 1980; Knapp et al., 1999). However, the effects of grazing on the grassland ecosystem were shown to be controversial in different ecosystems or with variable intensity (Waser and Price, 1981). In addition to the contribution of palatable plants consumed by livestock,

¹Key Laboratory of Adaptation and Evolution of Plateau Biota, Northwest Plateau Institute of Biology, Chinese Academy of Sciences, Xining 810001, China

²Key Laboratory of Ecosystem Network Observation and Modelling, Institute of Geographical Sciences & Natural Resources Research, Chinese Academy of Sciences, Beijing 100101, China

³University of Chinese Academy of Sciences, Beijing 100049, China

the grassland also helps the ecosystem with C storage. In grazed grasslands, the removal of plants by grazing was suggested to decrease the migration of carbon into the ground (Morris and Jensen, 1998). Nevertheless, other works have suggested that grazing has positive effects on the community structure resulting in an increase of C sequestration (Reeder and Schuman, 2002; Derner et al., 2006).

Livestock exclosures have a potential value in assessing the effects of grazing upon vegetation and C sequestration in the grasslands (Bock et al., 1984; Cheng et al., 2011; He et al., 2011; Li et al., 2012; Su et al., 2003). Exclosures appear to favor higher community diversity and productivity compared with grazing in the arid grasslands (Bock et al., 1984; Cheng et al., 2011). Furthermore, grazing exclosures are widely used as a management practice to restore degraded grasslands (Li et al., 2012; Su et al., 2003). However, recent studies on a fenced Leymus chinensis grassland in northern China demonstrated that the outcomes from exclosure were related to the community types of the grasslands, with responses to litter accumulation dependent on plant density (He et al., 2011). Generally, there were cascade effects on C sequestration in the plant-soil system from variations of the community structure and other factors related to exclosure (Li et al., 2012; Su et al., 2003). Many studies demonstrated that plant diversity and the interactions among different species or plant functional groups had major effects on C sequestration (Fornara and Tilman, 2008; Steinbeiss et al., 2008). In addition, litter accumulation as a result of lack of grazing was suggested to suppress C cycling in the plant-soil system (Reeder and Schuman, 2002; Schuman et al., 1999).

On the Qinghai-Tibetan Plateau, one-third of the total area is occupied by grasslands at $1.5 \times 10^6 \,\mathrm{km}^2$ (Sun and Zheng, 1998). The grasslands of the Tibetan Plateau are one of the most extensive grazing systems in the world (Schaller, 1998). Much evidence indicates that grazing has been a widespread land use of the grasslands on the Qinghai-Tibetan Plateau since 10 000 years BP (before present; Qian, 1979; Guo et al., 2006). The plants of the Tibetan Plateau have evolved with grazing. The long history of grazing has had important effects on the community structure and ecosystem function of the grasslands on the Tibetan Plateau (Klein et al., 2004, 2008). It has been shown that grazing increases productivity of the grassland (Klein et al., 2007). However, conflicting findings suggest that grazing decreases the productivity of the grassland, especially overgrazing associated with privatization and sedentarization, which leads to land degradation (Zhao and Zhou, 1999; Miller, 1999). Livestock exclosures were widely used as an approach to restore the degraded grasslands on the Qinghai-Tibetan Plateau (Yeh, 2005). However, the policy of completely eliminating domestic grazing from grasslands may not be suitable for the grasslands with different vegetation types, degrees of degradation and evolutionary histories.

Large quantities of carbon are stored in the soil of grasslands, especially on the Qinghai–Tibetan Plateau, and, due to long cold winters, the C sequestration in soil has been shown to be stable (Kuzyakov and Domanski, 2000). The *Kobresia* pastures are characterized by productive vegetation with a dense root system (Miehe et al., 2008). Its high root/shoot biomass results in 90 % of the carbon assimilation being allocated into the ground of the pastures. It has been suggested that the *Kobresia* pastures may be a moderate C sink as a result of a neutral net ecosystem CO₂ exchange (Ni, 2002; Shi et al., 2006). However, this C sink is vulnerable to land use and grassland management, which have been suggested to be decisive factors for a C sink and source switch in the *Kobresia* pastures (Wang et al., 2005).

In order to investigate how livestock exclosure affects the grassland ecosystem function, we focused on the assessment of vegetation properties and ecosystem services as C storage of a 6-year grazing exclosure meadow on the Qinghai–Tibetan Plateau. A stable C-isotope analysis was carried out to track the newly assimilated carbon for C sequestration. We were interested in (1) the variations of the vegetation community structure after exclosure, (2) the cycling of the newly assimilated ¹³C in the plant–soil system in response to exclosure, and (3) if plant community structure influences ¹³C cycling in the plant–soil system.

2 Materials and methods

2.1 Site description

The study was conducted at the Haibei Alpine Meadow Ecosystem Research Station, located in northeastern Tibet $(37^{\circ}29'-45' \text{ N}, 101^{\circ}12'-23' \text{ E})$ at an altitude of 3250 m. The station has a continental monsoon-type climate, characterized by long, cold winters and short, cool summers. The annual average temperature is -2° , with the coldest monthly temperature of -18° recorded in January, and the warmest of 10° in July. The mean annual precipitation ranges from 426 to 860 mm, with more than 80% precipitation occurring in the short summer from May to September. The annual average sunlight is 2462.7 h, 60 % of which is available for plants to grow. This provides advantages for the photosynthesis of herbage. The research area is dominated by four of the most important vegetation communities: Kobresia humilis meadows, Dasiphora fruticosa shrubs, Kobresia pygmaea meadows and Kobresia tibetica swamp meadows. Plants grow from May to September.

The experiments were carried out at the alpine *Kobresia humilis* meadow. The soil of the *Kobresia humilis* meadow is classified as Mat Cry-gelic Cambisols according to the Chinese National Soil Survey and Classification System (Chinese Soil Taxonomy Research Group in Institute of Soil Science of CAS, 2001). The vegetation is mainly dominated by *Kobresia humilis*, *Stipa aliena*, *Festuca ovina*, and so on.

Our experimental site is situated along a valley floor. And the meadow was characterized by a long winter grazing history, from 1 January to 30 March each year. The grazing intensity was 3.51 sheep ha⁻¹ season⁻¹, identified as a moderate grazing practice. The fenced meadow with an area of $50 \,\mathrm{m} \times 50 \,\mathrm{m}$ was established in 2005 in the experiment site. It excluded yaks, sheep and goats during the whole year. The grazed meadow with an area of more than 50×50 m to the side of the fenced meadow was used as the control site. Before exclosure, the vegetation and other environmental conditions inside and outside the fence were homogeneous, and this homogeneity can reduce or eliminate the effects of potential bias from variable sources on the differences between treatments. Four independent quadrates in each treatment were selected to investigate the vegetation composition, while four independent plots were selected to carry out the stable ¹³C isotopic labeling experiment. All the replications in the experiments were dispersed at random with about 10 m of spacing between the experimental areas. One quadrate for vegetation investigations corresponded to one adjacent ¹³C labeling plot. The distance between the quadrate and the adjacent labeling plot was about 3 m. In our study, the experimental quadrates and plots in each treatment were in a segregated area, and the differences between the meadows under exclosure and under grazing might possibly be due to factors other than the treatment effects during the 6-year exclosure; however, the identical environmental conditions between the treatments during exclosure decreased this possibility. Therefore, all the differences between the meadows under exclosure and grazing were assumed to be due to the exclosure effects.

2.2 Vegetation structure analysis

We investigated the vegetation structure in the fenced and control grazed sites in late August during the experiment period. Four quadrates were selected randomly in each site. The size of each quadrate was $50\,\mathrm{cm} \times 50\,\mathrm{cm}$.

The point-intercept method was carried out to assess the percentage of vegetation coverage of the recorded species (Walk, 1996). In each quadrate, a $50 \,\mathrm{cm} \times 50 \,\mathrm{cm}$ frame with 100 squares divided by nylon strings, each square measuring $5 \text{ cm} \times 5 \text{ cm}$, was placed over the vegetation. We vertically inserted a short, thin metal rod from the canopy top down to the ground in each square. The species hit by the rod were recorded in the square, and the species diversity of each site was the sum of species found in the four quadrates. The ratio of total hits of each species in the quadrates to the 100 squares was recognized as the relative coverage of the species. Then, the aboveground biomass was harvested from each quadrate to evaluate the productivity of the grassland. Living and dead materials were separated and living species were divided into four functional groups: grasses, sedges, legumes and forbs. The biomass of each functional group was assessed and the samples oven-dried at 70° for $48\,h$ before weighing.

2.3 ¹³ C pulse labeling

We carried out the ¹³C pulse labeling experiment on 22 July 2011, which was a clear day. Four replicates were selected in the fenced and grazed sites, respectively. Each plot replicate was pulse-labeled in a closed chamber consisting of a stainless steel base $(1 \times 1 \text{ m}, 10 \text{ cm height})$ with a channel on the top and a PVC (polyvinyl chloride) cover $(1 \times 1 \text{ m},$ 45 cm height). The bases were installed in the soil at 10 cm depth on the day before the pulse labeling. When the pulse labeling experiment began, the PVC covers were sealed to the bases using air-tight water seals in the channel on the bases. All the plots were labeled in the ¹³CO₂ atmosphere simultaneously between 10:00 and 12:00 LT, with several minutes of difference between pairs of plots. The ¹³CO₂ was released by carefully injecting 10 mL of 10 % H₂SO₄ into the container holding the solution of 2.0 g Na₂¹³CO₃ in each chamber. The containers were connected to the chambers by tubing and were mounted in the center of the plots before the chambers were sealed. The air in each chamber was circulated by the fans mounted on the PVC cover to guarantee a uniform air environment. The chambers were removed after 2 h. Before opening the chambers, the chamber air was injected into 1M NaOH using syringes to absorb the unassimilated ¹³CO₂ in the chambers.

2.4 Sampling

After pulse labeling, samples were collected at 0, 3, and 6 h, and at 1, 4, 11, 18, and 32 days in each replicate pot at the two experiment sites.

At each sampling occasion, shoot samples were harvested in $10 \, \mathrm{cm} \times 10 \, \mathrm{cm}$ squares by clipping the aboveground plant parts of all species. The shoot samples were separated into living and dead and the living shoots were oven-dried and ground ($< 0.25 \, \mathrm{mm}$) for $^{13}\mathrm{C}$ measurement.

Immediately after shoot sampling, the static alkali absorption method was used to assess the amount of CO2, including ¹³CO₂, released from soil respiration (Hafner et al., 2012; Singh and Gupta, 1977). Briefly, CO₂ samples of the soil respiration were absorbed in alkali (NaOH) in a closed chamber (10 cm diameter, 10 cm high) on the soil surface where the shoot samples were clipped. At the sampling occasions of 3 and 6h, and 1, 4, 11, 18, and 32 days after labeling, the containers holding alkali were well-sealed until laboratory analysis. To estimate total CO₂ efflux, the CO₂ trapped in the NaOH solution was precipitated with a 2 M barium chloride (BaCl₂) solution and the NaOH was titrated with 0.1 M hydrochloric acid (HCl) against a phenolphthalein indicator (Zibilske, 1994; Werth and Kuzyakov, 2008). A total of 10 mL of SrCl₂ was added to 10 mL of NaOH of each sample to produce SrCO₃ precipitation. The SrCO₃ precipitation

Biomass $(g m^{-2})$ Plant functional group Species diversity Vegetation cover (%) Fenced Grazed Fenced Grazed Fenced Grazed Grasses 6 6 $264.43 (\pm 28.11)$ 198.30 (±39.60)* $109.5 (\pm 5.07)$ $81.5 (\pm 9.88)^*$ Sedges 3 3 $29.17 (\pm 11.46)$ $46.18 (\pm 16.08)$ $8.5 (\pm 3.70)$ $17.25 (\pm 12.66)$ 6.5 (±4.43) Legumes 2 5 $1.57 (\pm 1.71)$ 42.58 (±14.79)* 41.5 (±11.45)* 22 Forbs 18 $56.59 (\pm 25.12)$ 116.29 (±19.17)* $61.5 (\pm 19.82)$ 97.25 (±7.50)* Total 29 36 $351.76 (\pm 5.84)$ 403.35 (±41.29)* $186 (\pm 22.99)$ $237.5 (\pm 16.82)^*$ Litter $219.00 (\pm 82.57)$ $104.08 (\pm 5.39)^*$

Table 1. Species diversity, mean (\pm SD – standard deviation) vegetation aboveground biomass, and vegetation cover in the fenced and control grazed meadows.

in the NaOH solution was neutralized with degassed water and oven-dried for ¹³C measurement.

Soil cores of 8 cm in diameter were taken from three layers, 0–5, 5–15 and 15–30 cm, immediately after air sampling. All roots and soil in the cores were carefully extracted and sieved with a 2 mm screen. The soil samples that passed through the sieve were air-dried and ground (< 0.15 mm). For ¹³C measurement in soil organic C (SOC), carbonates were removed from the soil samples by washing in 0.1 M HCl for 24h (Midwood and Boutton, 1998), the samples were then neutralized by adding deionized water and dried at 40° before the ¹³C measurement. The roots were carefully washed with river water and rinsed with deionized water through a 0.15 mm screen to remove attached soil and dark-brown/black debris. The roots were further separated into living and dead components based on their color and texture. The living roots were treated in the same way as the living shoots for ¹³C measurements. Only data from living roots are mentioned in this work.

2.5 Measurement and calculations

The carbon contents in the samples were measured with an elemental analyzer; and the natural abundance in samples, which was expressed as δ^{13} C (‰), was determined with a MAT 253 stable isotope ratio mass spectrometer system coupled to an elemental analyzer.

The isotopic ratio (^{13}C / ^{12}C) of each sample R_{sample} was calculated as

$$R_{\text{sample}} = (\frac{\delta^{13}C}{1000} + 1) \times R_{\text{PDB}}.$$

 $R_{\rm PDB} = 0.011237$ is the isotopic ratio of $^{13}{\rm C}\,/\,^{12}{\rm C}$ in Pee Dee Belemnite.

The ^{13}C in the total C in the samples as ^{13}C (at %) was calculated as

13
C(at%) = $\left(\frac{R_{\text{sample}}}{R_{\text{sample}} + 1}\right) \times 100.$

Because of the existence of natural abundance of $\delta^{13}C$ (‰) in the unlabeled samples, the isotopic ratio in the total C in the

unlabeled samples should be subtracted from that in the samples to assess the $^{13}{\rm C}$ (at %) derived from the pulse labeling in the samples.

13
C excess (at%) = 13 C of samples (at%)
- 13 C of unlabeled samples (at%)

Finally, the following equation was used to determine the amount of ¹³C incorporated in the samples from pulse labeling:

C pool size (g m⁻²) is the carbon content in samples, which was assumed to be constant in shoots, roots and soil during the chase period.

% of recovered
$$^{13}\text{C} = \frac{^{13}\text{C}_{t \text{ amount}}}{^{13}\text{C}_{0 \text{ amount}}} \times 100$$

was calculated to determine the partition (%) of 13 C recovery incorporated into C pools at a special time t after the labeling. 13 C $_{t \, amount}$ represented the 13 C mass incorporated into the carbon pools at a special time t, and 13 C $_{0 \, amount}$ represented the 13 C mass incorporated into the plant–soil system by summation of 13 C amounts measured in shoots, roots and soil at 0 h after the pulse labeling.

2.6 Statistical analyses

All statistical analyses were performed using SPSS 19.0 software. Data were analyzed by ANOVA (analysis of variance). The only factor was the land use type: fenced and grazed. The statistical analyses of 13 C recovery (%) in carbon pools at each sampling time between the fenced and grazed meadows during the chase period were performed. P < 0.05 was considered statistically significant for differences between the fenced and grazed meadows.

^{*} Indicates significant differences at P < 0.05 between the fenced and grazed meadows (n = 4).

Table 2. Mean (\pm SD) C stocks (Mg C ha⁻¹) aboveground and belowground C pools, and mean (\pm SD) soil respiration rate (Mg C ha⁻¹ d⁻¹) during the chase period in the fenced and grazed meadows

| | Depth | Fenced | Grazed |
|-----------------------|--------|---------------------|--------------------|
| Shoot | | 1.46 (±0.23) | 2.12 (±0.25)* |
| Roots | 0-5 | $5.45 (\pm 3.03)$ | $2.89(\pm 1.11)$ |
| | 5-15 | $1.80 (\pm 1.66)$ | $1.09 (\pm 0.32)$ |
| | 15-30 | $0.72 (\pm 0.28)$ | $0.42 (\pm 0.10)$ |
| | 0 - 30 | $7.96 (\pm 4.85)$ | $4.40 (\pm 1.28)$ |
| Soil | 0-5 | $26.30(\pm 4.41)$ | 18.72 (±2.33)* |
| | 5-15 | 44.64 (±5.41) | $43.10 (\pm 5.49)$ |
| | 15-30 | $38.29 (\pm 1.19)$ | 41.79 (±2.07)* |
| | 0 - 30 | $109.23(\pm 4.01)$ | 103.61 (±5.15) |
| Soil respiration rate | | $0.025~(\pm 0.002)$ | 0.035 (±0.002)* |
| | | | |

^{*} Indicates significant differences at P < 0.05 between the fenced and grazed meadow (n = 4).

3 Results

3.1 Vegetation composition

A total of 6 years without grazing has lead to remarkable alterations in the vegetation composition of the *Kobresia humilis* meadow.

The fenced meadow had a lower aboveground biomass and a larger aboveground litter mass than the grazed meadow (Table 1). In addition, the composition of the shoot biomass was changed after exclosure (Table 1). The relative biomass of each of the four functional groups to the total shoot biomass in the fenced meadow was 75, 8, 0.4 and 16% corresponding to grasses (Gramineae species), sedges, legumes and forbs, respectively, and different from those of the grazed meadow (49, 11, 11 and 29 %, respectively). The uniformity in the composition of the functional groups was lower in the fenced meadow than in the grazed meadow. The biomass of Gramineae species was significantly higher in the fenced meadow than in the grazed meadow, but the biomass of legumes and forbs were significantly lower in the fenced meadow. However, the biomass of sedges had no significant differences between the fenced meadow and the grazed meadow (Table 1).

The total coverage of the meadow decreased significantly in the fenced meadow compared to the grazed meadow (Table 1). The coverage was significantly lower in the legumes and forbs of the fenced meadow, while the opposite response occurred in the grasses. The coverage of sedges had no significant differences between the fenced meadow and the grazed meadow (Table 1).

The plant diversity was reduced in the fenced plots (Table 1). The missing species were legumes and forbs and there was no variation in grasses and sedges.

3.2 Carbon stocks in the plant-soil system during the ¹³C chase period

The carbon stocks in the meadow under exclosure changed significantly only in shoots and soil organic C pools at 0-5 and 15-30 cm compared to the meadow under grazing (Table 2), based on the data during the chase period. The carbon stock in shoots was significantly lower in the fenced meadow than in the grazed meadow (Table 2). The carbon stock in roots at 0-30 cm increased in the fenced meadow compared to the grazed meadow, but the differences were not significant at each depth interval. The carbon stocks in roots decreased significantly with increasing soil depth in the two treatments. Soil organic C stocks at 0-5 and 15-30 cm were significantly different between the two treatments. SOC stocks at 0-5 cm were higher in the fenced meadow compared to in the grazed meadow, but it was lower at 15–30 cm. SOC stocks at 5–15 cm were not changed significantly after exclosure. SOC stocks at 0-30 cm depth were higher in the fenced meadow than in the grazed meadow, but the difference was not statistically significant. However, the C loss rate from belowground in soil respiration was significantly lower in the fenced meadow than in the grazed meadow (Table 2).

3.3 ¹³C allocation and dynamics in the plant–soil system

At the beginning of the chase period, the total amount of fixed ¹³C which was recovered by summation of ¹³C estimated in shoots, roots and soil (per m²), was assumed to be 100% of the net plant ¹³C fixation during the 2 h labeling time either in the fenced meadow or in the grazed meadow. The ¹³C losses from shoot respiration occurring concurrently with partitioning were not estimated. The recovery of ¹³C in shoots was significantly higher in the fenced plots (53%) compared to the grazed plots (42%) at this time (Fig. 1a). Conversely, the recovery of ¹³C in soil was significantly lower in the fenced plots (44%) than in the grazed plots (53%) (Fig. 1c). The recovery of ¹³C in roots had no significant difference between the fenced plots (3%) and the grazed plots (4%) (Fig. 1b).

The ¹³C recovery decreased following exponential decay in shoots within the chase period in both the fenced and grazed plots (Fig. 1a). The fixed ¹³C was exported from the shoots mainly by shoot respiration and belowground transport into the roots and soil. The partition of recovered ¹³C in shoots (14%) and belowground carbon pools (53%) in the plots at the end of chase period was significantly lower in the fenced meadow compared to that in the grazed meadow (Fig. 2). Accordingly, the ¹³C recovered in shoots and belowground carbon pools was 18 and 61% in the grazed plots. Being estimated from the recovery of ¹³C in shoots and belowground during the chase period, a higher ¹³C recovery was lost from shoot respiration in the fenced plots than in the grazed plots.

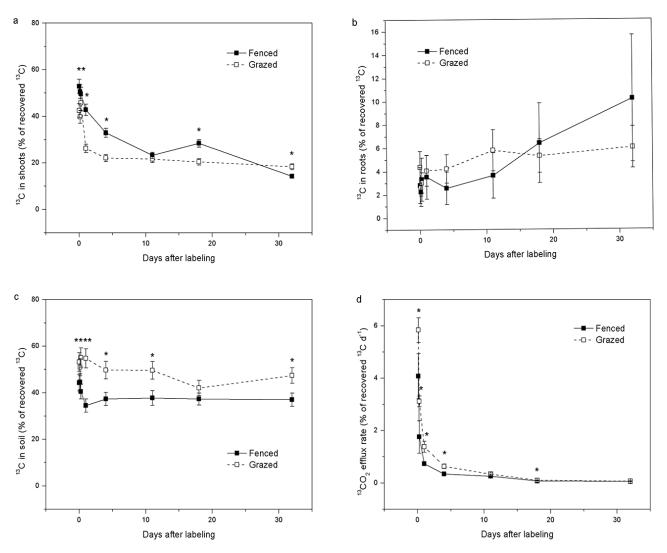


Figure 1. The dynamics of 13 C allocation (percentage of recovered 13 C) in shoots (a), roots (b), and soil (c) in the fenced and control grazed meadows during the 32-day chase period. The last figure shows the dynamics of the 13 CO₂ efflux rate (percentage of recovered 13 C d⁻¹) by soil respiration (d) during the chase period. * Indicates significant differences at P < 0.05 between the fenced and grazed meadows for each time step. Data are means \pm standard deviation (n = 4).

Exclosure had effects on the trend of ¹³C exported from shoots in the plots (Fig. 1a). The recovery of ¹³C declined in a rapid process from 53 to 23 % in the fenced plots during the 11-day period after labeling, and then it decreased to 14 % at the end of chase period. The recovery of ¹³C in the grazed plots decreased in a rapid process from 42 to 26 % during the 1-day period after labeling. Thereafter, it decreased to 22 % at day 4 and was followed by a slow decrease until the end of the chase period (Fig. 1a). The decline of recovered ¹³C in shoots was lower during the first 24 h after labeling in the fenced plots (10 %) than in the grazed plots.

Small proportions of fixed ¹³C were recovered in roots after 2 h of labeling both in the fenced plots and in the grazed plots (Fig. 1b). No significant differences in the recovery of ¹³C in roots were found between the fenced plots and grazed

plots at all sampling times during the chase period, probably as a result of the higher variability between the four plots (Fig. 1b). The recovery of ¹³C in roots reached its maximum at 32 days (10%) in the fenced plots and at 11 days (6%) in the grazed plots.

Belowground, ¹³C was mainly distributed in the soil of the fenced plots and the grazed plots (Fig. 2). The proportions of fixed ¹³C recovered in soil were significantly lower in the fenced plots compared to the grazed plots at all sampling times except 18 days after labeling (Fig. 1c). The recovery of ¹³C in soil declined at a higher rate during the first 24 h in the fenced plots than in the grazed plots (Fig. 1c). It reached its minimum (35 %) on day 1 and increased to 37 % on day 4 followed with nonsignificant differences until the end of

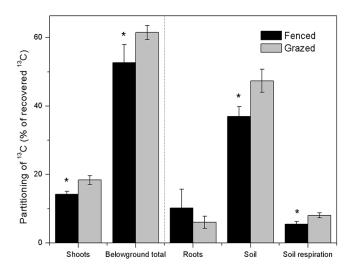


Figure 2. Partitioning of 13 C (percentage of recovered 13 C) in shoots and belowground of the fenced and control grazed meadows at day 32 of the chase period. The partitioning of 13 C (percentage of recovered 13 C) in belowground stocks was divided into three parts, including roots, soil stocks and loss by soil respiration (right side of figure). * Indicates significant differences at P < 0.05 between the fenced and grazed meadows. Data are means \pm standard deviation (n = 4).

the chase period in the fenced plots. In the grazed plots, a minimum (42 %) was reached 18 days after labeling.

Exclosures decreased the ¹³C recovery in total CO₂ efflux from soil respiration during the chase period in the fenced plots (5%) compared to the grazed plots (8%) (Fig. 2). The ¹³CO₂ efflux rate declined exponentially during the chase period both in the fenced and grazed plots. A higher ¹³CO₂ efflux rate from soil respiration occurred during the first 24h after labeling, thereafter, it declined gradually and slowly until the end of the chase period. The ¹³CO₂ efflux rate from soil respiration during the first 24h was significantly lower in the fenced plots compared to the grazed plots (Fig. 1d).

3.4 Vertical-spatial variations of belowground ¹³C allocation

The ¹³C recovery in roots decreased with depth in the fenced plots and in the grazed plots (Fig. 3a). The percentage of ¹³C in the top 5, 5–15 and 15–30 cm relative to the 30 cm depth averaged about 78, 15 and 7%, respectively, in the fenced plots compared to 72, 23 and 6% in the grazed plots during the chase period. The dynamics of ¹³C recovery in roots mainly occurred in the top 5 cm in the fenced plots, and there was a gradual and slow increase of the ¹³C recovery in the 5–15 cm depths. In the grazed plots it reached its maximum 11 days after labeling in the top 5 cm, similar to that in the total 30 cm; however, it reached its maximum on day 4 in the 5–15 cm depths. The recovery of ¹³C in the third layer

remained constant during the chase period in the two treatments (Fig. 3a).

The ¹³C recovery in the soil was not consistent with the rank order of the depth (Fig. 3b). The percentages of ¹³C recovery in the top 5, 5-15 and 15-30 cm relative to the total 30 cm averaged 13.9, 41.7 and 44.2 % in the fenced plots, respectively, compared to 9.1, 41.4 and 49.5% in the grazed plots during the chase period. No significant changes in ¹³C recovery in the top 5 cm occurred during the whole chase period except at several sampling times in the soil between the fenced plots and the grazed plots; however, significantly lower ¹³C recoveries in the second and third layers were found in the fenced plots than in the grazed plots (Fig. 3b). Similar dynamics of ¹³C recoveries in the top 5, 5–15 and 15–30 cm were suggested both in the fenced plots and in the grazed plots. As the dynamics in total 30 cm, the ¹³C recoveries at all three layers in the soil reached their minimum in the first 24 h in the fenced plots and at day 18 in the grazed plots (Fig. 3b).

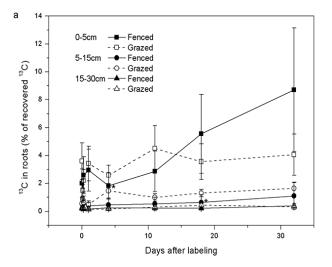
4 Discussion

Livestock exclosure alters the structure of grassland communities as well as the cycling of materials in the grassland ecosystem (Morris and Jensen, 1998; Reeder and Schuman, 2002; Derner et al., 2006; Altesor et al., 2005). Some field studies have proposed exclosure as an effective approach for restoring vegetation and improving C storage of the grassland (Li et al., 2012; Su et al., 2003), while others demonstrated that exclosure has had negative effects on C sequestration in grasslands (Reeder and Schuman, 2002). This apparent contradiction can be explained by the different evolutionary processes, degrees of degradation and grazing history in these grassland communities. Indeed, the effects of exclosures on grasslands are community-specific.

4.1 Effect of exclosure on vegetation structure

Our results indicated that the aboveground plant biomass, coverage and richness had significant decreases associated with the changes in functional group composition in *Kobresia humilis* meadows under exclosures compared to the meadows under grazing, where the grass (Gramineae species) increased in abundance compared to the decrease for the sedges, legumes and forbs (Table 1). These results are not consistent with several works that have demonstrated exclosures having positive effects on the growth of the vegetation (Morris and Jensen, 1998; Derner et al., 2006; Bock et al., 1984; Cheng et al., 2011). However, other studies have shown that exclosure is detrimental to the vegetation because of the lack of livestock grazing (McNaughton, 1983; Knapp and Seastedt, 1986).

The *Kobresia humilis* meadow is productive and is well known to evolve with grazing (Qian, 1979; Guo et al., 2006).



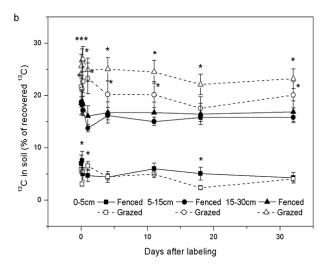


Figure 3. The vertical distribution dynamic of 13 C allocation (percentage of recovered 13 C) in roots (a) and soil (b) at layers of 0–5, 5–15 and 15–30 cm in the fenced and control grazed meadows during the 32-day chase period. * Indicates significant differences at P < 0.05 between the fenced and grazed meadows for each time step at each soil layer. Data are means \pm standard deviation (n = 4).

For a winter-grazing pasture in our research, the elimination of livestock from grassland caused more accumulation of aboveground litter, leading to a decrease of the bare ground area for the extension and reproduction of the vegetation in spring. Furthermore, and importantly, the litter on the ground may alter the productivity by reducing the absorption efficiency of radiation due to self-shading (Altesor et al., 2005; Knapp and Seastedt, 1986).

We showed that the composition of the four functional groups was changed after fencing of the grassland. The different characteristics of the functional groups and the aboveground accumulated litter may be important factors affecting the composition of the functional groups (Klein et al., 2004). Grasses dominating the canopy top of the meadow had a stronger competition for light than other functional groups in the grassland community (Kull and Aan, 1997). Many studies have demonstrated that light is one of the most important resources that determine plant production (Altesor et al., 2005; Knapp and Seastedt, 1986; Semmartin and Oesterheld, 1996). Self-shading due to the accumulated litter was detrimental to the growth of legumes and forbs, and lead to the biodiversity loss in the two functional groups (Grime, 1979, 1998; Huston, 1994). The growth of grasses was enhanced concurrently with the suppressed growth of legumes and forbs.

4.2 Effect of exclosure on ¹³ C dynamic and allocation

The $^{13}\mathrm{C}$ flux rate transported from shoots was lower in the meadow under exclosure. Immediately after labeling, a significantly larger recovery of $^{13}\mathrm{C}$ in shoots was found in the fenced plots compared to the grazed plots (Fig. 1a). A lower proportion of recovered $^{13}\mathrm{C}$ (10%) is lost from shoots by shoot respiration and belowground transport in the fenced

plots than that in the grazed plots (16%) during the first 24 h after labeling. These estimations in the two treatments were much lower than the value of 36.7% reported by Wu et al. (2010) and 77% found by Ostel et al. (2000).

Exclosure limited the ¹³C allocation into the ground compared to moderate grazing. Significantly lower recovery of ¹³C in soil was found in the fenced plots immediately after labeling (Fig. 1c), as a response of the lower ¹³C flux rate transported from shoots. The rapid decline of the recovery of ¹³C in soil under exclosure during the first 24 h confirmed the restricted ¹³C dynamics from shoots into soil as compared to that under moderate grazing. The lowest proportions of recovered ¹³C were allocated to roots both in the fenced plots and in the grazed plots immediately after labeling. This result was consistent with the reports on Lolium perenne (Kuzyakov et al., 1999; Kastovska and Santruckova., 2007). In a ¹³C labeling experiment on the alpine grassland, the results also indicated the amount of ¹³C recovered in living roots was the smallest within the belowground pools (Hafner et al., 2012). We indicated that the roots provided a rapid transport and much ¹³C fluxed into soil as root exudates. Also, it was supported by the slowly and gradually increasing of ¹³C incorporated in root biomass during the chase period. However, no significant differences of the ¹³C recovery in roots existed between the fenced plots and the grazed plots during the chase period. The ¹³CO₂ efflux rate in soil respiration decreased exponentially with time, which might be induced by the ¹³C redistribution from shoots. Exclosure lead to a significantly decreased ¹³CO₂ efflux rate compared to grazing. Considering the nonsignificant differences of ¹³C recovery in roots between the meadow under exclosure and grazing, the decrease might mainly result from the decrease in ¹³CO₂ released from soil. Decreased root exudates might decrease the abundance and activity of the microorganisms with a decreased C turnover rate in soil (Uhlirova et al., 2005). At the end of chase period, a significantly lower recovery of ¹³C in the fenced meadow (53%) was transported into the ground than in the grazed meadow (61%). The recovery of ¹³C transported into the ground in the two treatments was within the range of 40–80% of fixed C in perennial plants reported by Kuzyakov and Domanski (2000), and close to 58.7% was transported into the ground reported in the similar *Kobresia* meadow (Wu et al., 2010).

The significantly lower ¹³C allocation in soil under exclosure limited the vegetation productivity with significantly lower ¹³C allocation in shoots. Less ¹³C allocated in soil as root exudates under exclosure might decrease the ¹³C turnover in soil. Blagodatskaya et al. (2007) demonstrated the relationships between root exudation and SOM turnover through the abundance and activity of microorganisms in the rhizosphere. This processes had important impacts on soil nitrogen mineralization, furthermore, the decreased soil nitrogen mineralization rate under exclosure was detrimental to the nutrient supply for plant growth (Hamilton and Frank, 2001; Ayres et al., 2004). The lower recovery of ¹³C allocated in shoots at the end of the chase period might result from less nutrients available to absorb from the soil. However, the carbon stored in roots and the allocation of ¹³C in roots were not significantly influenced with the decreased proportion of fixed ¹³C in shoots under exclosure. The ¹³C recovered in roots tended to increase during the chase period in the fenced plots (Fig. 2b). Although a higher recovery of ¹³C was allocated in roots in the fenced plots than in the grazed plots, and higher spatial variability obscured the differences of ¹³C allocation in roots between the two sites. Plants increased the recovery of ¹³C in roots as a response to the shortage of nitrogen (Hamblin et al., 1990). We suggest that lower ¹³C turnover in soil with lower nitrogen acquisition stimulated root growth for nitrogen absorption.

Exclosure affected the vertical distribution of ¹³C in soil. Jobbagy and Jackson (2000) demonstrated that vegetation changes SOC distributions with depth in the soil through different carbon allocation in the system. Less ¹³C migrated from the roots to the soil at deeper depths in the fenced plots than in the grazed grasslands during the chase period. We suggest that the lower allocation of ¹³C in soil transported from shoots affected the vertical distribution of ¹³C in soil.

Exclosure in *Kobresia humilis* meadows under moderate grazing had negative effects on the carbon cycling in the plant–soil system, by limiting recently assimilated carbon input from vegetation and the carbon turnover in soil with important consequences on nutrient cycling for plant growth and carbon allocations. Relating the significant change in vegetation structure to the carbon cycling under exclosure, we hypothesize that the vegetation structure is the principal driver linking exclosure to recently assimilated carbon cycling in the plant–soil system. The decrease of aboveground biomass has important implications for carbon cy-

cling by limiting the contribution of recently fixed plant photosynthate to ecosystem carbon cycling. The plant richness has been demonstrated impacting the aboveground biomass through complementary effects of light utilization from diverse plant canopy structures and other characteristics (Loreau and Hector, 2001; Tilman et al., 2001; Voitech et al., 2008). Thus, the decrease of plant richness under exclosure could impact the carbon inputs by affecting the aboveground biomass in the community. Besides, several investigators demonstrated that the increased plant richness could affect the carbon cycling in soil by increasing microbial biomass and activity (Steinbeiss et al., 2008; Wardle et al., 1999; Hooper et al., 2000; Stephan et al., 2000). In addition, the decrease of legumes abundance in the fence meadow could decrease soil C sequestration as suggested by Fornara and Tilman (2008). The decreased allocation of recovered ¹³C in shoots as a result from shortage of nutrients might be influenced by the lack of available nitrogen from N-fixed legumes.

5 Conclusions

Our results demonstrated that the vegetation community structure and the ¹³C partitioning patterns were altered in response to livestock exclosure in the Kobresia humilis meadow. Exclosure limited the ¹³C partitioning in soil with decreased carbon turnover in soil. The significant vegetation changes under exclosure may be responsible for the difference observed in C cycling in the short term. However, future experiments over long periods and on large spatial scales are required to better understand the effects of exclosure on the Kobresia humilis meadow. In this study, considering the negative responses of vegetation and photoassimilated carbon cycling in responses to exclosure, we found the evidence that livestock exclosure was detrimental to the Kobresia humilis meadow, which has evolved with a long history of grazing. Given different evolutionary processes, degrees of degradation and grazing histories of different grassland ecosystems, the application of the exclosure practice to the grassland management should be community specific.

Acknowledgements. We acknowledge the support of this study by the Key Program of National Natural Science Foundation of China (41030105), the Strategic Priority Research Program of the Chinese Academy of Sciences (XDA05070000) and the Key Project of Qinghai Province (no. 2011-2-734). We gratefully acknowledge Zhou Huakun for his advice during the study. Many thanks also go to Cao Hui, Wang Jiheng, Ge Shidong, Li Bing and Li Chunli for their help in the field sampling work of the study.

Edited by: Z. Jia

References

- Altesor, A., Oesterheld, M., Leoni, E., Lezama, F., and Rodríguez, C.: Effect of grazing on community structure and productivity of a Uruguayan grassland, Plant Ecol., 179, 83–91, 2005.
- Ayres, E., Heath, J., Possell, M., Black, H. I. J., Kerstiens, G., and Bardgett, R. D.: Tree physiological responses to aboveground herbivory directly modify belowground processes of soil carbon and nitrogen cycling, Ecol. Lett., 7, 469–479, 2004.
- Blagodatskaya, E. V., Blagodatsky, S. A., Anderson, T., and Kuzyakov, Y.: Priming effects in Chernozem induced by glucose and N in relation to microbial growth strategies, Appl. Soil Ecol., 37, 95–105, 2007.
- Bock, C. E., Bock, J. H., Kenney, W. R., and Hawthorne, V. M.: Responses of birds, rodents, and vegetation to livestock exclosures in a semidesert grassland site, J. Range Manage., 37, 239–342, 1984.
- Cheng, J., Wu, G. L., and Zhao, L. P.: Cumulative effects of 20-year exclusion of livestock grazing on above- and belowground biomass of typical steppe communities in arid areas of the Loess Plateau, China, Plant Soil Environ., 57, 40–44, 2011.
- Chinese Soil Taxonomy Research Group in Institute of Soil Science of Chinese Academy of Sciences: Keys to Chinese Soil Taxonomy, University of Science and Technology of China Press, Hefei, 2001.
- Collins, S. L.: Interaction of disturbances in tallgrass prairie a field experiment, Ecology, 68, 1243–1250, 1987.
- Denslow, J. S.: Patterns of plant species diversity during succession under different disturbance regimes, Oecologia, 46, 18–21, 1980.
- Derner, J. D., Boutton, T. W., and Briske, D. D.: Grazing and Ecosystem Carbon Storage in the North American Great Plains, Plant Soil, 280, 77–90, 2006.
- Fornara, D. A. and Tilman, D.: Plant functional composition influences rates of soil carbon and nitrogen accumulation, J. Ecol., 96, 314–322, 2008.
- Grime, J. P.: Plant strategies and vegetation processes, Wiley, Chichester, 1979.
- Grime, J. P.: Benefits of plant diversity to ecosystems: immediate, filter and founder effects, J. Ecol., 86, 902–910, 1998.
- Guo, S. C., Savolainen, P., Su, J. P., Zhang, Q., Qi, D. L., Zhou, J., Zhong, Y., Zhao, X. Q., and Liu, J. Q.: Origin of mitochondrial DNA diversity of domestic yaks, BMC Evol. Biol., 6, 73, 2006.
- Hafner, S., Unteregelsbacher, S., Seeber, E., Lena, B., Xu, X. L., Li, X. G., Guggenberger, G., Miehe, G., and Kuzyakov, Y.: Effect of grazing on carbon stocks and assimilate partitioning in a Tibetan montane pasture revealed by ¹³CO₂ pulse labeling, Global Change Biol., 18, 528–538, 2012.
- Hamblin, A. P., Tennant, D., and Perry, M. W.: The cost of stress: dry matter partitioning changes with seasonal supply of water and nitrogen to dryland wheat, Plant Soil, 122, 47–58, 1990.
- Hamilton, E. W. and Frank, D. A.: Can plants stimulate soil microbes and their own nutrient supply? Evidence from a grazing tolerant grass, Ecology, 82, 2397–2402, 2001.
- He, N. P., Han, X. G., Yu, G. R., and Chen, Q. S.: Divergent changes in plant community composition under 3-decade grazing exclusion in continental steppe, PLOS ONE, 6, e26506, doi:10.1371/journal.Pone.0026506, 2011.
- Hooper, D. U., Bignell, D. E., Brown, V. K., Brussaard, L., Dangerfield, J. M., Wall, D. H., Wardle, D. A., Coleman, D. C., Giller, K. E., Lavelle, P., Van der Putten, W. H., De Ruiter, P. C., Rusek,

- J., Silver, W. L., Tiedje, J. M., and Wolters, V.: Interactions between aboveground and belowground biodiversity in terrestrial ecosystems patterns mechanisms and feedbacks, Bioscience, 50, 1049–1061, 2000.
- Huston, M. A.: Biological diversity, the coexistence of species on changing landscape, Cambridge University Press, New York, 1994.
- Jobbagy, E. G. and Jackson, R. B.: The vertical distribution of soil organic carbon and its relation to climate and vegetation, Ecol. Appl., 10, 423–436, 2000.
- Kastovska, E. and Santruckova, H.: Fate and dynamics of recently fixed C in pasture plant-soil system under field conditions, Plant Soil, 300, 61–69, 2007.
- Klein, J. A., Harte, J., and Zhao, X. Q.: Experimental warming causes large and rapid species loss, dampened by simulated grazing, on the Tibetan Plateau, Ecol. Lett., 7, 1170–1179, 2004.
- Klein, J. A., Harte, J., and Zhao, X. Q.: Experimental warming, not grazing, decreases rangeland quality on the Tibetan Plateau, Ecol. Appl., 17, 541–557, 2007.
- Klein, J. A., Harte, J., and Zhao, X. Q.: Decline in Medicinal and Forage Species with Warming is mediated by Plant Traits on the Tibetan Plateau, Ecosystems, 11, 775–789, 2008.
- Knapp, A. K. and Seastedt, T. R.: Detritus accumulation limits productivity of tallgrass prairie, Bioscience, 36, 662–668, 1986.
- Knapp, A. K., Blair, J. M., Briggs, J. M., Collins, S. L., Hartnett, D. C., Johnson, L. C., and Towne, E. G.: The keystone role of bison in north American tallgrass prairie – Bison increase habitat heterogeneity and alter a broad array of plant, community, and ecosystem processes, Bioscience, 49, 39–50, 1999.
- Kotanen, P. M. and Jefferies, R. L.: Responses of arctic sedges to release from grazing leaf demography of Carex × flavicans, Can. J. Bot., 67, 1408–1413, 1989.
- Kull, O. and Aan, A.: The relative share of graminoid and forb lifeforms in a natural gradient of herb layer productivity, Ecography, 20, 146–154, 1997.
- Kuzyakov, Y. and Domanski, G.: Carbon input by plants into soil, J. Plant Nutr. Soil Sc., 163, 421–431, 2000.
- Kuzyakov, Y., Kretzschmar, A., and Stahr, K.: Contribution of Lolium perenne rhizodeposition to carbon turnover of pasture soil, Plant Soil, 213, 127–136, 1999.
- Li, Y. Q., Zhou, X. H., Brandle, J. R., Zhang, T. H., Chen, Y. P., and Han, J. J.: Temporal progress in improving carbon and nitrogen storage by grazing exclosure practice in a degraded land area of China's Horqin Sandy Grassland, Agr. Ecosyst. Environ., 159, 55–61, 2012.
- Loreau, M. and Hector, A.: Partitioning selection and complementarity in biodiversity experiments, Nature, 412, 72–76, 2001.
- McNaughton, S. J.: Grazing as an optimization process grassungulate relationships in the Serengeti, Am. Nat., 113, 691–703, 1979.
- McNaughton, S. J.: Compensatory plant growth as a response to herbivory, Oikos, 40, 329-336, 1983.
- McNaughton, S. J.: Ecology of a grazing ecosystem the serengeti, Ecol. Monogr., 55, 259–294, 1985.
- Midwood, A. J. and Boutton, T. W.: Soil carbonate decomposition by acid has little effect on ¹³C of organic matter, Soil Biol. Biochem., 30, 1301–1307, 1998.

- Miehe, G., Mlehe, S., Kaiser, K., Liu, J. Q., and Zhao, X. Q.: Status and dynamics of the kobresia pygmaea ecosystem on the tibetan plateau, Ambio, 37, 272–279, 2008.
- Miller, D. J.: Nomads of the Tibetan Plateau rangelands in Western China part two: pastoral production systems, Rangelands, 21, 16–19, 1999.
- Morris, J. T. and Jensen, A.: The carbon balance of grazed and non grazed Spartina anglica saltmarshes at Skallingen, Denmark, J. Ecol., 86, 229–242, 1998.
- Ni, J.: Carbon storage in grasslands of China, J. Arid Environ., 50, 205–218, 2002.
- Ostel, N., Ineson, P., Benham, D., and Sleep, D.: Carbon assimilation and turnover in grassland vegetation using an in situ ¹³CO₂ pulse labelling system, Rapid Commun. Mass Sp., 14, 1345–1350, 2000.
- Qian, Y. W.: The origin of domesticated animal, Biohistory Science Press, Beijing, 1979.
- Reeder, J. D. and Schuman, G. E.: Influence of livestock grazing on C sequestration in semi arid mixed grass and short grass rangelands, Environ. Pollut., 116, 457–463, 2002.
- Schaller, G. B.: Wildlife of the Tibetan steppe, University of Chicago Press, Chicago, 1998.
- Schuman, G. E., Reeder, J. D., Manley, J. T., Hart, R. H., and Manley, W. A.: Impact of grazing management on the carbon and nitrogen balance of a mixed-grass rangeland, Ecol. Appl., 9, 65–71, 1999.
- Semmartin, M. and Oesterheld, M.: Effect of grazing pattern on primary productivity, Oikos, 75, 431–436, 1996.
- Shi, P. L., Zhang, X. Z., Zhong, Z. M., and Ouyang, H.: Diurnal and seasonal variability of soil CO2 efflux in a cropland ecosystem on the Tibetan Plateau, Agr. Forest Meteorol., 137, 220–233, 2006.
- Singh, J. S. and Gupta, S. R.: Plant decomposition and soil respiration in terrestrial ecosystems, Bot. Rev., 43, 499–528, 1977.
- Steinbeiss, S., Bessler, H., Engels, C., Temperton, V. M., Buchmann, N., Roscher, C., Kreutziger, Y., Baade, J., Habekost, M., and Gleixner, G.: Plant diversity positively affects short-term soil carbon storage in experimental grasslands, Global Change Biol., 14, 2937–2949, 2008.
- Stephan, A., Meyer, A. H., and Schmid, B.: Plant diversity affects culturable soil bacteria in experimental grassland communities, J. Ecol., 88, 988–998, 2000.
- Su, Y. Z., Zhao, H. L., and Zhang, T. H.: Influences of grazing and exclosure on carbon sequestration in degraded sandy grassland, Inner Mongolia, north China, New Zeal. J. Agr. Res., 46, 321– 328, 2003.

- Sun, H. L. and Zheng, D.: Formation, Evolution and Development of Qinghai-Xizang (Tibetan) Plateau, Guangdong Science & Technology Press, Guangdong, 1998.
- Tilman, D., Reich, P. B., Knops, J., Wedin, D., Mielke, T., and Lehman, C.: Diversity and productivity in a long-term grassland experiment, Science, 294, 843–845, 2001.
- Uhlirova, E., Simek, M., and Santruckova, H.: Microbial transformation of organic matter in soils of montane grasslands under different management, Appl. Soil Ecol., 28, 225–235, 2005.
- Vojtech, E., Loreau, M., Yachi, S., Spehn, E. M., and Hector, A.: Light partitioning in experimental grass communities, Oikos, 117, 1351–1361, 2008.
- Walk, M.: Community baseline measurements for ITEX studies, in: ITEX Manual, Copenhagen, 39–41, 1996.
- Wang, W. Y., Wang, Q. J., Wang, C. Y., Shi, H. L., Li, Y., and Wang, G.: The effect of land management on carbon and nitrogen status in plants and soils of alpine meadows on the Tibetan plateau, Land Degrad. Dev., 16, 405–415, 2005.
- Wardle, D. A., Bonner, K. I., Barker, G. M., Yeates, G. W., Nicholson, K. S., Bardgett, R. D., Watson, R. N., and Ghani, A.: Plant removals in perennial grassland vegetation dynamics, decomposers, soil biodiversity and ecosystem properties, Ecol. Monogr., 69, 535–568, 1999.
- Waser, N. M. and Price, M. V.: Effects of grazing on diversity of annual plants in the sonoran desert, Oecologia, 50, 407–411, 1981.
- Werth, M. and Kuzyakov, Y.: Root-derived carbon in soil respiration and microbial biomass determined by ¹⁴C and ¹³C, Soil Biol. Biochem., 40, 625–637, 2008.
- Wu, Y. B., Tan, H. C., Deng, Y. C., Wu, J., Xu, X. L., Wang, Y. F., Tang, Y. H., Higashi, T., and Cui, X. Y.: Partitioning pattern of carbon flux in a *Kobresia* grassland on the Qinghai-Tibetan Plateau revealed by field ¹³C pulse-labeling, Global Change Biol., 16, 2322–2333, 2010.
- Yeh, E. T.: Green governmentality and pastoralism in western China, Nomadic Peoples, 9, 9–30, 2005.
- Zhao, X. Q. and Zhou, X. M.: Ecological basis of Alpine meadow ecosystem management in Tibet Haibei Alpine Meadow Ecosystem Research Station, Ambio, 28, 642–647, 1999.
- Zibilske, L. M.: Carbon mineralization, in: Methods of Soil Analysis, Part 2, Microbiological and Biochemical Properties, Soil Science Society of America Book Series, Soil Sci. Soc. Am., Inc., Madison, 5, 835–864, 1994.