Biogeosciences, 13, 313–321, 2016 www.biogeosciences.net/13/313/2016/ doi:10.5194/bg-13-313-2016 © Author(s) 2016. CC Attribution 3.0 License.





# **Carbon storage in seagrass soils: long-term nutrient history exceeds the effects of near-term nutrient enrichment**

A. R. Armitage<sup>1</sup> and J. W. Fourqurean<sup>2</sup>

<sup>1</sup>Department of Marine Biology, Texas A&M University at Galveston, Galveston, Texas, USA <sup>2</sup>Department of Biological Sciences and Southeast Environmental Research Center, Florida International University, Miami, Florida, USA

Correspondence to: A. R. Armitage (armitaga@tamug.edu)

Received: 21 August 2015 – Published in Biogeosciences Discuss.: 2 October 2015 Revised: 8 December 2015 – Accepted: 15 December 2015 – Published: 15 January 2016

Abstract. The carbon sequestration potential in coastal soils is linked to above ground and below ground plant productivity and biomass, which in turn, is directly and indirectly influenced by nutrient input. We evaluated the influence of longterm and near-term nutrient input on aboveground and belowground carbon accumulation in seagrass beds, using a nutrient enrichment (nitrogen and phosphorus) experiment embedded within a naturally occurring, long-term gradient of phosphorus availability within Florida Bay (USA). We measured organic carbon stocks in soils and above- and belowground seagrass biomass after 17 months of experimental nutrient addition. At the nutrient-limited sites, phosphorus addition increased the carbon stock in aboveground seagrass biomass by more than 300 %; belowground seagrass carbon stock increased by 50-100%. Soil carbon content slightly decreased ( $\sim 10\%$ ) in response to phosphorus addition. There was a strong but non-linear relationship between soil carbon and Thalassia testudinum leaf nitrogen: phosphorus (N:P) or belowground seagrass carbon stock. When seagrass leaf N : P exceeded an approximate threshold of 75 : 1, or when belowground seagrass carbon stock was less than  $100 \,\mathrm{g}\,\mathrm{m}^{-2}$ , there was less than 3 % organic carbon in the sediment. Despite the marked difference in soil carbon between phosphorus-limited and phosphorus-replete areas of Florida Bay, all areas of the bay had relatively high soil carbon stocks near or above the global median of 1.8% organic carbon. The relatively high carbon content in the soils indicates that seagrass beds have extremely high carbon storage potential, even in nutrient-limited areas with low biomass or productivity.

# 1 Introduction

Increases in anthropogenic nutrient supply can alter coastal intertidal and subtidal plant communities by increasing aboveground biomass, lowering belowground biomass, or both (Deegan et al., 2012; Darby and Turner, 2008; Herbert and Fourqurean, 2009; Turner et al., 2009). Such changes in plant community structure are closely linked to the carbon storage potential of vegetated coastal ecosystems - a topic of key interest in emerging carbon markets (Russell et al., 2013; Couto et al., 2013; Alongi, 2014). Coastal ecosystems provide valuable "blue carbon" sequestration capacity, and may partially mitigate for or offset future climate change (Fourqurean et al., 2012a; Saintilan et al., 2013). However, plant biomass is a relatively labile carbon storage compartment - higher CO<sub>2</sub> concentrations may increase carbon storage in mangroves (Alongi, 2014) and seagrasses (Russell et al., 2013; Campbell and Fourqurean, 2013), but chronic nutrient enrichment may decrease it (Schmidt et al., 2012; Morris and Bradley, 1999). Therefore, recent attention has turned to the longer-term carbon storage compartment in the soil (Saintilan et al., 2013; Callaway et al., 2012).

Soil carbon is a large component of carbon storage in many coastal habitats (Donato et al., 2011; Chmura et al., 2003; Duarte et al., 2005; Mcleod et al., 2011; Armitage et al., 2011; Fourqurean et al., 2012a). The magnitude of soil carbon storage is linked to the mineral and physical characters of the soil (Rasmussen et al., 2007), with high carbon storage in soils with more clay (Schimel et al., 1994). Microbial communities are equally but inversely influential, with microbial decomposition and respiration generally causing net efflux of carbon from the soils in a process known as microbial priming (Schimel et al., 1994; Carney et al., 2007). The amount of organic carbon in the soil can be positively linked to aboveground and belowground plant productivity (Kirwan and Mudd, 2012). Seagrasses are highly productive, and have a particularly large storage capacity, relative to area (Fourqurean et al., 2012a). However, seagrass productivity is sensitive to nutrient (e.g., nitrogen or phosphorus) input, often decreasing substantially as a result of light limitation during macro- or microalgal blooms (Hauxwell et al., 2001; Schmidt et al., 2012; Burkholder et al., 2007). Therefore, near-term and long-term nutrient input may alter soil carbon storage potential in seagrass beds.

The quantity of carbon stored in coastal habitats is the net balance between inputs and losses. In nutrient-limited environments, nutrient addition increases primary productivity and biomass of plants, thereby increasing the rate of organic matter production, increasing trapping of allochthonous carbon, and preventing erosion of deposited carbon (Hemminga et al., 1991; Madsen et al., 2001; Gacia et al., 2002). Conversely, nutrients can stimulate microbial activity; this microbial priming can mineralize an otherwise recalcitrant pool of soil organic carbon (Carney et al., 2007; Fontaine et al., 2003). The net effect is likely to be context-dependent; the degree of nutrient limitation varies between sites and regions (De Boer, 2007), suggesting that the extent to which nutrients accelerate carbon loss may vary among sites.

Patterns of nutrient input to and availability in coastal systems can be driven by long-term, abiotic site conditions such as soil type or hydrology (Duarte, 1995; Fourqurean and Zieman, 2002; Short, 1987). Frequently, these mechanisms of nutrient supply and limitation are disrupted by near-term anthropogenic inputs (Orem et al., 1999; Tomasko et al., 2005). Carbon sequestration in the soil generally occurs on longer timescales (Callaway et al., 2012; Hansen and Nestlerode, 2014), though stored carbon can be lost quickly if vegetation or soils are disturbed by natural or anthropogenic impacts (DeLaune and White, 2012), particularly at large spatial scales (Macreadie et al., 2014). We evaluated the influence of long-term and near-term nutrient history on aboveground and belowground carbon accumulation in seagrass beds, using a nutrient enrichment experiment embedded within a naturally occurring, long-term gradient of nutrient availability within Florida Bay. In this system, P availability severely limits primary production in much of the eastern Bay (Fourgurean et al., 1992), and N limits some pelagic primary producers in the western Bay (Tomas et al., 1999). Our objectives were to (1) evaluate the effects of near-term nutrient addition on carbon storage in seagrass beds, and (2) determine if there was a relationship between soil carbon and seagrass nutrient limitation, as indicated by leaf nitrogen: phosphorus (N:P) ratios. In the P-limited Florida Bay ecosystem, low N: P ratios indicate higher availability of the limiting nutrient, P, and less severe long-term phosphorus limitation.

### 2 Methods

Our experimental design evaluated the near-term effects of nitrogen (N) and phosphorus (P) enrichment on above- and belowground carbon storage across a P-availability gradient. We used a three-way ANOVA design, where the factors were P addition, N addition, and site (Armitage et al., 2011). In September 2002 we established six study sites (all depths < 2 m) within Everglades National Park in Florida Bay (Fig. 1). Most sites were dominated by *Thalassia testudinum*; Halodule wrightii and Syringodium filiforme were found at some sites, particularly the westernmost site, Sprigger Bank (Fig. 1). The three eastern sites (Duck, South Nest, Bob Allen) occurred in an area of severe P limitation (Armitage et al., 2005; Fourgurean and Zieman, 2002). Two middle sites (Rabbit Key, Nine Mile Bank) occurred in a region of low to intermediate P limitation (Fourgurean and Zieman, 2002), and the westernmost site (Sprigger Bank) was located in a region that had a balanced N and P supply (Armitage et al., 2005). At each site we established a grid of 240.25-m<sup>2</sup> study plots spaced 1 meter apart. We randomly assigned treatments (control, nitrogen only [N], phosphorus only [P], both nitrogen and phosphorus [NP]) to six plots per site; fertilizer was added bimonthly from September 2002 through April 2006; loading rates and application protocols are described in Armitage et al. (2011).

In February 2004, soil cores (1 cm diameter, 5 cm deep) were collected from each plot, dried at  $60 \,^{\circ}$ C, and homogenized for carbon analyses. A separate set of cores (volume 5 mL each) was collected and weighed wet and dry in order to calculate bulk density as grams of dry soil per liter.

In April 2006, we used a circular core (15 cm diameter, 15 cm deep) to subsample seagrass biomass in each plot. Seagrasses were separated by species, and tissue was divided into aboveground (photosynthetic) and belowground tissue (rhizomes + roots + other non-photosynthetic tissue). Epiphytes were removed by gently scraping seagrass leaves with a razor blade. Cleaned seagrass tissues were dried at 60 °C and weighed to determine biomass. Biomass results were reported by Armitage et al. (2011), and were used here to calculate seagrass carbon stores in g C m<sup>-2</sup>.

We measured the organic carbon (C) content of the soils and C, N, and P content of above- and belowground seagrass tissue. Carbon and N contents were determined using a CHN analyzer (Fisons NA1500), which reports nutrients as a percent of dry weight. We used seagrass biomass (g m<sup>-2</sup>) and C content to calculate aboveground and belowground seagrass carbon stocks in g C m<sup>-2</sup>. Stocks for each species were summed to calculate total seagrass carbon stocks in each plot. We applied the method described in Fourqurean et al. (2012b) to assess the organic carbon (OC) content of our carbonate soils. Briefly, total C content of the dry soil and of the residue remaining after ignition at 500 °C for 4 hours was measured using a CHN elemental analyzer; % OC was calculated as % TC<sub>dry</sub> – (% C<sub>ash</sub> × (dry weight of soil/dry

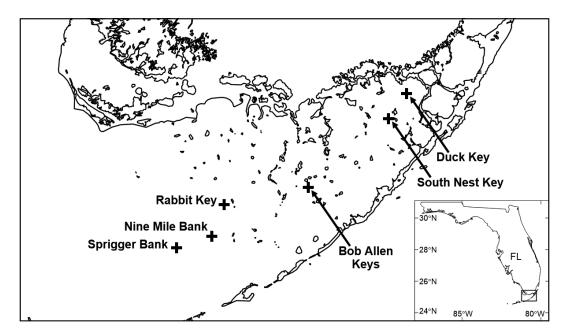


Figure 1. Map of Florida Bay and the study sites.

weight of residue)). This technique has been found to work well in the carbonate soils of Florida Bay (Fourqurean et al., 2012b). Soil organic carbon content was calculated from the % OC and the bulk density, and was reported as g C m<sup>-2</sup> in the top 15 cm of the soil. P contents were determined by a dry-oxidation, acid hydrolysis extraction followed by a colorimetric analysis of phosphate concentration of the extract (Fourqurean et al., 1992). Molar N : P ratios were calculated for aboveground tissue of the most common seagrass species, *Thalassia testudinum*.

The effect of near-term nutrient enrichment on carbon stores in aboveground seagrass tissue, belowground seagrass tissue, and soils were analyzed with three-way fixed factor ANOVA (P addition, N addition, and site) following verification of homoscedasticity with Levene's test. Data were square root transformed if necessary to conform to the assumptions of ANOVA.

To assess the influence of long-term nutrient history (as estimated by leaf N : P in control plots) on soil carbon content, we used curve fit regression analyses to identify the best fit relationships. Soil organic carbon content (% or g m<sup>-2</sup>) from control plots were the dependent variables in separate analyses, and *Thalassia* leaf N : P was the predictor variable. We focused on *Thalassia* tissue because it was the most common species and occurred in most study plots. *Thalassia* was absent from the westernmost site, Sprigger Bank, so that site was excluded from this analysis. In order to determine if soil carbon stock was linked to seagrass productivity, we repeated this analysis with aboveground and belowground seagrass carbon stores as the predictor variables. In the curve fit analyses, we fitted regression models of increasing complexity to each set of dependent and predictor variables, and accepted

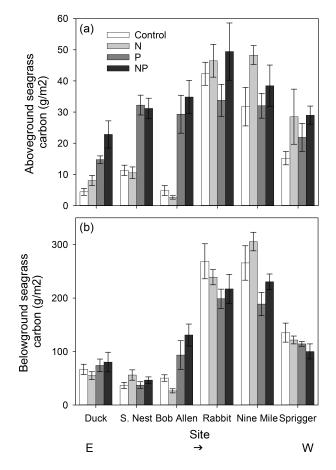
**Table 1.** Results of 3-way ANOVA of site, nitrogen (N), and phosphorus (P) addition on the carbon stock in aboveground seagrass tissue.

	$\mathrm{d}f$	MS	F	Р
Site	5	34.8	35.1	< 0.001
Ν	1	9.6	9.7	0.002
Р	1	46.5	47.0	< 0.001
Site $\times$ N	5	1.1	1.1	0.358
Site $\times$ P	5	13.6	13.7	< 0.001
$N \times P$	1	< 0.1	< 0.1	0.836
Site $\times$ N $\times$ P	5	0.8	0.78	0.564
Error	99	1.0		

the model where the predictive power ( $R^2$  value) was higher than simpler models, but where that predictive power did not increase at the next step in model complexity.

#### **3** Results

The total carbon stock in aboveground seagrass tissue, which is a function of seagrass biomass, was 3 to  $10 \times$  higher in Paddition treatments, but only at the three most P-limited sites in eastern Florida Bay (Site × P p < 0.001; Table 1; Fig. 2a). The aboveground carbon store was 10-30 % larger in many of the N addition plots (Fig. 2a). Although there was no significant site × N interaction (Table 1), the positive effects of N addition on the size of the aboveground carbon store appeared to be strongest at the three western sites that were not as severely P-limited (Fig. 2a).



**Figure 2.** (a) Aboveground and (b) belowground seagrass carbon stocks at six sites in response to nitrogen (N) and phosphorus (P) addition. Sites are displayed along a naturally occurring P-availability gradient from low P availability in the east to high P availability in the west.

As with aboveground seagrass tissue carbon, belowground seagrass tissue carbon, a function of belowground biomass, also varied with site and P addition (Site  $\times$  P p < 0.001; Table 2), but the site-specific responses were variable. Phosphorus addition increased belowground seagrass carbon by 50–100%, but only at one of the severely P-limited sites (Bob Allen Keys; Fig. 2b). The belowground seagrass carbon store was up to 30% smaller in P-addition plots at two sites with more moderate P limitation, Rabbit Key Basin and Nine Mile Bank (Fig. 2b). There was no effect of N addition on belowground seagrass tissue carbon.

Soil organic carbon content, expressed in g m<sup>-2</sup>, varied with site, N-, and P-addition treatments (Table 3), but there were no consistent treatment responses across sites. Differences among sites were not linked to long-term nutrient history; the eastern-most and western-most sites had similar soil organic carbon content. The effects of N and P addition on soil organic carbon were generally small and variable, yielding a significant three-way interaction term (Table 3; Fig. 3a). However, when expressed as a percent of dry weight, soil

**Table 2.** Results of 3-way ANOVA of site, nitrogen (N), and phosphorus (P) addition on the carbon stock in belowground seagrass tissue.

	$\mathrm{d}f$	MS	F	Р
Site	5	332.6	104.1	< 0.001
Ν	1	1.8	0.6	0.449
Р	1	< 0.1	< 0.1	0.903
Site $\times$ N	5	3.3	1.0	0.395
Site $\times$ P	5	26.8	8.4	< 0.001
$N \times P$	1	6.7	2.1	0.150
Site $\times$ N $\times$ P	5	3.4	1.1	0.387
Error	101	3.2		

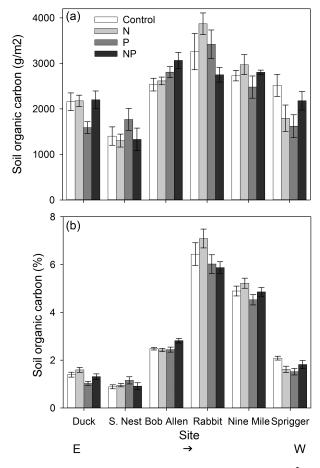
**Table 3.** Results of 3-way ANOVA of site, nitrogen (N), and phosphorus (P) addition on total soil organic carbon content  $(g m^{-2})$ .

	$\mathrm{d}f$	MS	F	Р
Site	5	$1.1 \times 10^7$	43.7	< 0.001
Ν	1	$1.3  imes 10^5$	0.5	0.467
Р	1	$3.7 \times 10^5$	1.5	0.219
Site $\times$ N	5	$3.0 \times 10^5$	1.2	0.292
Site $\times$ P	5	$6.0 \times 10^5$	2.5	0.037
$N \times P$	1	$5.6 \times 10^4$	0.2	0.632
Site $\times$ N $\times$ P	5	$8.9 \times 10^5$	3.7	0.004
Error	108	$2.4  imes 10^5$		

organic carbon content was about 10% lower in P addition plots at some sites (Site  $\times$  P p = 0.011; Table 4), especially the two sites with more moderate P limitation, Rabbit Key Basin and Nine Mile Bank (Fig. 3b). A similar response occurred at the easternmost site, Duck Key (Fig. 3b).

Curve fit analysis with *Thalassia* leaf N : P ratio as the predictor variable identified logarithmic regression as the best fit for both measures of soil organic carbon content. Soil carbon content (in g m<sup>-2</sup>) was significantly predicted by *Thalassia* leaf N : P (p = 0.009,  $R^2 = 0.243$ ; Fig. 4a). Soil percent carbon content was also significantly predicted by *Thalassia* leaf N : P (p < 0.001,  $R^2 = 0.593$ ). Soil percent carbon was markedly lower in the three eastern, phosphorus-limited sites than in the western sites (Fig. 4b). There appeared to be a threshold in the seagrass leaf N : P and soil carbon relationships: when seagrass leaf N : P exceeded 75 : 1, there was less than 3 % organic carbon in the sediment (Fig. 4b).

Curve fit analysis with *Thalassia* above- and belowground carbon stocks as the predictor variables identified close relationships with both measures of soil organic carbon content. Soil carbon content (in g m<sup>-2</sup>) was significantly predicted by *Thalassia* aboveground carbon stock (linear, p = 0.008,  $R^2 = 0.242$ ; Fig. 5a). Soil percent carbon content was also significantly predicted by *Thalassia* aboveground carbon stock (linear, p < 0.001,  $R^2 = 0.716$ ; Fig. 5b). Soil carbon content (in g m<sup>-2</sup>) was significantly predicted by *Thalassia* 

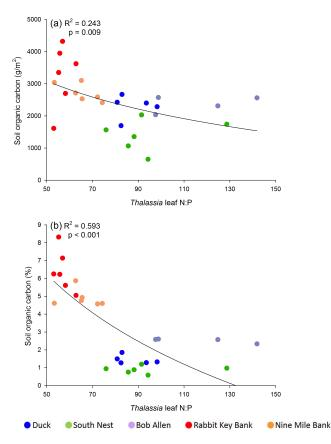


**Figure 3.** Soil organic carbon stocks, reported in (a)  $gm^{-2}$  and (b) percent at six sites in response to nitrogen (N) and phosphorus (P) addition. Sites are displayed along a naturally occurring P-availability gradient from low P availability in the east to high P availability in the west.

**Table 4.** Results of 3-way ANOVA of site, nitrogen (N), and phosphorus (P) addition on percent organic carbon in the soil.

	$\mathrm{d}f$	MS	F	Р
Site	5	108.4	4389.3	< 0.001
Ν	1	0.6	2.3	0.135
Р	1	1.7	6.7	0.011
Site $\times$ N	5	0.2	0.7	0.660
Site $\times$ P	5	0.8	3.1	0.011
$N \times P$	1	< 0.1	< 0.1	0.872
Site $\times$ N $\times$ P	5	0.4	1.5	0.208
Error	108	0.2		

belowground carbon stock (linear, p < 0.001,  $R^2 = 0.419$ ; Fig. 6a). Soil percent carbon content was also significantly predicted by *Thalassia* belowground carbon stock (logarithmic, p < 0.001,  $R^2 = 0.791$ ; Fig. 6b). There was an apparent threshold in the seagrass belowground carbon and soil carbon relationships: when seagrass belowground carbon stock was

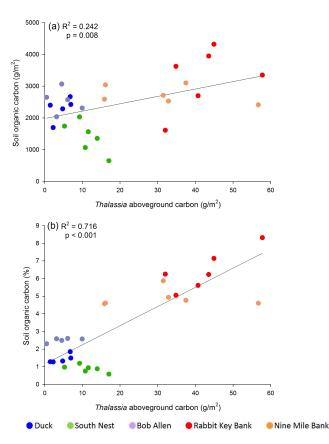


**Figure 4.** Logarithmic relationship between *Thalassia testudinum* leaf N : P ratio and soil carbon stock in control plots, reported in (a) g m<sup>-2</sup> and (b) percent. Sites are listed in the legend in order from east (most P limited) to west (least P limited).

less than  $100 \,\mathrm{g}\,\mathrm{m}^{-2}$ , there was less than 3 % organic carbon in the sediment (Fig. 6b).

## 4 Discussion

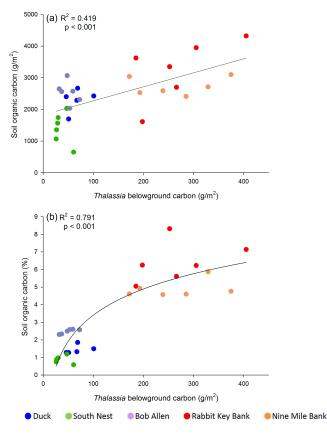
Soil carbon in Florida Bay seagrass beds was closely related to belowground seagrass carbon stock and to landscape-scale nutrient limitation patterns. Both of these relationships functioned on large temporal and spatial scales, and near-term nutrient enrichment had a relatively small effect on soil carbon. Thalassia leaf N: P is an accurate indicator of long-term nutrient history (Fourqurean et al., 1992), and it was closely related to soil % carbon, and, to a lesser degree, absolute soil carbon stock. Patterns of nutrient limitation at this spatial scale are linked to landscape-scale biomass and the rate of organic matter production (Herbert and Fourgurean, 2009; Armitage et al., 2005). In more productive seagrass beds, higher biomass increases trapping of allochthonous carbon, and prevents the erosion of deposited carbon (Hemminga et al., 1991; Madsen et al., 2001; Gacia et al., 2002), further augmenting soil carbon storage. Further, since a substantial fraction of seagrass primary production is released from roots



**Figure 5.** Linear relationship between *Thalassia testudinum* aboveground carbon stock and soil carbon stock in control plots, reported in (**a**) g m<sup>-2</sup> and (**b**) percent. Sites are listed in the legend in order from east (most P limited) to west (least P limited).

and rhizomes as dissolved organic carbon (DOC) (Kaldy et al., 2006), the supply of labile DOC to the sediments will be higher in dense seagrass meadows with greater belowground biomass, relative to sparser seagrass beds. This DOC supply could augment the % OC in soils underlying dense seagrass meadows, or could act as a primer for the decomposition of refractory organic compounds.

Soil characteristics such as grain size and mineral composition are important influences on carbon storage and limiting nutrient bioavailability, often shaping the long-term nutrient history of a site (McGlathery et al., 1994; Schimel et al., 1994; Rasmussen et al., 2007). There is generally greater net adsorption of organic matter onto finer grained soils with higher surface areas (Mayer, 1994). The low shear stress within seagrass beds is likely to augment the settlement and retention of these small particles. In seagrass beds with higher biomass, the depositional environment will facilitate the trapping of fine sediment, creating a feedback that further increases the C content of the soils. In fact, the physical effect of increased biomass on C deposition may be similar in magnitude to the increased C supply in higher productivity beds. In addition, phosphorus readily binds to carbonate sediments



**Figure 6.** Relationship between *Thalassia testudinum* belowground carbon stock and soil carbon stock in control plots, reported in (a) g m<sup>-2</sup> (linear) and (b) percent (logarithmic). Sites are listed in the legend in order from east (most P limited) to west (least P limited).

such as those in Florida Bay (Short et al., 1985; McGlathery et al., 1994), and P is efficiently retained in the sediments for decades following near-term P enrichment experiments (Herbert and Fourqurean, 2008). Therefore, the effects of near-term enrichment may persist long after a fertilization event (Fourqurean et al., 1995). The carbonate sediments in our study system likely played an important role in controlling seagrass productivity and subsequent belowground input to the soil carbon stock.

Soil carbon content is often closely linked to microbial priming activity, where higher microbial respiration and decomposition rates will accelerate carbon efflux from the soil (Waldrop et al., 2004; Kirwan and Blum, 2011; Cleveland and Townsend, 2006). In many ecosystems, priming is augmented in response to near-term nutrient enrichment, leading to a net loss of soil carbon (Schimel et al., 1994; Carney et al., 2007; Sayer et al., 2011). In our study, fertilization had relatively small effects on soil carbon stores. There was a small ( $\sim 10\%$ ) decrease in absolute soil carbon content in response to phosphorus addition, but only at three of the sites – one in the eastern Bay, and two in the nutrient-

replete western Bay. Priming effects on soil carbon are complex, and are not simply based on nutrient availability – competition among microorganisms also plays an important role (Fontaine et al., 2003). Alternatively, there may have been an offset between carbon gains from higher belowground productivity (Armitage et al., 2011) and carbon losses due to microbial priming, resulting in little to no net change in carbon storage.

There was a relatively small response of soil carbon to our near-term, small-scale nutrient enrichment treatments. Although there was an increase in above- and belowground biomass following phosphorus enrichment at the eastern bay sites (Armitage et al., 2011), the biomass accumulation was not sufficient to affect soil carbon at the timescale of our experiments. In the western bay, there was greater ambient phosphorus availability, and therefore more benthic productivity at large spatial scales (Armitage et al., 2011). In the eastern bay, only small plots received fertilizer and therefore had high biomass; surrounding areas had very low biomass. The deposition and retention of organic matter into seagrass beds is influenced by surrounding production (Gacia et al., 2002), suggesting that the effective retention of autochthonous or allochthonous organic carbon requires larger areas of high biomass. In restored seagrass beds, it may take more than 10 years for soil carbon accumulation rates to reach levels comparable to established seagrass beds (Greiner et al., 2013). Our eastern, phosphorus-limited sites had little biomass at the start of the study (Armitage et al., 2005), comparable to a newly initiated restoration project. Therefore, it is likely that enrichment would have to continue for many years before responses in soil carbon stores could be detected. Although added phosphorus can be retained for decades in this system (Herbert and Fourqurean, 2008), the spatial scale of our enrichment treatments was small, relative to the landscape, and had low potential to trap allochthonous organic carbon (Armitage et al., 2011). Therefore, soil carbon sequestration and plant biomass responses to nutrient enrichment appear to act on very different spatial and temporal scales.

An important predictor of soil organic carbon content in our study was seagrass biomass, particularly belowground biomass. The link between plant productivity and soil carbon storage is well known in terrestrial and marine ecosystems (e.g., De Deyn et al., 2008; Mcleod et al., 2011; Kirwan and Mudd, 2012). Soil carbon storage potential can be particularly high in seagrass beds, relative to biomass and area (Fourqurean et al., 2012a). However, soil carbon content is not consistently related to seagrass biomass (Campbell et al., 2015), suggesting that seagrass productivity is not the sole predictor of soil carbon stores. In regions where soil carbon storage is not directly related to seagrass productivity, carbon capture is augmented by the entrapment of a substantial amount of particulate carbon (Mcleod et al., 2011) and slow decomposition rates in the soil (Duarte et al., 2013).

Plant productivity is linked to long-term nutrient history (e.g., Day et al., 2006; Herbert and Fourqurean, 2009). Accordingly, we expected that plant productivity, and corresponding carbon storage, would be higher in our study sites with less severe phosphorus limitation. This prediction was borne out to some degree - the western sites had lower Thalassia leaf N: P ratios and higher soil carbon, but there was a nonlinear relationship between seagrass leaf N: P and soil carbon. When seagrass leaf N: P exceeded an approximate threshold of 75:1, suggesting severe phosphorus limitation (Armitage et al., 2005), there was less than 3 % organic carbon in the sediment. Despite the marked difference in soil carbon between phosphorus-limited and phosphorus-replete areas of Florida Bay, all areas of the Bay had relatively high soil carbon stocks. The severely phosphorus-limited eastern Bay had soil carbon content near the global median of 1.8 % soil organic carbon content (Fourqurean et al., 2012a). Soil carbon content in the nutrient-replete western Bay exceeded that of productive seagrass beds in many other coastal regions (Campbell et al., 2015; Duarte et al., 2005; Kennedy et al., 2010; Lavery et al., 2013). The relatively high carbon content in the soils indicates that seagrass beds have extremely high carbon storage potential, even in nutrientlimited areas with low productivity.

# 5 Conclusions

Near-term fertilization had a relatively minor impact on soil C stores despite large increases in living biomass. Longterm nutrient history, which controls productivity in this landscape, was linked to both biomass and soil C stocks. Higher biomass should result in more efficient trapping of fine particles and organic matter in the sediments, suggesting that there could be a physical effect of increased biomass that rivals the influence of increased productivity. Therefore, long-term changes in nutrient supply to oligotrophic coastal ecosystems could increase C storage, provided that enrichment does not cause plankton or algal blooms that lead to the loss of seagrasses.

## Data availability

All data used in this study are included in this manuscript and associated in the Supplement.

The Supplement related to this article is available online at doi:10.5194/bg-13-313-2016-supplement.

Author contributions. A. R. Armitage and J. W. Fourqurean designed the experiments and A. R. Armitage carried them out and analyzed the data. A. R. Armitage prepared the manuscript with contributions from J. W. Fourqurean. Acknowledgements. This research was funded by a grant from the Everglades National Park (ENP) under cooperative agreement 1443CA528001022 and in collaboration with the Florida Coastal Everglades Long-Term Ecological Research Program under National Science Foundation Grant Nos. DEB-9910514 and DBI-0620409. Doug Morrison and Bill Perry facilitated permit issuance and use of ENP facilities. We are grateful to the many people who devoted field and laboratory time to this project. Pursell Technologies Inc. and IMC Global generously donated the nitrogen and phosphorus fertilizers, respectively, for this study. The open access publishing fees for this article have been covered by the Texas A&M University Online Access to Knowledge (OAK) Fund, supported by the University Libraries and the Office of the Vice President for Research. This is contribution number 749 from the Southeast Environmental Research Center at FIU.

Edited by: E. Marañón

### References

- Alongi, D. M.: Carbon cycling and storage in mangrove forests, Ann. Rev. Mar. Sci., 6, 195–219, 2014.
- Armitage, A. R., Frankovich, T. A., Heck Jr., K. L., and Fourqurean, J. W.: Experimental nutrient enrichment causes complex changes in seagrass, microalgae, and macroalgae community structure in Florida Bay, Estuaries, 28, 422–434, 2005.
- Armitage, A. R., Frankovich, T. A., and Fourqurean, J. W.: Longterm effects of adding nutrients to an oligotrophic coastal environment, Ecosystems, 14, 430–444, 2011.
- Burkholder, J. M., Tomasko, D. A., and Touchette, B. W.: Seagrasses and eutrophication, J. Exp. Mar. Biol. Ecol., 350, 46–72, 2007.
- Callaway, J. C., Borgnis, E. L., Turner, R. E., and Milan, C. S.: Carbon sequestration and sediment accretion in San Francisco Bay tidal wetlands, Est. Coasts, 35, 1163–1181, 2012.
- Campbell, J. E. and Fourqurean, J. W.: Effects of in situ CO<sub>2</sub> enrichment on the structural and chemical characteristics of the seagrass *Thalassia testudinum*, Mar. Biol., 160, 1465–1475, 2013.
- Campbell, J. E., Lacey, E. A., Decker, R. A., Crooks, S., and Fourqurean J. W.: Carbon storage in seagrass beds of Abu Dhabi, United Arab Emirates, Est. Coasts, 38, 242–251, 2015.
- Carney, K. M., Hungate, B. A., Drake, B. G., and Megonigal, J. P.: Altered soil microbial community at elevated CO<sub>2</sub> leads to loss of soil carbon, Proc. Natl. Acad. Sci. USA., 104, 4990–4995, 2007.
- Chmura, G. L., Anisfeld, S. C., Cahoon, D. R., and Lynch, J. C.: Global carbon sequestration in tidal, saline wetland soils, Global Biogeochem. Cy., 17, 1111, doi:10.1029/2002GB001917, 2003.
- Cleveland, C. C. and Townsend, A. R.: Nutrient additions to a tropical rain forest drive substantial soil carbon dioxide losses to the atmosphere, Proc. Natl. Acad. Sci. USA, 103, 10316–10321, 2006.
- Couto, T., Duarte, B., Caçador, I., Baeta, A., and Marques, J. C.: Salt marsh plants carbon storage in a temperate Atlantic estuary illustrated by a stable isotopic analysis based approach, Ecol. Indic., 32, 305–311, 2013.

- Darby, F. A. and Turner, R. E.: Below- and aboveground biomass of *Spartina alterniflora*: Response to nutrient addition in a Louisiana salt marsh, Est. Coasts, 31, 326–334, 2008.
- Day, J. W., Westphal, A., Pratt, R., Hyfield, E., Rybczyk, J., Kemp, G. P., Day, J. N., and Marx, B.: Effects of long-term municipal effluent discharge on the nutrient dynamics, productivity, and benthic community structure of a tidal freshwater forested wetland in Louisiana, Ecol. Eng., 27, 242–257, 2006.
- De Boer, W. F.: Seagrass-sediment interactions, positive feedbacks and critical thresholds for occurrence: a review, Hydrobiologia, 591, 5–24, 2007.
- De Deyn, G. B., Cornelissen, J. H. C., and Bardgett, R. D.: Plant functional traits and soil carbon sequestration in contrasting biomes, Ecol. Lett., 11, 516–531, 2008.
- Deegan, L. A., Johnson, D. S., Warren, R. S., Peterson, B. J., Fleeger, J. W., Fagherazzi, S., and Wollheim, W. M.: Coastal eutrophication as a driver of salt marsh loss, Nature, 490, 388–392, 2012.
- DeLaune, R. D. and White, J. R.: Will coastal wetlands continue to sequester carbon in response to an increase in global sea level? A case study of the rapidly subsiding Mississippi river deltaic plain, Clim. Change, 110, 297–314, 2012.
- Donato, D. C., Kauffman, J. B., Murdiyarso, D., Kurnianto, S., Stidham, M., and Kanninen, M.: Mangroves among the most carbonrich forests in the tropics, Nat. Geosci., 4, 293–297, 2011.
- Duarte, C. M.: Submerged aquatic vegetation in relation to different nutrient regimes, Ophelia, 41, 87–112, 1995.
- Duarte, C. M., Middelburg, J. J., and Caraco, N.: Major role of marine vegetation on the oceanic carbon cycle, Biogeosciences, 2, 1–8, doi:10.5194/bg-2-1-2005, 2005.
- Duarte, C. M., Kennedy, H., Marba, N., and Hendriks, I.: Assessing the capacity of seagrass meadows for carbon burial: current limitations and future strategies, Oc. Coast. Manage., 83, 32–38, 2013.
- Fontaine, S., Mariotti, A., and Abbadie, L.: The priming effect of organic matter: a question of microbial competition?, Soil Biol. Biochem., 35, 837–843, 2003.
- Fourqurean, J. W. and Zieman, J. C.: Nutrient content of the seagrass Thalassia testudinum reveals regional patterns of relative availability of nitrogen and phosphorus in the Florida Keys USA, Biogeochemistry, 61, 229–245, 2002.
- Fourqurean, J. W., Zieman, J. C., and Powell, G. V. N.: Phosphorus limitation of primary production in Florida Bay: evidence from C:N:P ratios of the dominant seagrass *Thalassia testudinum*, Limnol. Oceanog., 37, 162–171, 1992.
- Fourqurean, J. W., Powell, G. V. N., Kenworthy, W. J., and Zieman, J. C.: The effects of long-term manipulation of nutrient supply on competition between the seagrasses *Thalassia testudinum* and *Halodule wrightii* in Florida Bay, Oikos, 72, 349–358, 1995.
- Fourqurean, J. W., Duarte, C. M., Kennedy, H., Marba, N., Holmer, M., Mateo, M. A., Apostolaki, E. T., Kendrick, G. A., Krause-Jensen, D., McGlathery, K. J., and Serrano, O.: Seagrass ecosystems as a globally significant carbon stock, Nat. Geosci., 5, 505– 509, 2012a.
- Fourqurean, J. W., Kendrick, G. A., Collins, L. S., Chambers, R. M., and Vanderklift, M. A.: Carbon, nitrogen and phosphorus storage in subtropical seagrass meadows: examples from Florida Bay and Shark Bay, Mar. Freshwater Res., 63, 967–983, 2012b.

#### A. R. Armitage and J. W. Fourqurean: Carbon storage in seagrass soils

- Gacia, E., Duarte, C. M., and Middelburg, J. J.: Carbon and nutrient deposition in a Mediterranean seagrass (*Posidonia oceanica*) meadow, Limnol. Oceanog., 47, 23–32, 2002.
- Greiner, J. T., McGlathery, K. J., Gunnell, J., and Mc-Kee, B. A.: Seagrass restoration enhances "blue carbon" sequestration in coastal waters, PLOS ONE, 8, e72469, doi:10.1371/journal.pone.0072469, 2013.
- Hansen, V. D. and Nestlerode, J. A.: Carbon sequestration in wetland soils of the northern Gulf of Mexico coastal region, Wetl. Ecol. Manag., 22, 289–303, 2014.
- Hauxwell, J., Cebrian, J., Furlong, C., and Valiela, I.: Macroalgal canopies contribute to eelgrass (*Zostera marina*) decline in temperate estuarine ecosystems, Ecology, 82, 1007–1022, 2001.
- Hemminga, M. A., Harrison, P. G., and Van Lent, F.: The balance of nutrient losses and gains in seagrass meadows, Mar. Ecol. Prog. Ser., 71, 85–96, 1991.
- Herbert, D. A. and Fourqurean, J. W.: Ecosystem structure and function still altered two decades after short-term fertilization of a seagrass meadow, Ecosystems, 11, 688–700, 2008.
- Herbert, D. A. and Fourqurean, J. W.: Phosphorus availability and salinity control productivity and demography of the seagrass *Thalassia testudinum* in Florida Bay, Est. Coasts, 32, 188–201, 2009.
- Kaldy, J. E., Eldridge, P. M., Cifuentes, L. A., and Jones, W. B.: Utilization of DOC from seagrass rhizomes by sediment bacteria: <sup>13</sup>C-tracer experiments and modeling, Mar. Ecol. Prog. Ser., 317, 41–55, 2006.
- Kennedy, H., Beggins, J., Duarte, C. M., Fourqurean, J. W., Holmer, M., Marbà, N., and Middelburg, J. J.: Seagrass sediments as a global carbon sink: isotopic constraints, Global Biogeochem. Cy., 24, GB4026, doi:10.1029/2010GB003848, 2010.
- Kirwan, M. L. and Blum, L. K.: Enhanced decomposition offsets enhanced productivity and soil carbon accumulation in coastal wetlands responding to climate change, Biogeosciences, 8, 987– 993, doi:10.5194/bg-8-987-2011, 2011.
- Kirwan, M. L. and Mudd, S. M.: Response of salt-marsh carbon accumulation to climate change, Nature, 489, 500–553, 2012.
- Lavery, P. S., Mateo, M.-Á., Serrano, O., and Rozaimi, M.: Variability in the carbon storage of seagrass habitats and its implications for global estimates of blue carbon ecosystem service, PLOS ONE, 8, e73748, doi:10.1371/journal.pone.0073748, 2013.
- Macreadie, P. I., York, P. H., Sherman, C. D. H., Keough, M. J., Ross, D. J., Ricart, A. M., and Smith, T. M.: No detectable impact of small-scale disturbances on "blue carbon" within seagrass beds, Mar. Biol., 161, 2939–2944, 2014.
- Madsen, J. D., Chambers, P. A., James, W. F., Koch, E. W., and Westlake, D. F.: The interaction between water movement, sediment dynamics and submersed macrophytes, Hydrobiologia, 444, 71–84, 2001.
- Mayer, L. M.: Surface area control of organic carbon accumulation in continental shelf sediments, Geochim. Cosmochim. Ac., 58, 1271–1284, 1994.
- McGlathery, K. J., Marino, R., and Howarth, R. W.: Variable rates of phosphate uptake by shallow marine carbonate sediments: mechanisms and ecological significance, Biogeochemistry, 25, 127– 146, 1994.
- Mcleod, E., Chmura, G. L., Bouillon, S., Salm, R., Björk, M., Duarte, C. M., Lovelock, C. E., Schlesinger, W. H., and Silliman, B. R.: A blueprint for blue carbon: toward an improved under-

standing of the role of vegetated coastal habitats in sequestering CO<sub>2</sub>, Front. Ecol. Environ., 9, 552–560, 2011.

- Morris, J. T., and Bradley, P. M.: Effects of nutrient loading on the carbon balance of coastal wetland sediments, Limnol. Oceanog., 44, 699-702, 1999.
- Orem, W. H., Holmes, C. W., Kendall, C., Lerch, H. E., Bates, A. L., Silva, S. R., Boylan, A., Corum, M., Marot, M., and Hedgman, C.: Geochemistry of Florida Bay sediments: nutrient history at five sites in eastern and central Florida Bay, J. Coast. Res., 15, 1055–1071, 1999.
- Rasmussen, C., Southard, R. J., and Horwath, W. R.: Soil mineralogy affects conifer forest soil carbon source utilization and microbial priming, Soil Sci. Soc. Am. J., 71, 1141–1150, 2007.
- Russell, B. D., Connell, S. D., Uthicke, S., Muehllehner, N., Fabricius, K. E., and Hall-Spencer, J. M.: Future seagrass beds: Can increased productivity lead to increased carbon storage?, Mar. Poll. Bull., 73, 463–469, 2013.
- Saintilan, N., Rogers, K., Mazumder, D., and Woodroffe, C.: Allochthonous and autochthonous contributions to carbon accumulation and carbon store in southeastern Australian coastal wetlands, Estuar. Coast. Shelf. Sci., 128, 84–92, 2013.
- Sayer, E. J., Heard, M. S., Grant, H. K., Marthews, T. R., and Tanner, E. V. J.: Soil carbon release enhanced by increased tropical forest litterfall, Nat. Clim. Chang., 1, 304–307, 2011.
- Schimel, D. S., Braswell, B. H., Holland, E. A., McKeown, R., Ojima, D. S., Painter, T. H., Parton, W. J., and Townsend, A. R.: Climatic, edaphic, and biotic controls over storage and turnover of carbon in soils, Global Biogeochem. Cy., 8, 279–293, 1994.
- Schmidt, A. L., Wysmyk, J. K. C., Craig, S. E., and Lotze, H. K.: Regional-scale effects of eutrophication on ecosystem structure and services of seagrass beds, Limnol. Oceanog., 57, 1389–1402, 2012.
- Short, F. T., Davis, M. W., Gibson, R. A., and Zimmermann, C. F.: Evidence for phosphorus limitation in carbonate sediments of the seagrass *Syringodium filiforme*, Estuar. Coast. Shelf. Sci., 20, 419–430, 1985.
- Short, F. T.: Effects of sediment nutrients on seagrasses: literature review and mesocosm experiment, Aquat. Bot., 27, 41–57, 1987.
- Tomas, C. R., Bendis, B., and Johns, K.: Role of nutrients in regulating plankton blooms in Florida Bay, in: The Gulf of Mexico Large Marine Ecosystem, edited by: Kumpf, H., Steidinger, K., and Sherman, K., Blackwell Science, Malden, Massachussetts, 323–337, 1999.
- Tomasko, D. A., Corbett, C. A., Greening, H. S., and Raulerson, G. E.: Spatial and temporal variation in seagrass coverage in Southwest Florida: assessing the relative effects of anthropogenic nutrient load reductions and rainfall in four contiguous estuaries, Mar. Poll. Bull., 50, 797–805, 2005.
- Turner, R. E., Howes, B. L., Teal, J. M., Milan, C. S., Swenson, E. M., and Goehringer-Toner, D. D.: Salt marshes and eutrophication: an unsustainable outcome, Limnol. Oceanog., 54, 1634– 1642, 2009.
- Waldrop, M. P., Zak, D. R., Sinsabaugh, R. L., Gallo, M., and Lauber, C.: Nitrogen deposition modifies soil carbon storage through changes in microbial enzymatic activity, Ecol. Appl., 14, 1172–1177, 2004.