

Information content of incubation experiments for inverse estimation of pools in the Rothamsted carbon model: a Bayesian perspective

B. Scharnagl¹, J. A. Vrugt^{2,3,*}, H. Vereecken¹, and M. Herbst¹

¹Agrosphere Institute (ICG-4), Forschungszentrum Jülich, 52425 Jülich, Germany

²Center for Nonlinear Studies, Los Alamos National Lab., Los Alamos, NM 87545, USA

³Institute for Biodiversity and Ecosystem Dynamics, University of Amsterdam, The Netherlands

*now at: Department of Civil and Environmental Engineering, University of California, Irvine, Irvine, CA 92697, USA

Received: 19 August 2009 – Published in Biogeosciences Discuss.: 30 September 2009 Revised: 22 February 2010 – Accepted: 23 February 2010 – Published: 25 February 2010

Abstract. A major drawback of current soil organic carbon (SOC) models is that their conceptually defined pools do not necessarily correspond to measurable SOC fractions in real practice. This not only impairs our ability to rigorously evaluate SOC models but also makes it difficult to derive accurate initial states of the individual carbon pools. In this study, we tested the feasibility of inverse modelling for estimating pools in the Rothamsted carbon model (ROTHC) using mineralization rates observed during incubation experiments. This inverse approach may provide an alternative to existing SOC fractionation methods. To illustrate our approach, we used a time series of synthetically generated mineralization rates using the ROTHC model. We adopted a Bayesian approach using the recently developed DiffeRential Evolution Adaptive Metropolis (DREAM) algorithm to infer probability density functions of the various carbon pools at the start of incubation. The Kullback-Leibler divergence was used to quantify the information content of the mineralization rate data. Our results indicate that measured mineralization rates generally provided sufficient information to reliably estimate all carbon pools in the ROTHC model. The incubation time necessary to appropriately constrain all pools was about 900 days. The use of prior information on microbial biomass carbon significantly reduced the uncertainty of the initial carbon pools, decreasing the required incubation time to about 600 days. Simultaneous estimation of initial carbon pools and decomposition rate constants significantly increased the



Correspondence to: B. Scharnagl (b.scharnagl@fz-juelich.de)

uncertainty of the carbon pools. This effect was most pronounced for the intermediate and slow pools. Altogether, our results demonstrate that it is particularly difficult to derive reasonable estimates of the humified organic matter pool and the inert organic matter pool from inverse modelling of mineralization rates observed during incubation experiments.

1 Introduction

A substantial part of the global carbon cycle occurs in the pedosphere. Jobbágy and Jackson (2000) estimated that the upper three meters of the soils of the world contain about 2340 Pg organic carbon. More recently, Tarnocai et al. (2009) reported that the amount of soil organic carbon (SOC) in the northern circumpolar permafrost region was previously underestimated. They concluded that the upper three meters of the soils in this region contain about 1020 Pg organic carbon. These numbers suggest that at the global scale total SOC amounts to about 3070 Pg in the upper three meters of the soil profile. This is about fourfold the amount of carbon in the atmosphere and sixfold that stored in living plant material (Prentice et al., 2001). The link between terrestrial carbon cycling and climate change has recently received much attention because the pedosphere has the potential to either amplify or dampen global warming (e.g. Friedlingstein et al., 2006; Heimann and Reichstein, 2008). Moreover, it has long been recognized that SOC levels exert strong influence on the physical and chemical properties of soils, and consequently, determine soil productivity and thus the functioning of terrestrial ecosystems. Both fields of science demand for reliable modelling of SOC dynamics.

The turnover of soil organic matter (SOM) is usually described with multi-compartment models. The model compartments (or pools) are generally defined by functional properties such as decomposition rate constants, input and output pathways, and partitioning of decomposition products. These models have been successfully applied for simulating total SOC levels observed in long-term field experiments (Smith et al., 1997). A major drawback of these models, however, is that their functionally defined compartments do not necessarily correspond to measurable SOC fractions in real practice (e.g. Christensen, 1996; Elliott et al., 1996; Cambardella, 1998; Arah and Gaunt, 2001). The ongoing difficulty with direct measurement of the various carbon pools not only impairs our ability to rigorously evaluate SOC models, but also downplays the utility of these models for predictive purposes. Accurate estimates of the initial states of the various carbon pools are a prerequisite for studying and predicting organic carbon dynamics in the soil.

In recent years, the Rothamsted carbon model (ROTHC, Coleman and Jenkinson, 1999) has found widespread application and use to study SOC dynamics. Several studies have developed fractionation procedures that yield SOC fractions that match as closely and consistently as possible the various pools considered in ROTHC (Jenkinson et al., 1992; Balesdent, 1996; Skjemstad et al., 2001; Ludwig et al., 2003; Skjemstad et al., 2004; Zimmermann et al., 2007). Notwithstanding this progress made, we think that this approach of "measuring the modelable" (Elliott et al., 1996) is subject to considerable uncertainty and debate. For instance, Smith et al. (2002) pointed out that to be equivalent to a model pool a measured fraction must be both unique (isolating all SOM pertaining to a conceptual pool) and non-composite (isolating SOM from one conceptual pool only). SOM fractionation is generally based on physical or chemical properties, or both. But it seems questionable if these properties alone or a combination thereof can be used to isolate unique and noncomposite SOC fractions that exhibit similar behaviour and fate as the individual carbon pools defined in ROTHC. In a recent review on SOM fractionation methods and their relevance for modelling, von Lützow et al. (2007) concluded that only the microbial biomass and the light fraction (SOM not firmly associated with soil minerals and consisting mostly of plant residues) can be reliably isolated. They argue that the currently available fractionation techniques are not specific enough with regard to SOM stabilization mechanisms, and therefore, do not yield functional pools with homogeneous turnover rates. This might explain why the opposite strategy of "modelling the measurable" (Elliott et al., 1996) - that is, building mathematical models based on measurable SOM fractions - has not yet found its way into modelling practice.

In this study, we explored the feasibility of inverse modelling to estimate the initial carbon pools in the ROTHC model. This approach may provide an alternative to existing SOM fractionation methods. To test our approach, we used a synthetic time series of mineralization rate data. This has the advantage that the true pool sizes are known, which enables us to benchmark the reliability and robustness of our inverse modelling approach. In our analyses we considered measurements made during incubation because such experiments are admirably suited to maximize the information content of the measured mineralization rate data by controlling the boundary conditions. Incubation experiments also reveal the dynamics of the intermediate and slow pools after depletion of the labile compounds. To appropriately infer uncertainty of the initial states of the carbon pools, we posed our inverse problem in a Bayesian framework using the recently developed DiffeRential Evolution Adaptive Metropolis (DREAM) algorithm (Vrugt et al., 2008, 2009). We explicitly addressed the following questions: (i) do incubation experiments provide sufficient information to reliably estimate all carbon pools in the ROTHC model, especially those pools with intermediate and slow turnover? (ii) What length of incubation is required to appropriately constrain all carbon pools? (iii) Would prior information on microbial biomass carbon reduce uncertainty of the initial pool size estimates? And (iv), how does uncertainty in some of the ROTHC model parameters affect the final carbon pool size estimates?

2 Methods

2.1 Model description

A schematic overview of the Rothamsted carbon model (ROTHC, Coleman and Jenkinson, 1999) appears in Fig. 1. The ROTHC model has four active carbon pools: decomposable plant material (DPM), resistant plant material (RPM), microbial biomass (BIO) and humified organic matter (HUM). The mass balance of the *i*th active pool, c_i (g C kg⁻¹ soil), is described with the following ordinary differential equation:

$$\frac{\mathrm{d}c_i(t)}{\mathrm{d}t} = -k_i^*(t)\,c_i(t) + s_i(t) \tag{1}$$

where *t* (year) is time, k_i^* (year⁻¹) denotes the actual decomposition rate, and s_i (g C kg⁻¹ soil year⁻¹) represents inputs. The actual decomposition rate k_i^* is modelled as a multiplicative product of the decomposition rate constant, k_i (year⁻¹), and three rate modifying functions, *f* (dimensionless), accounting for the effects of soil temperature, soil moisture, and soil cover:

$$k_i^*(t) = k_i f_1(\text{temperature}(t)) f_2(\text{moisture}(t)) f_3(\text{cover}(t))$$
 (2)

Decomposition rate constants (Table 1) were derived from field experiments with ¹⁴C labelled plant material and ¹⁵N labelled microbial biomass, as well as measurements of total SOC from long-term field experiments at Rothamsted (Jenk-inson et al., 1992). These constants are assumed to be time

Table 1. Values of the initial states and model parameters used to generate the synthetic time series of mineralization rate measurements using the ROTHC model. We also report the ranges for those carbon pools and model parameters that were inversely estimated. Subscripts stand for decomposable plant material (DPM), resistant plant material (RPM), microbial biomass (BIO), humified organic matter (HUM), and inert organic matter (IOM).

Symbol	Description	Value	Bounds	Unit
c _{DPM}	Initial pool size	0.2	00.5	g C kg ⁻¹ soil
$c_{\rm RPM}$	Initial pool size	3.7	$0 \dots 10$	g C kg ^{−1} soil
$c_{\rm BIO}$	Initial pool size	0.5	01.5	g C kg ^{−1} soil
$c_{\rm HUM}$	Initial pool size	20.4	525	g C kg ^{−1} soil
$c_{\rm IOM}$	Pool size	3.8	Not estimated	g C kg ^{−1} soil
k _{DPM}	Decomposition rate constant	10	2.5 17.5	year ⁻¹
k _{RPM}	Decomposition rate constant	0.3	0.075 0.525	year ⁻¹
k _{BIO}	Decomposition rate constant	0.66	0.165 1.155	year ⁻¹
k _{HUM}	Decomposition rate constant	0.02	0.005 0.035	year ⁻¹
f_1 (temperature = 20°C)	Rate modifier for soil temperature	2.83	Not estimated	Dimensionless
f_2 (moisture = optimal)	Rate modifier for soil moisture	1.00	Not estimated	Dimensionless
$f_3(\text{cover} = \text{bare})$	Rate modifier for soil cover	1.00	Not estimated	Dimensionless
$p_2(\text{clay}=23\%)$	Partitioning coefficient	0.78	Not estimated	Dimensionless
<i>p</i> ₃	Partitioning coefficient	0.46	Not estimated	Dimensionless

and space invariant, and thus applicable to other environmental conditions (Coleman et al., 1997). The incoming plant material is partitioned between DPM and RPM in a ratio that depends on vegetation type, p_1 (vegetation). The decomposition process releases part of the carbon as CO₂ to the atmosphere and distributes the remaining carbon between the BIO and HUM pools. The proportion of carbon that is mineralized, $p_2(\text{clay})$, depends on the clay content of the soil whereas a fixed ratio, p_3 , is used to partition the carbon flux between the BIO and HUM pools. A detailed description of the rate modifying functions and partitioning coefficients appears in Coleman and Jenkinson (1999) and so will not be repeated here. In addition to the four active pools (DPM, RPM, BIO and HUM), the ROTHC model also contains a fifth pool that is made up of inert organic matter (IOM). This pool is resistant to microbial decomposition and does not receive any carbon from the four active pools or other sources. It is assumed that the carbon in the IOM pool is of geological rather than pedological age, implying that it virtually contains no ¹⁴C. The IOM pool is necessary to be able to match the ¹⁴C signature of soils, which usually indicates the presence of some small amount of very old carbon (Jenkinson et al., 1992). In all our calculations, we used a MATLAB implementation of the ROTHC model with an explicit Runge-Kutta numerical solution scheme to solve for the system of ordinary differential equations. This scheme is especially designed to maintain mass balance, a requirement for efficient inverse modelling (Schoups et al., 2010).

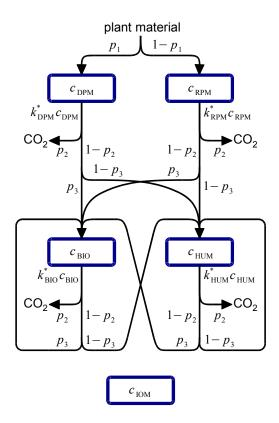


Fig. 1. Structure of the ROTHC model. The model has four active pools: decomposable plant material (c_{DPM}), resistant plant material (c_{RPM}), microbial biomass (c_{BIO}) and humified organic matter (c_{HUM}). The inert organic matter pool (c_{IOM}) is assumed to be passive. Three partitioning coefficients (p_1 , p_2 and p_3) govern the flow of carbon.

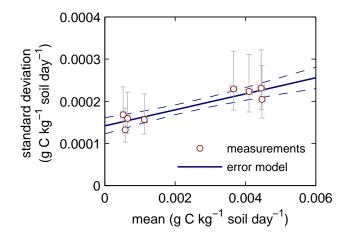


Fig. 2. Precision of mineralization rate measurements using an automated respirometer. The circles represent the actual measurements, error bars depict the width of the corresponding 95% confidence intervals. The solid line represents the fit of the linear error model, dashed lines mark the associated 95% confidence envelope.

2.2 Generation of synthetic incubation data

We generated a time series of synthetic mineralization rates using the ROTHC model with values of the initial pool sizes and model parameters listed in Table 1. The sizes of the initial carbon pools were obtained from a simulation of the Broadbalk Continuous Wheat experiment following the procedure and input data given in Jenkinson et al. (1992). In all our simulations, incubation temperature was set to 20 °C, soil moisture was assumed to be at an "optimal" level and soil cover was set to "bare". Following Ellert and Bettany (1988) and Hess and Schmidt (1995), we used rates of mineralization rather than cumulative amounts during inverse modelling to obtain realistic estimates of pool and parameter uncertainty.

We simulated an incubation experiment of 1200 days. From this data set, we selected n = 80 different measurements with equidistant intervals on a transformed time scale $t^{0.6}$. This approach ensures that more measurements are available at the start of incubation when mineralization rates typically show the steepest decline. To include the effect of measurement error, simulated mineralization rates were corrupted with a normally distributed (Gaussian) error. The size of this random error was determined using a data set of actual mineralization rate measurements conducted with an automated respirometer. Figure 2 plots the standard deviation of the observed mineralization rates against their mean value. We used a total of 8 different samples with 12 replicate measurements on each sample. This was the maximum number of repetitions possible within a 24 h interval using our respirometer setup. The scatter plot clearly illustrates the presence of heteroscedasticity: the measurement error increases with increasing mineralization rate. To use

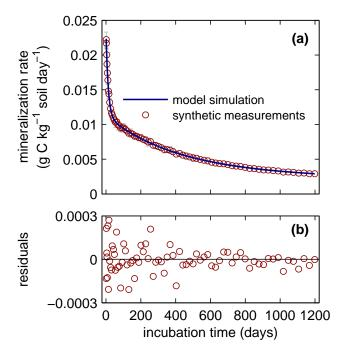


Fig. 3. Time series of synthetic mineralization rate measurements used in this study. (a) Model simulation and synthetic measurements. The error bars indicate the 95% confidence intervals of the synthetic observations, but are usually so small that they are hidden behind the data. (b) Residuals between model simulation and synthetic measurements.

this information in our Bayesian analysis, we fitted a straight line through the data with intercept of 0.00014 and slope of $0.019 \text{ g C kg}^{-1}$ soil day⁻¹. This error model was used to calculate the measurement error for each observation of mineralization rate. We also used 12 realizations to generate the synthetic data. From these realizations, the mean and standard deviation of each observation was calculated. The synthetic data set is depicted in Fig. 3a. The error bars, which represent 95% confidence intervals of the synthetic observations, are hardly visible and mostly hidden behind the circles that represent the mean values. The residuals between (true) model simulation and generated measurements are shown in Fig. 3b. Both the tight confidence intervals and the small residuals illustrate the high precision of the synthetically generated mineralization rate data.

This synthetic data set was used in our subsequent analyses. To investigate the information content of incubation experiments for estimating the initial carbon pools, we varied the duration of incubation from 25 to 1200 days. In the remainder of this paper, we focus on incubation experiments with length of 300, 600, and 900 days with n=34, 52, and 67 observations of mineralization rate, respectively. Consistent conclusions were drawn for the other durations.

2.3 Inverse modelling

To help describe the inverse method utilized herein, let us denote the ROTHC model with the symbol *M* that simulates *n* mineralization rates $\mathbf{R} = \{R_1, ..., R_n\}$ from the initial states *S*, with measured forcing variables \hat{F} , and model parameters *P*:

$$\boldsymbol{R} = \boldsymbol{M}(\boldsymbol{S}, \hat{\boldsymbol{F}}, \boldsymbol{P}) \tag{3}$$

where *S* is the subject of inference in the rest of this paper, as it contains the sizes of the individual carbon pools at the start of the ROTHC simulation. The forcing variables \hat{F} include observed soil temperature and soil moisture, whereas *P* consists of decomposition rate constants (*k*), rate modifying factors (*f*) and partitioning coefficients (*p*).

Inverse modelling is a general method for estimating some of the arguments of M by minimizing a predefined measure of the residual vector $\boldsymbol{\varepsilon} = \{\varepsilon_1, \dots, \varepsilon_n\}$. The residuals are defined by the differences between simulated variables \boldsymbol{R} and corresponding measurements $\hat{\boldsymbol{R}} = \{\hat{R}_1, \dots, \hat{R}_n\}$:

$$\varepsilon_i(\boldsymbol{S}|\hat{\boldsymbol{F}}, \boldsymbol{P}, \hat{R}_i) = R_i(\boldsymbol{S}|\hat{\boldsymbol{F}}, \boldsymbol{P}) - \hat{R}_i \qquad i=1,\dots,n$$
(4)

The closer the residuals are to zero, the better the model represents the observational data. However, because of errors in observed forcing variables \hat{F} , structural inadequacies in the model (the model is not perfect), errors in the actual response variable measurements \hat{R} , and uncertainty in the model parameters P, the residuals are not expected to go to zero. Note that our use of inverse modelling in this paper is rather different than typical implementations of this methodology. Here, we estimated the initial states whereas most inverse modelling approaches focus on estimating the model parameters.

A common measure that is minimized during inverse modelling is the weighted least squares objective function:

$$\Phi(\boldsymbol{S}|\hat{\boldsymbol{F}}, \boldsymbol{P}, \hat{\boldsymbol{R}}) = \sum_{i=1}^{n} \left(\frac{\varepsilon_i(\boldsymbol{S}|\hat{\boldsymbol{F}}, \boldsymbol{P}, \hat{R}_i)^2}{\sigma_i^2} \right)$$
(5)

where σ_i^2 is the variance of the *i*th measurement. For models that are nonlinear in their estimated arguments the minimum of $\Phi(S|\hat{F}, P, \hat{R})$ cannot be found analytically. Various optimization methods have therefore been developed during the past decades to efficiently minimize Eq. (5) for multidimensional search spaces. Unfortunately, most of these algorithms only provide an estimate of the best values of the estimated arguments. This would suffice in many practical applications, yet it would also be desirable to have an estimate of the uncertainty of the final optimized arguments. A probability density function (pdf) will help assess the information content of the measured variables and help generate predictive distributions of R.

Bayesian statistics provide a generic framework to estimate uncertainty of state variables, parameters and model predictions. In this approach, the estimated arguments are treated as probabilistic variables having a joint posterior pdf, $p(S|\hat{F}, P, \hat{R})$. The posterior pdf summarizes what is known about the estimands given the measurements and prior information. If we assume that the measurement errors are independent and normally distributed with individual variance σ_i^2 , the posterior pdf takes the following form:

$$p(\boldsymbol{S}|\hat{\boldsymbol{F}}, \boldsymbol{P}, \hat{\boldsymbol{R}}) \propto p(\boldsymbol{S}) \prod_{i=1}^{n} \frac{1}{\sqrt{2\pi\sigma_i^2}} \exp\left(-\frac{\varepsilon_i(\boldsymbol{S}|\hat{\boldsymbol{F}}, \boldsymbol{P}, \hat{\boldsymbol{R}}_i)^2}{2\sigma_i^2}\right)$$
(6)

where p(S) signifies the prior pdf of S. It summarizes the information on S before any measurements are available. In many applications of Bayesian statistics prior knowledge about the estimands is typically vague. In that case a non-informative (uniform) prior distribution is usually imposed. The Bayesian framework of statistical inference and prediction offers several important advantages over the classical frequentist approach. A detailed description and overview of both approaches can be found, for example, in Reichert and Omlin (1997) and Omlin and Reichert (1999).

Unfortunately, for most practical problems the posterior pdf in Eq. (6) cannot be obtained by analytical means nor by analytical approximation. We therefore resort to iterative approximation methods such as Markov chain Monte Carlo (MCMC) simulation to generate a sample from the posterior pdf. The basis of the MCMC method is a Markov chain that generates a random walk through the search space with stable frequency stemming from a fixed probability distribution, $p(S|\hat{F}, P, \hat{R})$. Here, we use the DiffeRential Evolution Adaptive Metropolis (DREAM) algorithm that was recently introduced by Vrugt et al. (2008, 2009). The DREAM sampling scheme is an efficient MCMC sampler that runs multiple chains simultaneously for global exploration of the search space and automatically adapts the scale and orientation of the proposal distribution during the evolution to the posterior distribution. This scheme is an adaptation of the Shuffled Complex Evolution Metropolis algorithm (Vrugt et al., 2003) and has the advantage of maintaining detailed balance and ergodicity while showing good efficiencies on complex, highly nonlinear and multi-modal target distributions (Vrugt et al., 2009).

In all our calculations reported herein, we assumed that soil temperature and soil moisture are constant and known during the entire incubation experiment. In the first case, we fixed all model parameters at their standard values (Table 1) and inversely estimated the sizes of the active pools (DPM, RPM, BIO and HUM) at the beginning of the incubation experiment. We further assumed that no prior information was available for any of these (Sect. 3.1). The inert pool (IOM) is by definition not decomposed, and hence, observed mineralization rates do not contain any information about the size of this particular carbon pool. Consequently, its size cannot be estimated from measured mineralization rates. The size of the IOM pool was therefore calculated from the difference between total SOC measured at the beginning of the experiment and the combined size of the other carbon pools. The amount of total initial SOC (28.6 g C kg^{-1} soil) was assumed to be known. Our second case study investigated whether prior information of microbial biomass carbon at the beginning of incubation will reduce the uncertainty associated with the various carbon pools. We used this information to formulate an informative prior for the BIO pool (Sect. 3.2). Finally, our third case study jointly estimated decomposition rate constants and initial pool sizes to address ROTHC model parameter uncertainty explicitly (Sect. 3.3). Our first two studies assume that the ROTHC model parameters are perfectly known, whereas in reality these are subject to considerable uncertainty. The findings from this last study were used to make recommendations about the usefulness of inverse modelling for determining the initial carbon pool sizes in the ROTHC model.

2.4 Kullback-Leibler divergence

We used the Kullback-Leibler divergence (Kullback and Leibler, 1951) to quantify the information content of the synthetic time series of mineralization rates. Kullback-Leibler divergence, D_{KL} (dimensionless), is a non-symmetric measure of the dissimilarity between two probability distributions. In the Bayesian context of this study, it was used to quantify the gain of information that results from moving from the marginal prior distribution of the *i*th state variable, $p(S_i)$, to its posterior, $p(S_i | \hat{F}, P, \hat{R})$. For continuous variables Kullback-Leibler divergence can be defined as:

$$D_{\mathrm{KL}}\left(p(S_i|\hat{F}, P, \hat{R}), p(S_i)\right)$$
(7)
= $\int p(S_i|\hat{F}, P, \hat{R}) \ln\left(\frac{p(S_i|\hat{F}, P, \hat{R})}{p(S_i)}\right) \mathrm{d}S_i$

where the integral is evaluated over the feasible space of the state variable S_i . We solved Eq. (7) using numerical integration.

2.5 Informative prior for microbial biomass carbon

In this study, we investigated whether an informative prior for c_{BIO} would improve the identifiability of this and possibly other carbon pools. For that purpose, we assumed that microbial biomass carbon was measured at the beginning of the experiment using the fumigation-extraction method (Vance et al., 1987). Jenkinson et al. (1992) demonstrated that microbial biomass carbon measured using fumigationextraction is closely related to simulated c_{BIO} in the ROTHC model. The basic principle of the fumigation-extraction method is that soil microorganisms die after chloroform fumigation and part of the microbial constituents is degraded by enzymatic autolysis and transformed into extractable components (Joergensen, 1996). Microbial biomass carbon, C_{BIO} (g C kg⁻¹ soil), is calculated as:

$$C_{\rm BIO} = \frac{E_{\rm C}}{K_{\rm EC}} \tag{8}$$

where $E_{\rm C}$ (g C kg⁻¹ soil) is the organic carbon extracted from fumigated soil minus that extracted from nonfumigated soil and $K_{\rm EC}$ (dimensionless) is the extractable part of microbial biomass carbon after fumigation. Throughout this paper we used the upper case *C* to denote measurable fractions and lower case *c* to denote the modelled pools. The $K_{\rm EC}$ value can be obtained from direct or indirect calibration but most often a fixed value of 0.45 (Wu et al., 1990) is used. As Joergensen (1996) pointed out, the measurement of $E_{\rm C}$ is very precise (having a coefficient of variation <5%), but the estimate of $C_{\rm BIO}$ is less certain because of variation of $K_{\rm EC}$ between different soils.

To derive a probability density function of $C_{\rm BIO}$ that can be used as an informative prior for $c_{\rm BIO}$, we used the $K_{\rm EC}$ values presented in Joergensen (1996) for arable soils. A normal distribution with mean 0.42 and standard deviation 0.08 was shown to describe this data set well. This probability distribution was then used in conjunction with Eq. (8) to obtain the pdf of $C_{\rm BIO}$. It is noteworthy that this pdf exhibited significant skew to the left. That is, even if the measurement of $E_{\rm C}$ and the mean of $K_{\rm EC}$ were unbiased, the mode of the probability distribution of $C_{\rm BIO}$ did not exactly match its true value. We did not impose a measurement error on $E_{\rm C}$ because its magnitude was considered negligible compared to the uncertainty that stems from the natural variability of $K_{\rm EC}$.

3 Results and discussion

3.1 Non-informative priors

Figure 4 displays marginal probability density distributions of the initial pool sizes using measured mineralization rates from 300, 600 and 900 days of incubation. To quantify the information content of the individual experiments, the Kullback-Leibler divergence is reported for each experiment and active carbon pool. Incubation experiments of 300 days provided insufficient information to warrant the inverse estimation of all carbon pools in the ROTHC model. Only cDPM and c_{RPM} were well defined by calibration against measured mineralization data. The other carbon pools could not be constrained with posterior distributions extending over the entire prior defined ranges. Incubation experiments of 600 and 900 days improved the identifiability of the c_{BIO} , c_{HUM} and c_{IOM} pools. The posterior pdfs of these pools became increasingly well identified with increasing length of the incubation experiment. Unfortunately, even after processing all mineralization data some residual uncertainty remained in the estimates of the initial carbon pools. Also, the estimates of the carbon pools deviated somewhat from their actual values used to generate the synthetic mineralization data. This is because of measurement error and the limited size of the data set.

Biogeosciences, 7, 763-776, 2010

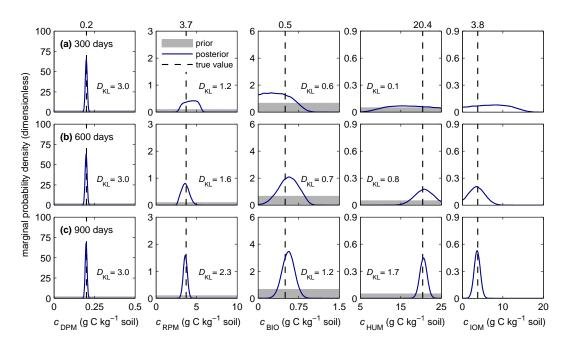


Fig. 4. Marginal posterior distributions of initial carbon pool sizes in the ROTHC model: (a) 300 days of incubation, (b) 600 days of incubation, and (c) 900 days of incubation. Only the sizes of the four active pools (c_{DPM} , c_{RPM} , c_{BIO} and c_{HUM}) were estimated from synthetic mineralization data. The size of the inert pool (c_{IOM}) was calculated by difference from total SOC. To illustrate differences in information content of the data, we report the Kullback-Leibler divergence (D_{KL}) for each length of incubation.

The posterior pdf of the IOM pool closely followed that of the HUM pool. This is not surprising since HUM makes up the largest part of total SOC. Note that the IOM pool was not estimated from the mineralization data but calculated from the difference between total SOC and carbon stored in the four active pools. Any uncertainty in the estimate of c_{HUM} is therefore directly propagated into the estimate of c_{IOM} . This finding highlights the need for an accurate estimate of the HUM pool.

To better understand the previous results consider Table 2 that reports the Pearson correlation coefficients of the posterior samples using 900 days of incubation. In general, strong correlation between individual carbon pools impairs their identifiability because a change in one pool can be compensated for by a change in another pool. A perfect (linear) correlation was found between c_{HUM} and c_{IOM} , which reflects how IOM is calculated. Most active carbon pools exhibited considerable correlation with Pearson coefficients up to -0.94. The only carbon pool that was relatively uncorrelated with the others was c_{DPM} . This explains why this particular pool was best identified in all our synthetic experiments. The correlation structure induced in the posterior samples is determined by the pathways of carbon flow within ROTHC (Fig. 1) and the kinetic properties of the various pools (Table 1).

In Fig. 5a we plotted the evolution of the Kullback-Leibler divergence with increasing length of incubation. Obviously, there was only little improvement in the estimate of c_{DPM}

after about 200 days of incubation. At this time, DPM was almost completely mineralized (with less than 1% of the initial amount remaining). On the contrary, the first 200 days contained very little information about c_{HUM} . Extending the incubation experiment beyond 900 days only marginally reduced the uncertainty of the various carbon pools. This raises the question when to stop an incubation experiment because the gain from more experimental data would be marginal. Whereas traditional inverse modeling endeavors start when data collection has terminated, arguably there is significant advantage of simultaneous data collection and inverse modeling in this case. Such an approach continuously updates the posterior distributions of the various carbon pools when new mineralization data become available. A description of such sequential MCMC methods can be found, for example, in Del Moral et al. (2006). The Kullback-Leibler divergence can be especially helpful in this context to judge when to stop the incubation experiment.

3.2 Informative prior for the BIO pool

The results in the previous section have shown that relatively long incubation times were required to appropriately constrain all carbon pools in the ROTHC model. Such long experiments are not only impractical, but also downplay the utility of inverse modelling for assessing SOC dynamics. This limitation inspires thinking into alternative measurements to improve the identifiability of the various carbon

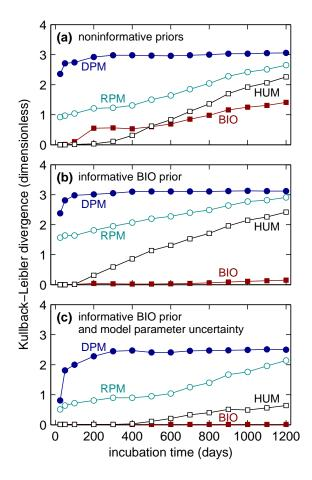


Fig. 5. Evolution of the Kullback-Leibler divergence with increasing incubation time for the four active pools (DPM, RPM, BIO, HUM) in the ROTHC model: (a) non-informative priors, (b) informative prior for the BIO pool, and (c) informative prior for the BIO pool and explicit treatment of model parameter uncertainty.

pools. Let us assume that microbial biomass carbon was measured separately at the beginning of the incubation experiment using the fumigation-extraction method. Let us also assume that this measurement was relatively unbiased. Figure 6 shows probability distributions of the individual carbon pools when explicitly using prior information on c_{BIO} in our analysis with DREAM. Each of the three horizontal panels again consider a different length of incubation. Compared to the previous results with a non-informative prior for c_{BIO} (Fig. 4), the identifiability of the various carbon pools had clearly improved. The various pools were better defined by calibration against measured mineralization rates with posterior pdfs that are considerably tighter around their true values used to generate the synthetic data. This is not surprising. Explicit prior information about microbial carbon reduces the acceptable range of $c_{\rm BIO}$, which in turn reduces the uncertainty of the other carbon pools due to their correlation structure (Table 2). It is interesting to observe that when an informative prior for cBIO was used, measured mineral-

Table 2. Pearson correlation coefficients of the posterior samples of the ROTHC pool sizes using a non-informative prior for the BIO pool and 900 days of incubation. Only the sizes of the four active pools (c_{DPM} , c_{RPM} , c_{BIO} and c_{HUM}) were estimated from synthetic mineralization data. The size of the inert pool (c_{IOM}) was calculated by difference from total SOC.

	<i>c</i> _{DPM}	CRPM	$c_{\rm BIO}$	$c_{\rm HUM}$	$c_{\rm IOM}$
c _{DPM}	1.00				
$c_{\rm RPM}$	0.26	1.00			
$c_{\rm BIO}$	-0.41	-0.94	1.00		
$c_{\rm HUM}$	-0.15	-0.91	0.76	1.00	
c _{IOM}	0.14	0.89	-0.74	-1.00	1.00

ization data could not further reduce the uncertainty of this pool. The posterior distribution was virtually identical to the prior distribution for all lengths of incubation.

Figure 5b shows the corresponding evolution of the Kullback-Leibler divergence criteria with increasing length of the incubation experiment. This diagnostic measure showed that c_{RPM} benefited the most from the use of an informative prior for c_{BIO} . This improvement was most pronounced at shorter incubation times. Altogether, these results demonstrate that an informative prior for the BIO pool improved the identifiability of the various carbon pools, thereby reducing the required length of incubation to about 600 days.

In many practical applications, however the measurement of C_{BIO} might be biased due to an erroneous estimate of K_{CE} , the extractable part of microbial biomass carbon after fumigation. Here we examined the effect of a biased prior of the BIO pool on the inference of the ROTHC carbon pools. As illustration, we assume that the true value of K_{CE} was overestimated by one standard deviation, which results in an underestimation of C_{BIO} (see Eq. 8). Figure 7 shows the resulting marginal posterior probability distributions. Indeed, the biased prior had a dominating effect on the posterior distribution of the various pools. Its influence slightly decreased with increasing length of incubation. This is the effect of the increasing number of mineralization data points, and hence, information becoming available. In general, underestimation of c_{BIO} resulted in an overestimation of c_{RPM} and an underestimation of c_{HUM} . This is consistent with the correlation structure between these various carbon pools as found in the posterior samples. Notwithstanding, the estimates are still reasonable, with their true values lying within the 95% confidence intervals of the respective posterior distributions. Similar results were obtained when the prior of the BIO pool overestimated the actual value of c_{BIO} (not shown).

It is important to realize that the use of an informative prior of the BIO pool does not simply fix the value of initial c_{BIO} to measured microbial biomass carbon. The use of an informative prior is advantageous for two reasons. First, the informative prior appropriately treats the uncertainty in measured

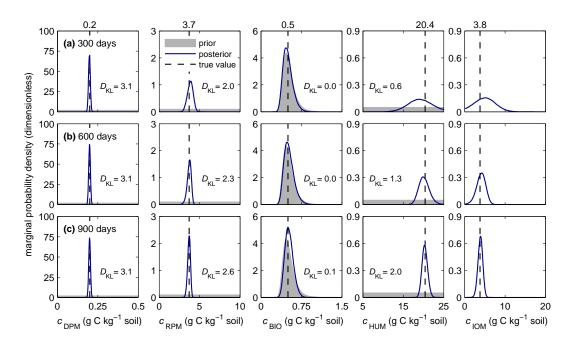


Fig. 6. Marginal posterior distributions of initial carbon pool sizes in the ROTHC model using an unbiased informative prior for the BIO pool: (a) 300 days of incubation, (b) 600 days of incubation, and (c) 900 days of incubation. Only the sizes of the four active pools (c_{DPM} , c_{RPM} , c_{BIO} and c_{HUM}) were estimated from synthetic mineralization data. The size of the inert pool (c_{IOM}) was calculated by difference from total SOC. To illustrate differences in information content of the data, we report the Kullback-Leibler divergence (D_{KL}) for each length of incubation.

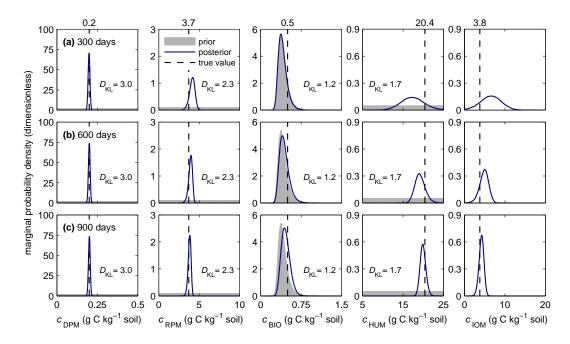


Fig. 7. Marginal posterior distributions of initial carbon pool sizes in the ROTHC model using a biased informative prior for the BIO pool: (a) 300 days of incubation, (b) 600 days of incubation, and (c) 900 days of incubation. Only the sizes of the four active pools (c_{DPM} , c_{RPM} , c_{BIO} and c_{HUM}) were estimated from synthetic mineralization data. The size of the inert pool (c_{IOM}) was calculated by difference from total SOC. To illustrate differences in information content of the data, we report the Kullback-Leibler divergence (D_{KL}) for each length of incubation.

 $C_{\rm BIO}$, which is then propagated into the posterior pdfs of the remaining carbon pools. This preserves the correlation structure of the carbon pools and should therefore result in more realistic estimates of uncertainty. Second, if the CBIO measurement is biased, the additional information contained in the time series of mineralization data may partially correct for this bias. In the present study, however, this mitigating effect was relatively weak. To ensure that the measurement of C_{BIO} is unbiased, we therefore recommend using direct calibration methods such as in situ labelling of microorganisms (Bremer and van Kessel, 1990; Dictor et al., 1998). This is important because the bias in the prior of $c_{\rm BIO}$ was not fully compensated for by the information contained in the time series of observed mineralization rates. To further improve our results, replicate in situ labelling measurements can be used to calculate the standard deviation of the sample distribution of K_{CE} (Dictor et al., 1998). This information can be used to formulate an informative prior of c_{BIO} that is – based on the data given in Dictor et al. (1998) - more accurate than the prior we used in the present study. Future work should also focus on evaluating ROTHC against a time series of observed microbial biomass carbon. This will help establish whether ROTHC can describe the decline in microbial biomass that is commonly observed during long-term incubation experiments (e.g. Nicolardot et al., 1994; Follett et al., 2007).

One possible way forward to reduce uncertainty in the initial states of the various carbon pools would be to make use of explicit prior information about the SOC light fraction. This respective fraction (also termed particulate organic carbon) is conceptually equivalent to the sum of c_{DPM} and c_{RPM} in the ROTHC model. Zimmermann et al. (2007) used density fractionation to isolate particulate organic carbon ($<1.8 \,\mathrm{g \, cm^3}$) and found good agreement between their measurements and modelled $c_{\text{DPM}} + c_{\text{RPM}}$. Shirato and Yokozawa (2006) proposed to use acid hydrolysis to partition plant material into the decomposable and resistant pools considered in ROTHC. The combination of both methods seems particularly promising to derive informative priors for these two different pools. Our previous results suggest that prior information on c_{RPM} could greatly improve the estimate of c_{HUM} (and consequently c_{IOM}). This would further reduce the required length of incubation. Moreover, we think that the Bayesian approach utilized herein could prove useful to independently test the proposed fractionation methods in a reliable and comparatively quick manner.

3.3 Informative prior of the BIO pool and model parameter uncertainty

In the previous two sections, we focused on estimating the uncertainty in the initial carbon pool sizes of the ROTHC model using measurements of mineralization rate data collected during incubation experiments. This approach, however, neglects uncertainty in the model parameters. In this section, we explore how uncertainty in the model parameters affects the final posterior distributions of the various carbon pools. To this end, we considered the decomposition rate constants to be unknown and added these parameters to our inverse estimation with DREAM. We used informative priors for all decomposition rate constants, k, and jointly estimated these model parameters and the various carbon pools, c. The priors of the decomposition rate constants followed a normal distribution with mean corresponding to the standard values of k used in ROTHC and standard deviation equal to a coefficient of variation of 25%. These informative priors thus reflected our belief that the true values of the decomposition rate constants remain in close vicinity of their standard values used in ROTHC. The bounds of the feasible parameter space were set to \pm three times the standard deviation of the prior pdfs (Table 1).

Figure 8 shows the corresponding marginal posterior pdfs of initial pool sizes, again using an (unbiased) informative prior for the BIO pool. Obviously, the uncertainty in the kestimates has propagated into that of c. The estimates of initial pool sizes now showed substantial more uncertainty compared to the case where model parameter uncertainty was ignored (Fig. 6). This is especially true for c_{HUM} (and consequently c_{IOM}). Even after 900 days of incubation the identifiability of these two pools was rather poor. Also, the uncertainty of the RPM pool had clearly increased, now requiring at least 600 days of incubation to reasonably constrain this pool. The posterior of c_{BIO} closely followed its prior distribution, demonstrating that measured mineralization rates did not contain any additional information about this pool. The DPM pool required only 300 days of incubation to be well defined. The evolution of the Kullback-Leibler divergence for the different initial pool sizes is depicted in Fig. 5c.

The marginal posterior pdfs of decomposition rate constants are shown in Fig. 9. The posterior pdfs of $k_{\rm BIO}$ and $k_{\rm HUM}$ closely followed their prior distributions, indicating that observed mineralization rates contained very little additional information to further constrain the rate constants of these two pools. The posterior distribution of $k_{\rm RPM}$ was better constrained but time evolution of its pdf showed inconsistent behaviour, underestimating the true decomposition rate after 300 days of incubation. Most likely, this was due to the particular realization of the measurement error in this early phase of incubation. The pdf of $k_{\rm DPM}$ was the only marginal distribution that showed a distinct reduction in uncertainty after processing the mineralization rate data with DREAM. This was true even when using only the first 300 days of incubation.

Note that our approach of estimating decomposition rate constants, k, is equivalent to estimating actual decomposition rates, k^* . This is because of the multiplicative formulation used in Eq. (2). This approach implicitly accounts for the uncertainty in the rate modifiers. We could also explicitly account for this model parameter uncertainty, but this requires that soil samples are exposed to varying temperature and moisture regimes during incubation. This would further

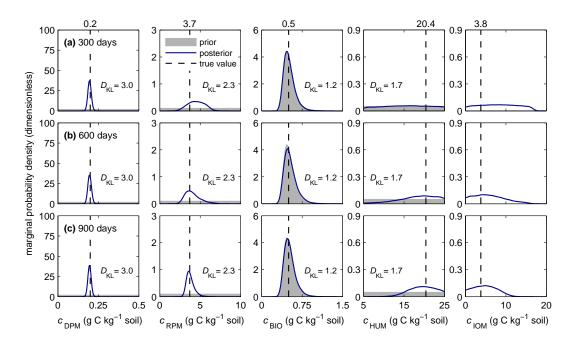


Fig. 8. Marginal posterior distributions of initial carbon pool sizes in the ROTHC model (joint estimation) using an unbiased informative prior for the BIO pool: (a) 300 days of incubation, (b) 600 days of incubation, and (c) 900 days of incubation. Only the sizes of the four active pools (c_{DPM} , c_{RPM} , c_{BIO} and c_{HUM}) were estimated from synthetic mineralization data. The size of the inert pool (c_{IOM}) was calculated by difference from total SOC. To illustrate differences in information content of the data, we report the Kullback-Leibler divergence (D_{KL}) for each length of incubation.

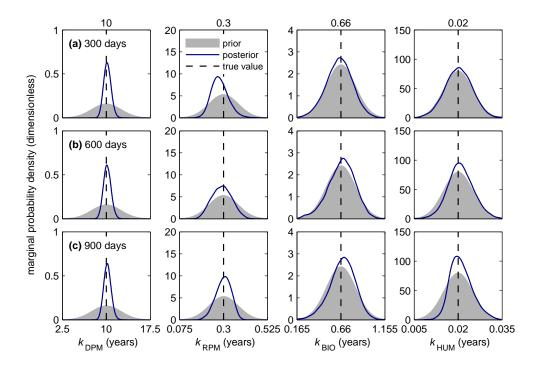


Fig. 9. Marginal posterior distributions of decomposition rate constants in the ROTHC model (joint estimation) using an unbiased informative prior for the BIO pool: (a) 300 days of incubation, (b) 600 days of incubation, and (c) 900 days of incubation.

increase the uncertainty of the estimates of the initial carbon pool sizes. Treating the partitioning coefficients, p, as additional variables would have a similar effect.

Another point that deserves special consideration is model structural uncertainty. Inherent to the inverse approach is the assumption that the model is a valid description of reality. This was certainly true for our synthetic case study because we used the same model to generate the data and to infer the pool sizes. We should have in mind, however, that "environmental models are inherently imperfect because they abstract and simplify real patterns and processes that are themselves imperfectly known and understood" (Brown and Heuvelink, 2005). These imperfections will likely be revealed in systematic deviations between observed and simulated mineralization rates. In real practice, we may therefore expect that model structural uncertainty will play a significant role and further increase the uncertainty in the carbon pool size estimates. Our results demonstrate that - even with a perfect model – the estimation of c_{HUM} (and consequently c_{IOM}) is particularly difficult, when model parameter uncertainty is explicitly accounted for.

Our results comply with related studies in which MCMC methods were used to constrain parameters and initial conditions in terrestrial ecosystem models. For instance, Xu et al. (2006) determined posterior distributions of transfer coefficients from observations of biomass growth, litterfall, carbon content of the litter layer and mineral soil, and soil respiration. Only transfer coefficients linked to fast processes were warranted by calibration against the experimental data. Contrary to our study, the initial state of the system was assumed to be known. Fox et al. (2009) used real and synthetically generated time series of net ecosystem exchange of CO₂ and leaf area index to simultaneously estimate model parameters and initial states, but without recourse to estimating the SOM pool. Also in this work, the parameters describing fast processes were best identified. Moreover, the turnover rate of SOM was well constrained by available data. Fox et al. (2009) attributed this, among others, to the known initial state of the SOM pool. Both studies clearly illustrated an inability of current measurement technologies and data sources to appropriately constrain all important model parameters and states of the system under study.

4 Summary and conclusions

Results presented in this paper illustrate that, in principle, all carbon pools considered in the ROTHC model can be estimated from mineralization rates observed during incubation experiments. Yet, about 900 days of incubation were required to appropriately constrain all pools, especially those with intermediate and slow turnover. Such long experiments are required because of significant correlation between the various carbon pools. The use of prior information on microbial biomass substantially reduced the uncertainty in the pool size estimates. This in turn reduced the required incubation time to about 600 days. Care must be taken, however, that the measurement of microbial biomass carbon is unbiased because measured mineralization rates did not contain sufficient information to fully compensate for this error. This led to bias in the estimates of all pool sizes. When part of model parameter uncertainty was explicitly accounted for, the uncertainty in all initial carbon pool estimates increased considerably. This effect was most pronounced for the intermediate and slow pools. Altogether, our results demonstrate that measured mineralization rates do not warrant the identification of the HUM and IOM pools, especially in the face of model parameter uncertainty. Inverse estimation of the initial states of these two carbon pools might therefore not be feasible in real practice. Other data sources or measurement techniques are required to appropriately constrain the various carbon pools of the ROTHC model.

Acknowledgements. We thank Sirgit Kummer and Wolfgang Tappe for providing the experimental data used to estimate the precision of mineralization rate measurements. The first, third and fourth author gratefully acknowledge financial support by the TERENO project and by the SFB/TR 32 "Pattern in Soil-Vegetation-Atmosphere Systems: Monitoring, Modeling, and Data Assimilation" funded by the Deutsche Forschungsgemeinschaft (DFG). The work of the second author was sponsored by a J. Robert Oppenheimer Fellowship from the LANL Postdoctoral Program. We thank the two anonymous referees for their insightful comments on the discussion paper.

Edited by: G. Wohlfahrt

References

- Arah, J. R. M. and Gaunt, J. L.: Questionable assumptions in current soil organic matter transformation models, in: Sustainable Management of Soil Organic Matter, edited by: Rees, R. M., Ball, C. D., Campbell, C. D., and Watson, C. A., 83–89, CAB International, Wallingford, 2001.
- Balesdent, J.: The significance of organic separates to carbon dynamics and its modelling in some cultivated soils, Eur. J. Soil Sci., 47, 485–493, doi:10.1111/j.1365-2389.1996.tb01848.x, 1996.
- Batjes, N. H.: Total carbon and nitrogen in the soils of the world, Eur. J. Soil Sci., 47, 151–163, doi:10.1111/j.1365-2389.1996.tb01386.x, 1996.
- Bremer, E. and van Kessel, C.: Extractability of microbial ¹⁴C and ¹⁵N following addition of variable rates of labelled glucose and (NH₄)₂SO₄ to soil, Soil Biol. Biochem., 22, 707–713, 1990.
- Brown, J. D. and Heuvelink, G. B. M.: Assessing Uncertainty Propagation through Physically Based Models of Soil Water Flow and Solute Transport, in: Encyclopedia of Hydrological Sciences, edited by: Anderson, M. G., John Wiley & Sons, 1179–1195, 2005.
- Cambardella, C. A.: Experimental verification of simulated soil organic matter pools, in: Soil processes and the carbon cycle, edited by: Lal, R., Kimble, J., Follett, R., and Stewart, B., Boca Raton, Boston, New York, 519–526, 1998.

- Christensen, B. T.: Matching Measurable Soil Organic Matter Fractions with Conceptual Pools in Simulation Models of Carbon Turnover: Revision of Model Structure, in: Evaluation of Soil Organic Matter Models using long-term datasets, edited by: Powlson, D., Smith, P., and Smith, J., of NATO ASI Series I: Global Environmental Change, Springer, Berlin, Heidelberg, New York, 38, 143–159, 1996.
- Coleman, K. and Jenkinson, D. S.: ROTHC-26.3: A model for the turnover of carbon in soil, Model description and windows users guide, IACR, Rothamsted, Harpenden, online available at: http://www.rothamsted.bbsrc.ac.uk/aen/carbon/mod26_ 3_win.pdf, 1999.
- Coleman, K., Jenkinson, D. S., Crocker, G. J., Grace, P. R., Klír, J., Körschens, M., Poulton, P. R., and Richter, D. D.: Simulating trends in soil organic carbon in long-term experiments using RothC-26.3, Geoderma, 81, 29–44, 1997.
- Del Moral, P., Doucet, A., and Jasra, A.: Sequential Monte Carlo samplers, J. Roy. Stat. Soc. B, 68, 411–436, doi:10.1111/j.1467-9868.2006.00553.x, 2006.
- Dictor, M. C., Tessier, L., and Soulas, G.: Reassessement of the K_{EC} coefficient of the fumigation-extraction method in a soil profile, Soil Biol. Biochem., 30, 119–127, 1998.
- Ellert, B. H. and Bettany, J. R.: Comparison of kinetic models for describing net sulfur and nitrogen mineralization, Soil Sci. Soc. Am. J., 52, 1692–1702, 1988.
- Elliott, E. T., Paustian, K., and Frey, S. D.: Modeling the measurable or measuring the modelable: a hierarchical approach to isolating meaningful soil organic matter fractions, in: Evaluation of Soil Organic Matter Models using long-term datasets, edited by: Powlson, D., Smith, P., and Smith, J., of NATO ASI Series I: Global Environmental Change, Springer, Berlin, Heidelberg, New York, 38, 161–179, 1996.
- Follett, R. F., Paul, E. A., and Pruessner, E. G.: Soil carbon dynamics during a long-term incubation study involving ¹³C and ¹⁴C measurements, Soil Sci., 172, 189–208, doi:10.1097/ss.0b013e31803403de, 2007.
- Fox, A., Williams, M., Richardson, A. D., Cameron, D., Gove, J. H., Quaife, T., Ricciuto, D., Reichstein, M., Tomelleri, E., Trudinger, C. M., and Van Wijk, M. T.: The REFLEX project: Comparing different algorithms and implementations for the inversion of a terrestrial ecosystem model against eddy covariance data, Agr. Forest Meteorol., 149, 1597–1615, doi:10.1016/j.agrformet.2009.05.002, 2009.
- Friedlingstein, P., Cox, P., Betts, R., Bopp, L., Von Bloh, W., Brovkin,V., Cadule, P., Doney, S., Eby, M., Fung, I., Bala, G., John, J., Jones, C., Joos, F., Kato, T., Kawamiya, M., Knorr, W., Lindsay, K., Matthews, H. D., Raddatz, T., Rayner, P., Reick, C., Roeckner, E., Schnitzler, K., Schnur, R., Strassmann, K., Weaver, A. J., Yoshikawa, C., and Zeng, N.: Climate-carbon cycle feedback analysis: results from the C⁴MIP model intercomparison, J. Climate, 19, 3337–3353, doi:10.1175/JCLI3800.1, 2006.
- Heimann, M. and Reichstein, M.: Terrestrial ecosystem carbon dynamics and climate feedbacks, Nature, 451, 289–292, doi:10.1038/nature06591, 2008.
- Hess, T. F. and Schmidt, S. K.: Improved procedure for obtaining statistically valid parameter estimates from soil respiration data, Soil Biol. Biochem., 27, 1–7, 1995.
- Jenkinson, D. S., Harkness, D. D., Vance, E. D., Adams, D. E., and Harrison, A. F.: Calculating net primary production and annual

input of organic matter to soil from the amount and radiocarbon content of soil organic matter, Soil Biol. Biochem., 24, 295–308, 1992.

- Jobbágy, E. G and Jackson, R. B.: The vertical distribution of soil organic carbon and its relation to climate and vegetation, Ecol. Appl., 10, 423–436, 2000.
- Joergensen, R. G.: The fumigation-extraction method to estimate soil microbial biomass: calibration of the k_{EC} value, Soil Biol. Biochem., 28, 25–31, 1996.
- Kullback, S. and Leibler, R. A: On information and sufficiency, Ann. Math. Stat., 22, 79–86, 1951.
- Ludwig, B., John, B., Ellerbrock, R., Kaiser, M., and Flessa, H.: Stabilization of carbon from maize in a sandy soil in a long-term experiment, Eur. J. Soil Sci., 54, 117–126, 2003.
- Nicolardot, B., Molina, J. A. E., and Allard, M. R.: C and N fluxes between pools of soil organic matter: model calibration with long-term incubation data, Soil Biol. Biochem., 26, 235–243, 1994.
- Omlin, M. and Reichert, P.: A comparison of techniques for the estimation of model prediction uncertainty, Ecol. Model., 115, 45–59, 1999.
- Prentice, I. C., Farquhar, G. D., Fasham, M. J. R., Goulden, M. L., Heimann, M., Jaramillo, V. J., Kheshgi, H. S., Le Quéré, C., Scholes, R. J., and Wallace, D. W. R.: The Carbon Cycle and Atmospheric Carbon Dioxide, in: Climate Change 2001: The Scientific Basis. Contribution of Working Group I to the Third Assessment Report of the Intergovernmental Panel on Climate Change, edited by: Houghton, J., Ding, Y., Griggs, D., Noguer, M., van der Linden, P., and Xiaosu, D., Cambridge University Press, New York, Chap. 3, 183–237, 2001.
- Reichert, P. and Omlin, M.: On the usefulness of overparameterized ecological models, Ecol. Model., 95, 289–299, 1997.
- Schoups, G. and Vrugt, J. A. and Fenicia, F. and van de Giesen, N. C: Improved numerical implementation of hydrologic models for accurate, efficient, and robust MCMC-based parameter inference, Water Resour. Res., in press, 2010.
- Shirato, Y. and Yokozawa, M.: Acid hydrolysis to partition plant material into decomposable and resistant fractions for use in the Rothamsted carbon model, Soil Biol. Biochem., 38, 812–816, doi:10.1016/j.soilbio.2005.07.008, 2006.
- Skjemstad, J. O., Dalal, R. C., Janik, L. J., and McGowan, J. A.: Changes in chemical nature of soil organic carbon in Vertisols under wheat in south-eastern Queensland, Aust. J. Soil Res., 39, 343–359, doi:10.1071/SR99138, 2001.
- Skjemstad, J. O., Spouncer, L. R., Cowie, B., and Swift, R. S.: Calibration of the Rothamsted carbon turnover model (ROTHC ver.26.3) using measurable soil organic carbon pools, Aust. J. Soil Res., 42, 79–88, doi:10.1071/SR03013, 2004.
- Smith, J. U., Smith, P., Monaghan, R., and MacDonald, A. J.: When is a measured soil organic matter fraction equivalent to a model pool?, Eur. J. Soil Sci., 53, 405–416, doi:10.1046/j.1365-2389.2002.00458.x, 2002.
- Smith, P., Smith, J. U., Powlson, D. S., McGill, W. B., Arah, J. R. M., Chertov, O. G., Coleman, K., Franko, U., Frolking, S., Jenkinson, D. S., Jensen, L. S., Kelly, R. H., Klein-Gunnewiek, H., Komarov, A., Li, C., Molina, J. A. E., Mueller, T., Parton, W. J., Thornley, J. H. M., and Whitmore, A. P.: A comparison of the performance of nine soil organic matter models using datasets from seven long-term experiments, Geoderma, 81,

153-225, 1997.

- Tarnocai, C., Canadell, J. G., Schuur, E. A. G., Kuhry, P., Mazhitova, G., and Zimov, S.: Soil organic carbon pools in the northern circumpolar permafrost region, Global Biogeochem. Cy., 23, GB2023, doi:10.1029/2008GB003327, 2009.
- Vance, E. D., Brookes, P. C., and Jenkinson, D. S.: An extraction method for measuring soil microbial biomass C, Soil Biol. Biochem., 19, 703–707, 1987.
- von Lützow, M., Kögel-Knabner, I., Ekschmitt, K., Flessa, H., Guggenberger, G., Matzner, E., and Marschner, B.: SOM fractionation methods: relevance to functional pools and to stabilization mechanisms, Soil Biol. Biochem., 39, 2183–2207, doi:10.1016/j.soilbio.2007.03.007, 2007.
- Vrugt, J. A., Gupta, H. V., Bastidas, L. A., Bouten, W., and Sorooshian, S.: A Shuffled Complex Evolution Metropolis algorithm for optimization and uncertainty assessment of hydrologic model parameters, Water Resour. Res., 39, 1201, doi:10.1029/2002WR001642, 2003.
- Vrugt, J. A., ter Braak, C. J. F., Clark, M. P., Hyman, J. M., and Robinson, B. A.: Treatment of input uncertainty in hydrologic modeling: Doing hydrology backward with Markov chain Monte Carlo simulation, Water Resour. Res., 44, W00B09, doi:10.1029/2007WR006720, 2008.

- Vrugt, J. A., ter Braak, C. J. F., Diks, C. G. H., Higdon, D., Robinson, B. A., and Hyman, J. M.: Accelerating Markov chain Monte Carlo simulation by differential evolution with self-adaptive randomized subspace sampling, Int. J. Nonlinear Sci., 10, 273–288, 2009.
- Wu, J., Joergensen, R. G., Pommerening, B., Chaussod, R., and Brookes, P. C.: Measurement of soil microbial biomass C by fumigation-extraction – an automated procedure, Soil Biol. Biochem., 22, 1167–1169, 1990.
- Xu, T., White, L., Hui, D., and Luo, Y.: Probabilistic inversion of a terrestrial ecosystem model: Analysis of uncertainty in parameter estimation and model prediction, Global Biogeochem. Cy., 20, GB2007, doi:10.1029/2008GB003327, 2006.
- Zimmermann, M., Leifeld, J., Schmidt, M. W. I., Smith, P., and Fuhrer, J.: Measured soil organic matter fractions can be related to pools in the RothC model, Eur. J. Soil Sci., 58, 658–667, doi:10.1111/j.1365-2389.2006.00855.x, 2007.