Biogeosciences Discuss., 4, 1–11, 2007 www.biogeosciences-discuss.net/4/1/2007/ © Author(s) 2007. This work is licensed under a Creative Commons License.



Biogeosciences Discussions is the access reviewed discussion forum of Biogeosciences

# Algal constraints on the Cenozoic history of atmospheric CO<sub>2</sub>?

J. Henderiks<sup>1</sup> and R. E. M. Rickaby<sup>2</sup>

Received: 7 December 2006 - Accepted: 8 January 2007 - Published: 16 January 2007

Correspondence to: J. Henderiks (jorijntje.henderiks@geo.su.se)

### **BGD**

4, 1-11, 2007

# Algal constraints on palaeo-pCo<sub>2</sub>

J. Henderiks and R. E. M. Rickaby

<sup>&</sup>lt;sup>1</sup>Stockholm University, Department of Geology and Geochemistry, Svante Arrhenius väg 8C, 106 91 Stockholm, Sweden

<sup>&</sup>lt;sup>2</sup>Department of Earth Sciences, Oxford University, Parks Road, Oxford OX1 3PR, UK

### Abstract

An urgent question for future climate, in light of increased burning of fossil fuels, is the temperature sensitivity of the climate system to atmospheric carbon dioxide (pCO<sub>2</sub>). To date, no direct proxy for past levels of pCO<sub>2</sub> exists beyond the reach of the polar ice core records. We propose a new methodology for placing an upper constraint on pCO<sub>2</sub> over the Cenozoic based on the living geological record. Specifically, our premise is that the contrasting calcification tolerance of various extant species of coccolithophore to raised pCO<sub>2</sub> reflects an "evolutionary memory" of past atmospheric composition. The different times of first emergence of each morphospecies allows an upper constraint of past pCO<sub>2</sub> to be placed on Cenozoic timeslices. Further, our hypothesis has implications for the response of marine calcifiers to ocean acidification. Geologically "ancient" species, which have survived large changes in ocean chemistry, are likely more resilient to predicted acidification.

### 1 Introduction

Anthropogenic pCO<sub>2</sub> is absorbed largely by the oceans, causing acidification of the biologically productive surface waters (The Royal Society, 2005; Kleypas et al., 2006). Corals, foraminifera and pteropods decrease their calcification in response to increased acidification (Gattuso et al., 1999; Kleypas et al., 1999; Bijma et al., 1999; Orr et al., 2005). Despite the intracellular nature of coccolithophore calcification, culture experiments confirm that *Emiliania huxleyi* and its close relative *Gephyrocapsa oceanica* also decrease calcification as pCO<sub>2</sub> increases (Riebesell et al., 2000; Zondervan et al., 2001). Decreased calcification is a negative feedback to acidification on the short term (Zondervan et al., 2001) but poses a serious threat to the sensitive ecologic balance. Ultimately, the rate at which populations acclimatise or adapt to changing ocean chemistry will determine the operation of feedback mechanisms on future climate.


Long-term patterns in coccolithophorid evolution and success seem, however, coun-

### **BGD**

4, 1-11, 2007

# Algal constraints on palaeo-pCo<sub>2</sub>

J. Henderiks and R. E. M. Rickaby



terintuitive to this paradigm of low calcification under high pCO<sub>2</sub>. Coccolithophore diversity and abundance peaked during the greenhouse Cretaceous world and have since declined (Bown, 2005). In addition, and by contrast to the tests on *E. huxleyi* and *G. oceanica* (Riebesell et al., 2000; Zondervan et al., 2001), recent acidification experiments testing the environmental tolerance of different extant coccolithophore species reveal that the calcification response is species-specific (Langer et al., 2006). Calcification ability in the species *Coccolithus pelagicus* is unaffected by values of pCO<sub>2</sub> up to at least 920 ppmV, and even though calcification ability declines, coccoliths are still produced up to much higher levels (S. Krug, personal communication). *Calcidiscus leptoporus* shows an "optimum" calcification ability close to modern day pCO<sub>2</sub> (Langer et al., 2006). Species-specific effects must be considered when evaluating whole ecosystem response to elevated pCO<sub>2</sub>. Although representative of few algal strains, these culture results raise a major question: why do different species respond differently to pCO<sub>2</sub>?

### 2 Methodology and Hypothesis

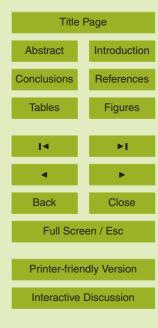
With a geological perspective, the ability of different coccolithophore species to calcify in culture under a range of ocean acidity correlates with likely levels of atmospheric pCO<sub>2</sub> since the emergence of their corresponding morphospecies during the Cenozoic (Fig. 1a). Modern *E. huxleyi* and *G. oceanica* are distinct genetic outliers to most other extant coccolithophore (Fujiwara et al., 1994; Sáez et al., 2003), and group together with other alkenone-producing haptophytes such as the non-coccolith bearing species *Isochrysis galbana*. The morphospecies *E. huxleyi* had a first occurrence ~291-268 ka and has risen to global dominance since 85 ka, while *G. oceanica* evolved at 1.7 Ma (Thierstein et al., 1977; Raffi et al., 2007). In contrast, the morphospecies *Calcidiscus leptoporus* originated at 23 Ma (Knappertsbusch, 2000) and *Coccolithus pelagicus* in the Palaeocene, ~63 Ma (Haq and Lohmann, 1976). At face value, the levels of pCO<sub>2</sub> tolerated in cultures of the different coccolithophorid morphospecies coincide with the

### **BGD**

4, 1-11, 2007

# Algal constraints on palaeo-pCo<sub>2</sub>

J. Henderiks and R. E. M. Rickaby



levels of pCO<sub>2</sub> from proxy reconstructions at the time of their emergence (Pagani et al., 2005; Pearson and Palmer, 2000). This evolutionary view of the culture results places an upper constraint on pCO<sub>2</sub> of at most 920 ppmV (and likely higher) since 63 Ma, and 360 ppmV since 23 Ma. Our novel proxy validates the accuracy of the indirect alkenone proxy for pCO<sub>2</sub> (Pagani et al., 2005), and concurs with an emerging view of different climate sensitivities before and after the marked draw-down of pCO<sub>2</sub> at the early Oligocene (Lowenstein and Demicco, 2006). We predict, with further experiments to push the calcification tolerance of *C. pelagicus* and additional modern representatives of ancient morphospecies, a tight bracketing of palaeo-pCO<sub>2</sub> estimates for the Palaeogene, especially in combination with a fixed minimum early Eocene pCO<sub>2</sub> of 1125 ppmV, as reconstructed by stability fields of sodium carbonates (Fig. 1a; Lowenstein and Demicco, 2006).

### 3 Discussion

Our statement that genetically "older" extant species are able to calcify at higher pCO<sub>2</sub> in these culture experiments, and that this envelope of ability may constrain past pCO<sub>2</sub> estimates, requires detailed consideration.

Which of the carbonate system parameters dictates the calcification ability of different coccolithophore species? To date, this remains unclear. Calcification and photosynthesis are intricately coupled due to the energy requirement for the transport of  $Ca^{2+}$  and  $CO_3^{2-}$  into the coccolithophore cells, and control of intracellular pH. In the culture experiments, as in the modern ocean, the carbonate saturation state and pH are inversely proportional to  $pCO_2$ , with coherence between lower energetic requirement for calcification at high saturation and pH, and lower photosynthetic energy available from low  $pCO_2$ . Rather than a calcification dependency on saturation state, pH or  $[CO_3^{2-}]$  alone, the critical factor determining the calcification tolerance of different species may be the photosynthetic capacity to harvest energy from  $CO_2$ . In the geological past, carbonate saturation state and  $pCO_2$  were likely decoupled (Tyrrell and Zeebe, 2004).

### **BGD**

4, 1-11, 2007

# Algal constraints on palaeo-pCo<sub>2</sub>

J. Henderiks and R. E. M. Rickaby



But in culture, *C. pelagicus* tolerates conditions (Krug pers. comm.) beyond the limit of modern surface waters (Orr et al., 2005) and indicative of a different past carbonate system or pH.

Is evolutionary capability preserved without degradation? The modern species Cru-5 ciplacolithus neohelis produces coccoliths that are highly similar to its Palaeogene counterpart, and persistently secretes low Mq-calcite in the high Mq/Ca modern ocean and in culture manipulations (Stanley et al., 2005). This evidence implies that calcification ability can be determined, in an "ancient" species, by the chemical composition of seawater at the time of origin and conserved for many millions of years. The preservation of calcification tolerance may occur through genetic redundancy (Wagner, 1999), variance in genetic expression or ecological generalism versus specialism (Richmond et al., 2005). Our proposed evolutionary perspective requires that the coupled photosynthetic and calcification potential of the various taxa is optimised for ocean carbonate chemistry at their time of origin and has been locked into genetic make-up since pCO<sub>2</sub> declined. Currently, little is known about genetic controls on calcification (e.g. Marsh, 2003; Nguyen et al., 2005), or the detailed photosynthetic mechanism of coccolithophores. Cells optimise their photosynthesis by increasing surface area to volume, maximizing light acquisition, increasing Rubisco specificity (Tortell, 2000), and carbon concentrating mechanisms (Giordano et al., 2005). Coupling of calcification with species-specific Rubisco specificity provides a tangible means to preserve the CO<sub>2</sub>/O<sub>2</sub> composition at the time of origin of photosynthetic phyla (Giordano et al., 2005; Tcherkez et al., 2006).

Using cell size as an indicator of photosynthetic capacity, today, *E. huxleyi* stands out as one of the smallest coccolithophores alive, and is best adapted to low pCO<sub>2</sub> values, whereas *C. pelagicus* represents one of the largest. Further, the morphological template and the mean coccolith size, linearly related to cell size, have remained largely constant for *Coccolithus* during the Cenozoic decline of pCO<sub>2</sub> (Fig. 1b; Henderiks, unpublished data<sup>1</sup>). In contrast, the Cenozoic ancestors of *Gephyrocapsa* and *Emiliania*,


### **BGD**

4, 1-11, 2007

# Algal constraints on palaeo-pCo<sub>2</sub>

J. Henderiks and R. E. M. Rickaby

Title Page



<sup>&</sup>lt;sup>1</sup>Coccolith morphometric data on 99 deep-sea sediment samples, ranging in age 2.2 ka-

within the *Reticulofenestra* genus, have greatly varied in coccolith size, with largest morphospecies (14–20  $\mu$ m) occurring during the late Eocene (Backman and Hermelin, 1986). The presence of large, heavily calcified *C. pelagicus* since the Palaeogene, and recent origination of small, lightly calcified *E. huxleyi* corroborates our hypothesis that the photosynthetic potential or calcification ability is set by the conditions at the time of emergence and can be preserved over millions of years despite large changes in pCO<sub>2</sub>. Indeed the preservation of *C. pelagicus*' calcification ability may be enhanced because this species prefers a high pCO<sub>2</sub> niche. *C. pelagicus* prevailed in Palaeocene equatorial regions (Haq and Lohmann, 1977), and was only restricted to high pCO<sub>2</sub> subpolar and upwelling niches since the late Pliocene (Sato et al., 2004).

### 4 Concluding remarks

A direction for future research is to diversify, with more ancient species, investigation into calcification and photosynthesis under a range of ocean carbonate conditions, nutrient levels and temperatures. Nonetheless, our ideas have implications for the future ocean. With fossil fuel burning and a predicted decrease in pH of  $\sim$ 0.3 over the next 100 years (The Royal Society, 2005), the larger species will likely have an advantage over the now prosperous *E. huxleyi*, as the carbonate system of the ocean reverses towards the acidity of the past. *C. pelagicus* has weathered large and abrupt changes in conditions in the geological past, e.g. the Palaeocene-Eocene thermal maximum (Gibbs et al., 2006), with no apparent impact on physiology, but the adaptive speed of newcomer *E. huxleyi* may not suffice. If anything, large coccolithophores will be more successful calcifiers, and could act to release  $CO_2$  to the atmosphere with positive feedback on global warming.

57.3 Ma. Mean coccolith size was determined from 100-200 individual coccolith measurements per sample using 4 replicate sprayed slides under polarised light microscopy (Henderiks and Törner, 2006)

### **BGD**

4, 1-11, 2007

# Algal constraints on palaeo-pCo<sub>2</sub>

J. Henderiks and R. E. M. Rickaby



Acknowledgements. We are grateful to S. Krug for sharing his unpublished data with us and informing our hypothesis. We would like to thank M. Lachmann, P. Westbroek, F. Morel and P. Falkowski for all their help with discussion and development of the ideas presented here.

### References

30

- Backman, J. and Hermelin, J. O. R.: Morphometry of the Eocene nannofossil *Reticulofenestra umbilicus* lineage and its biochronological consequences, Palaeogeogr., Palaeoclim., Palaeoecol., 57, 103–116, 1986.
  - Bijma, J., Spero, H. J., and Lea, D. W.: Reassessing foraminiferal stable isotope geochemistry: Impact of the oceanic carbonate system (experimental results), in: Use of Proxies in Paleoceanography: Examples from the South Atlantic, edited by: Fischer, G. and Wefer, G., 489–512, Springer-Verlag, Berlin Heidelberg, 1999.
  - Bown, P.: Calcareous nannoplankton evolution: a tale of two oceans, Micropaleontology, 51, 299–308, 2005.
  - Fujiwara, S., Sawada, M., and Someya, J.: Molecular phylogenetic analysis of rbcL in the Prymnesiophyta, J. Phycology, 30, 863–871, 1994.
  - Gattuso, J.-P., Allemand, D., and Frankignoulle, M.: Photosynthesis and calcification at cellular, organismal and community levels in coral reefs: a review on interactions and control by carbonate chemistry, Am. Zoologist, 39, 160–183, 1999.
  - Gibbs, S., Bralower, T. J., Bown, P. R., Zachos, J. C., and Bybell, L. M.: Shelf and open-ocean calcareous phytoplankton assemblages across the Paleocene-Eocene Thermal Maximum: Implications for global productivity gradients, Geology, 34, 233–236, 2006.
  - Giordano, M., Beardall, J., and Raven, J. A.: CO<sub>2</sub> concentrating mechanisms in algae: Mechanisms, environmental modulation, and evolution, Annu. Rev. Plant Biol., 56, 99–131, 2005.
  - Haq, B. U. and Lohmann, G. P.: Early Cenozoic calcareous nannoplankton biogeography of the Atlantic Ocean, Mar. Micropaleontology, 1, 119–194, 1976.
  - Henderiks, J. and Törner, A.: Reproducibility of coccolith morphometry: Evaluation of spraying and smear slide preparation techniques, Mar. Micropaleontology, 58, 207–218, 2006.
  - Kleypas, J. A., Buddemeier, R. W., Archer, D., Gattuso, J.-P., Langdon, C., and Opdyke, B. N.: Geochemical consequences of increased atmospheric carbon dioxide on coral reefs, Science, 284, 118–120, 1999.

### **BGD**

4, 1–11, 2007

# Algal constraints on palaeo-pCo<sub>2</sub>

J. Henderiks and R. E. M. Rickaby

Title Page Introduction Abstract Conclusions References **Tables Figures ▶**I Back Close Full Screen / Esc Printer-friendly Version Interactive Discussion

- Kleypas, J. A., Feely, R. A., Fabry, V. J., Langdon, C., Sabine, C. L., and Robbins, L. L.: Impacts of Ocean Acidification on Coral Reefs and Other Marine Calcifiers: A Guide for Future Research, 88 pp., sponsored by NSF, NOAA, and the U.S. Geological Survey, St. Petersburg, USA, 2006.
- <sup>5</sup> Knappertsbusch, M.: Morphologic evolution of the coccolithophorid *Calcidiscus leptoporus* from the Early Miocene to Recent, J. Paleontology, 74, 712–730, 2000.
  - Langer, G., Geisen, M., Baumann, K.-H., Kls, J., Riebesell, U., Thoms, S., and Young, J. R.: Species specific responses of calcifying algae to changing seawater carbonate chemistry, Geochem., Geophys., Geosyst., 7, Q09006, doi:10.1029/2005001227, 2006.
- Lowenstein, T. K. and Demicco, R. V.: Elevated Eocene atmospheric CO<sub>2</sub> and its subsequent decline, Science, 313, 1928, 2006.
  - Marsh, M. E.: Regulation of CaCO<sub>3</sub> formation in coccolithophores, Comparative Biochemistry and Physiology Part B 136, 743–754, 2003.
  - Nguyen, B., Bowers, R. M., Wahlund, T. M., and Read, B. A.: Suppressive subtractive hybridization of and differences in gene expression content of calcifying and noncalcifying cultures of *Emiliania huxleyi* strain 1516, Appl. Environ. Microbiol., 71, 2564–2575, 2005.
  - Orr, J. C., Fabry, V. J., Aumont, O., Bopp, L., Doney, S. C., Feely, R. A., Gnanadesikan, A., Gruber, N., Ishida, A., Joos, F., Key, R. M., Lindsay, K., Maier-Reimer, E., Matear, R., Monfray, P., Mouchet, A., Najjar, R. G., Plattner, G.-K., Rodgers, K. B., Sabine, C. L., Sarmiento, J. L., Schlitzer, R., Slater, R. D., Totterdell, I. J., Weirig, M.-F., Yamanaka, Y., and Yool, A.: Anthropogenic ocean acidification over the twenty-first century and its impact on calcifying organisms, Nature, 437, 681–686, 2005.
  - Pagani, M., Zachos, J. C., Freeman, K. H., Tripple, B., and Bohaty, S.: Marked decline in atmospheric carbon dioxide concentrations during the Paleogene, Science, 309, 600–603, 2005.
  - Pearson, P. N. and Palmer, M. R.: Atmospheric carbon dioxide concentrations over the past 60 million years, Nature 406, 695–699 2000.
  - Raffi, I., Backman, J., Fornaciari, E., Pälike, H., Rio, D., Lourens, L., and Hilgen, F.: A review of calcareous nannofossil astrobiochronology encompassing the past 25 million years, Quat. Sci. Rev., doi:10.1016/j.quascirev.2006.07.007, in press, 2007.
  - Richmond, C. E., Breitburg, D. L., and Rose, K. A.: The role of environmental generalist species in ecosystem function, Ecol. Model., 188, 279–295, 2005.
  - Riebesell, U., Zondervan, I., Rost, B., Tortell, P. D., Zeebe, R. E., and Morel, F. M. M.: Reduced

### **BGD**

4, 1-11, 2007

# Algal constraints on palaeo-pCo<sub>2</sub>

J. Henderiks and R. E. M. Rickaby



- calcification of marine plankton in response to increased atmospheric CO<sub>2</sub>, Nature, 407, 364–367, 2000.
- Sáez, A. G., Probert, I., Geisen, M., Quinn, P., Young, J., and Medlin, L. K.: Pseudo-cryptic speciation in coccolithophores, PNAS, 100, 7163–7168, 2003.
- Sato, T., Yuguchi, S., Takayama, T., and Kameo, K.: Drastic change in the geographical distribution of the cold-water nannofossil *Coccolithus pelagicus* (Wallich) Schiller at 2.74 Ma in the late Pliocene, with special reference to glaciation in the Arctic Ocean, Mar. Micropaleontol., 52, 181–193, 2004.
  - Stanley, S. M., Ries, J. B., and Hardie, L. A.: Seawater chemistry and coccolithophore population growth, and the origin of Cretaceous chalk, Geology, 33, 593–596, 2005.
  - Tcherkez, G. G. B., Farquhar, G. D., and Andrews, T. J.: Despite slow catalysis and confused substrate specificity, all ribulose biphosphate carboxylases may be nearly perfectly optimized, PNAS, 103, 7246–7251, 2006.
  - The Royal Society: Ocean acidification due to increasing atmospheric carbon dioxide, Policy Document 12/05, 60 pp., 2005.
  - Thierstein, H. R., Geitzenauer, K. R., Molfino, B., and Shackleton, N. J.: Global synchroneity of late Quaternary coccolith datum levels: Validation by oxygen isotopes, Geology, 5, 400–404, 1977.
  - Tortell, P. D.: Evolutionary and ecological perspectives on carbon acquisition in phytoplankton, Limnol. Oceanogr., 45, 744–750, 2000.

20

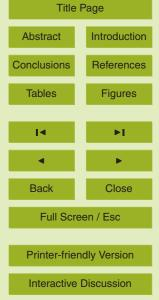
- Tyrrell, T. and Zeebe, R. E.: History of carbonate ion concentration over the last 100 million years, Geochim. Cosmochim. Acta, 68, 3521–3530, 2004.
- Wagner, A.: Redundant gene functions and natural selection, J. Evolutionary Biol., 12, 1–16, 1999.
- Zondervan, I., Zeebe, R. E., Rost, B., and Riebesell, U.: Decreasing marine biogenic calcification: A negative feedback on rising atmospheric pCO<sub>2</sub>, Global Biogeochem. Cycles, 15, 507–516, doi:10.1029/2000GB001321, 2001.

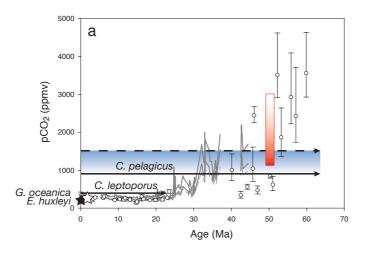
### **BGD**

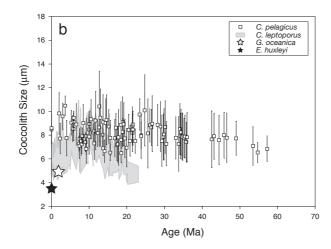
4, 1-11, 2007

# Algal constraints on palaeo-pCo<sub>2</sub>

J. Henderiks and R. E. M. Rickaby







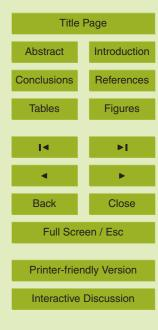
**Fig. 1.** 

### **BGD**

4, 1-11, 2007

# Algal constraints on palaeo-pCo<sub>2</sub>

J. Henderiks and R. E. M. Rickaby



# **Fig. 1. (a)** At face value, the levels of pCO<sub>2</sub> tolerated by different coccolithophore species for calcification in culture experiments (Riebesell et al., 2000; Langer et al., 2006) coincide with levels of pCO<sub>2</sub> from marine proxy reconstructions, based on alkenones (solid and dashed lines; Pagani et al., 2005) and boron isotopes in planktic foraminifera (open circles; Pearson and Palmer, 2000), at the time of emergence of each respective morphospecies; marked by a star for *E. huxleyi* (291–268 ka; closed star) and *G. oceanica* (1.7 Ma; open star), and solid arrows for *C. leptoporus* (23 Ma) and *C. pelagicus* (~63 Ma). The upper pCO<sub>2</sub> tolerance range for *C. pelagicus* is indicated by the blue box with a solid arrow at the maximum pCO<sub>2</sub> at which its calcification remains unaffected (Langer et al., 2006), and dashed arrow showing the potential for this species to determine the Palaeogene maximum pCO<sub>2</sub>. The red box depicts the pCO<sub>2</sub> range in which the sodium carbonate nahcolite precipitates (Lowenstein and Demicco, 2006), fixing minimum early Eocene pCO<sub>2</sub> at 1125 ppmV.

**(b)** Mean coccolith size, a proxy for coccolithophore cell size, has remained largely constant for *Coccolithus* during the Cenozoic decline of  $pCO_2$  (open squares  $\pm 1$  stdev; Henderiks, unpubl. data), and for *Calcidiscus* (grey envelope  $\pm 1$  stdev; Knappertsbusch, 2000) since the Miocene. Both genera are significantly larger than *E. huxleyi* (closed star), which stands out as one of the smallest, but most prolific calcifying coccolithophore alive today and represents the youngest evolutionary addition (291–268 ka) to the fossil record of calcifying haptophytes.

### **BGD**

4, 1-11, 2007

# Algal constraints on palaeo-pCo<sub>2</sub>

J. Henderiks and R. E. M. Rickaby

