Biogeosciences Discuss., 9, 13085–13133, 2012 www.biogeosciences-discuss.net/9/13085/2012/ doi:10.5194/bgd-9-13085-2012 © Author(s) 2012. CC Attribution 3.0 License.



This discussion paper is/has been under review for the journal Biogeosciences (BG). Please refer to the corresponding final paper in BG if available.

# Storage and stability of organic carbon in soils as related to depth, occlusion within aggregates, and attachment to minerals

M. Schrumpf<sup>1</sup>, K. Kaiser<sup>2</sup>, G. Guggenberger<sup>3</sup>, T. Persson<sup>4</sup>, I. Kögel-Knabner<sup>5</sup>, and E.-D. Schulze<sup>1</sup>

<sup>1</sup>Max Planck Institute for Biogeochemistry, Hans-Knöll-Straße 10, 07745 Jena, Germany <sup>2</sup>Soil Sciences, Martin Luther University Halle-Wittenberg, Weidenplan 14, 06108 Halle, Germany

<sup>3</sup>Institute of Soil Science, Leibniz Universität Hannover, Herrenhäuser Straße 2, 30419 Hannover, Germany

<sup>4</sup>Department of Ecology, Swedish University of Agricultural Sciences, Box 7044, 750 07 Uppsala, Sweden

<sup>5</sup>Chair of Soil Science, Technische Universität München, Department for Ecology and Ecosystem Management, Emil-Ramann-Straße 2, 85354 Freising, Germany

Received: 2 August 2012 - Accepted: 30 August 2012 - Published: 21 September 2012

Correspondence to: M. Schrumpf (mschrumpf@bgc-jena.mpg.de)

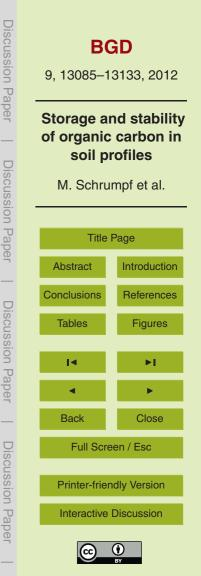
Published by Copernicus Publications on behalf of the European Geosciences Union.

Discussion Pa	BGD 9, 13085–13133, 2012 Storage and stability of organic carbon in soil profiles M. Schrumpf et al.	
ner   Discus		
sion Pa		
Der	Abstract	Introduction
_	Conclusions	References
	Tables	Figures
	I	►I.
aner	•	•
_	Back	Close
	Full Screen / Esc Printer-friendly Version Interactive Discussion	
ssion		
Paper		

#### Abstract

Conceptual models suggest that stability and age of organic carbon (OC) in soil depends on the source of plant litter, occlusion within aggregates, incorporation in organomineral complexes, and location within the soil profile. Various tools like density frac-

- tionation, mineralization experiments, and radiocarbon analyses have been used to study the importance of these mechanisms. We systematically apply them to a range of European soils to test whether general controls emerge even for soils that vary in vegetation, soil types, parent material, and land use. At each of the 12 study sites, 10 soil cores were sampled in 10 cm depth intervals to 60 cm depth and subjected to density separation. Bulk soil samples and density fractions (free light fractions fLF, occluded light fractions oLF, heavy fractions HF) were analysed for OC, total nitrogen (TN), δ<sup>13</sup>C, and Δ<sup>14</sup>C. Bulk samples were also incubated to determine mineralizable OC.
- Declining OC-normalized CO<sub>2</sub> release and increasing age with soil depth confirm <sup>15</sup> greater stability of OC in subsoils across sites. Depth profiles of LF-OC matched those of roots, which in turn reflect plant functional types in soil profiles not subject to ploughing. Modern  $\Delta^{14}$ C signatures and positive correlation between mineralizable C and fLF-OC indicate the fLF is an easily available energy and nutrient source for subsurface microbes. Fossil C derived from the geogenic parent material affected the age of
- <sup>20</sup> OC especially in the LF at three study sites. The overall importance of OC stabilization by binding to minerals was demonstrated by declining OC-normalized CO<sub>2</sub> release rates with increasing contributions of HF-OC to bulk soil OC and the low  $\Delta^{14}$ C values of HF-OC. The stability of HF-OC was greater in subsoils than in topsoils; nevertheless, a portion of HF-OC was active throughout the profile. The decrease in  $\Delta^{14}$ C (increase
- <sup>25</sup> in age) of HF-OC with soil depth was related to soil pH as well as to dissolved OC fluxes. This indicates that dissolved OC translocation contributes to the formation of subsoil HF-OC and shapes the  $\Delta^{14}$ C profiles. While quantitatively less important than OC in the HF, consistent older ages of oLF-OC than fLF-OC indicate that occlusion of




LF-OC in aggregates also contributes to OC stability in subsoils. Overall, our results showed that association with minerals is the most important factor in stabilization of OC in soils.

#### 1 Introduction

<sup>5</sup> The response of soil organic matter (OM) to environmental changes is determined by mechanisms regulating its turnover at different spatial and temporal scales. Early research evidenced that not all organic carbon (OC) in soils is similarly decomposable and that modelling its dynamics requires considering more than one OM pool (Gärdenäs et al., 2011). Many soil models are based on the idea of OC stability and turnover being determined by the complexity of organic molecular structures. However, because all OM in soil is potentially degradable and chemically labile organic compounds can have old <sup>14</sup>C ages, the concept of chemical recalcitrance has been challenged and more emphasis given to spatial separation of substrates and decomposers, stabilization of OC through association with minerals, and soil environmental 15 constraints (Marschner et al., 2008; Schmidt et al., 2011; Fontaine et al., 2007; Dungait et al., 2012).

Density fractionation, which separates organic debris residing inside and outside aggregates (light fraction, LF) from OM bound to minerals (heavy fraction, HF), provides one method to study physical or physicochemical stabilization mechanisms (Golchin et al., 1994; Six et al., 1998; Sohi et al., 2001, 2005). Organic carbon in the LF basically

- et al., 1994; Six et al., 1998; Sohi et al., 2001, 2005). Organic carbon in the LF basically consists of plant and animal residues at different stages of decomposition, while larger contributions of microbial residues are observed in HF-OC (Gregorich et al., 2006; Wagai et al., 2009; Golchin et al., 1994; Poirier et al., 2005; Kögel-Knabner et al., 2008). LF-OC released from soil upon disruption of aggregates (occluded light fraction, oLF)
- <sup>25</sup> often has an intermediate age and decomposition stage between the physically unprotected free LF (fLF) and the stronger protected HF, but sometimes, oLF-OC can be even older than HF-OC (Wagai et al., 2009; Golchin et al., 1994; Poirier et al., 2005).



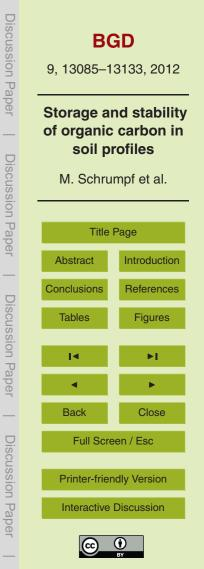
Above- and belowground plant litter input is the main source of OC in the LF (Gregorich et al., 2006). But recent studies indicate that roots are more important for soil OC storage than aboveground litter (Schmidt et al., 2011). Organic carbon storage in the HF is controlled by the availability and nature of binding sites at mineral surfaces.

- Iron (Fe) and Al hydrous oxides rather than other clay-sized particles were shown to be good predictors for HF-OC, especially in acid forest soils (Kögel-Knabner et al., 2008; Mikutta et al., 2006; Kaiser et al., 2002). Compounds contributing to HF-OC formation can be direct decomposition products of LF-OC (Sanaullah et al., 2011), or dissolved OC (DOC) from the percolating soil solution (Kalbitz and Kaiser, 2008). Modeled estimates of the contribution of DOC to subsoil OC are highly variable and mostly limited to forest soils (Sanderman and Amundson, 2008; Kalbitz and Kaiser, 2008; Michalzik
- to forest soils (Sanderman and Amundson, 2008; Kalbitz and Kaiser, 2008; Michalzik et al., 2003).

Most evidence for the different stability of OC in density fractions comes from stable isotope ( $\delta^{13}$ C) and radiocarbon analyses, with the HF usually having the oldest <sup>15</sup> OC (Trumbore, 1993, 2009; Kögel-Knabner et al., 2008). However, studies following the incorporation of "bomb" produced <sup>14</sup>C, or determining the <sup>14</sup>C age of residues after oxidation or acid hydrolysis of the HF demonstrate that the bulk HF-OC is itself a mixture of younger and older components (Tan et al., 2007; Swanston et al., 2005; Kögel-Knabner et al., 2008; Trumbore, 1993).

Only a few studies relate OC in soil fractions to stability by combining density separation with mineralization experiments. Alvarez and Alvarez (2000), Janzen et al. (1992) and Hassink (1995) observed that microbial biomass and in vitro mineralization rates were positively correlated to LF-OC at grassland and cropland sites when pooling topsoil and subsoil layers. In contrast, Swanston et al. (2002) observed for forest topsoil layers that the decomposability of LF-OC was not different from that of HF-OC when incubating density fractions separately and normalizing mineralization rates to OC in

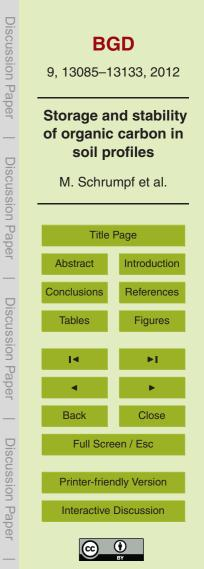
the fractions. Crow et al. (2007) found similar specific decomposition rates for LF and HF-OC in a coniferous, but not a deciduous forest topsoil. They also pointed at methodological problems associated with the incubation of separated density fractions. None



of the studies relating density fractions with soil incubations analysed topsoil and subsoil layers separately.

Consideration of entire soil profiles is required to understand the processes controlling soil carbon storage and how vulnerable SOM is to environmental change. Subsoils

- <sup>5</sup> contain a large fraction of total OC stocks and are sensitive, for example, to land use changes (Harrison et al., 2003; Don et al., 2009; Rumpel and Kögel-Knabner, 2011). Turnover of topsoil and subsoil OC is probably controlled by different mechanisms, as reflected in ongoing debate as to whether subsoil mineralization rates are limited by energy (Fontaine et al., 2007), nutrients (Fierer et al., 2003), or the physical separation between substrate and decemperators (Selemá et al., 2000). The few studies of dependence of the substrate and decemperators.
- between substrate and decomposers (Salomé et al., 2009). The few studies of density fractions over the entire soil profile show declining contributions of LF-OC to total OC with soil depth (Kögel-Knabner et al., 2008; John et al., 2005). Strongly increasing carbon ages, especially of HF-OC, with soil depth were assumed to be due to greater stability of HF-OC at depth (Kögel-Knabner et al., 2008) and can reflect differences in physicochemical protection between topsoil and subsoil layers. However, observed
- <sup>14</sup>C-depth profiles may also be explained by downward mixing and sorption of aged dissolved OC (DOC) to subsoil layers as suggested by Kaiser and Kalbitz (2012). As most studies on soil OC stability were restricted to topsoil layers, our understanding of subsoil OC is still limited (Rumpel and Kögel-Knabner, 2011).
- In summary, density fractionation separates OC into functional meaningful fractions. As density separation is time-consuming, most studies were restricted to a small number of sites and to topsoil layers. In order to overcome those limitations, we conducted a large scale study of entire soil profiles to determine controls of soil OC stability and storage that hold across different soil types, soil depths, vegetation, and land use types.
- <sup>25</sup> We aimed at verifying conceptual models that emphasize (1) the importance of root litter, DOC, and pedogenic Fe and Al oxides for OC amounts and depth profiles in the LF and the HF, (2) the rapid turnover of physically unprotected low density plant residues, and reduced decomposability of OC occluded in aggregates and in association with minerals, and (3) the relevance of soil depth for OC stability. Multiple replicates



per site were analysed to quantify the importance of small-scale spatial variability for the OM fractions. Two independent measures were applied to determine OC stability: laboratory incubations, providing potential carbon (C) mineralization rates, and <sup>14</sup>C analyses as an indicator of OC turnover under field conditions. Our data set vastly sexpands available information on the spatial and depth-dependent variation of OC in density fractions, <sup>14</sup>C in density fractions, and mineralization-based measures of soil OC turnover.


#### 2 Materials and methods

#### 2.1 Soil sampling and sample treatment

<sup>10</sup> The twelve study sites were selected from the 52 main sites of the CarboEurope IP project (http://www.carboeurope.org/) to give geographical spread, equal numbers of different land use types, and to assure reliable long-term eddy covariance measurements. The latter was required since these sites are part of a long-term soil monitoring program (Schrumpf et al., 2011). Details on location, soil type, bulk densities, stone content, climate, land use, and total C stocks of the study sites are given in Table S1 and Schrumpf et al. (2011).

Soil samples were collected in 2004. Deciduous forest sites (Hainich, Germany; Hesse, France; Sorø, Denmark), and coniferous forest sites (Norunda, Sweden; Le Bray, France; Wetzstein, Germany) were sampled from March to December, grassland sites (Laqueuille, France; Easter Bush, UK; Bugac, Hungary) from April to June; and arable soils (Carlow, Ireland; Grignon, France; Gebesee, Germany) in August and September, after harvest. Gebesee and Grignon sites were tilled before soil sampling but Carlow not. At all sites, except for Wetzstein and Norunda, 10 soil cores (8.7 cm diameter, 60 cm length) were randomly selected out of 100 extracted soil cores per site

(Schrumpf et al., 2011). Soil cores were divided into seven depth increments: 0–5, 5–
 10, 10–20, 20–30, 30–40, 40–50, and 50–60 cm. At the stone-rich sites Wetzstein and



Norunda, samples from 10 soil monoliths (25 cm edge length) were selected. At Wetzstein, three mineral soil layers were sampled: 0–10, 10–30, and 30–50 cm. Soils at Norunda were collected to a depth of 10 cm in two segments (0–5, 5–10 cm). A smaller auger (3 cm diameter) was used to extend the sampling depth to 40 cm with three replicates per site. These subsoil samples could not be used for bulk density determinations, so C stocks were only calculated for the upper soil layers at Norunda. Organic

nations, so C stocks were only calculated for the upper soil layers at Norunda. Organic surface layers were collected at the forest sites by horizon (Oi, Oe, Oa), using a metal frame of 25 cm side length prior to mineral soil sampling.

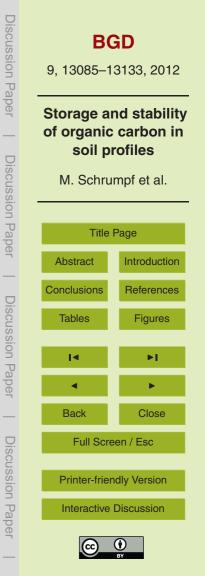
Coarse roots (diameter > 1 mm) and gravel/stones (> 4 mm) were removed from field <sup>10</sup> moist samples in the laboratory before separating a subsample for mineralization experiments. After drying the remaining soil material at 40 °C, another subsample was taken for density fractionation, then the rest of the samples was sieved to < 2 mm. Roots were dried at 70 °C and their weight determined.

#### 2.2 Mineralization rates

5

Field moist subsamples of organic layers and mineral soils to a depth of 30 cm (corresponding to 16 and 100 g dry weight, respectively) were placed in plastic containers (50 cm<sup>2</sup> surface area, 466 cm<sup>3</sup> volume) fitted with a lid with a 5 mm diameter aperture for gas exchange. These soil microcosms were incubated at 15 °C for 20 days. The soil moisture level was set to 60 % of the water holding capacity, either by addition of distilled water or by letting them dry up to the appropriate water content.

To determine C mineralization in the soil sample, the container lid was periodically replaced with an airtight lid with a rubber septum. Background gas samples were taken after 15 min from the headspace with a syringe and injected into a gas chromatograph (HP 5890, Hewlett Packard Company, Avondale, PA, USA). Measurements were repeated when an appropriate amount of CO<sub>2</sub> had accumulated, from 2 h (humus) to about 5 h (mineral soil), depending on the respiration rate. The mass of C evolved per container and hour was calculated according to Perrson et al. (1989) and Perrson and



 $CO_2$  measurements were performed once a week after the starting day, and the mean  $CO_2$  evolution rate per day was based on cumulative estimates up to day 20. Mineralization rate was given as  $gCO_2$ -C (gdry weight)<sup>-1</sup> d<sup>-1</sup> or as a  $CO_2$ -C (gC)<sup>-1</sup> d<sup>-1</sup>. Because roots and mycorrhizal mycelia were partly removed by sieving, and since there was a delay of 3 weeks between sampling and start of incubation, we considered the estimated C mineralization to be of heterotrophic and not autotrophic origin.

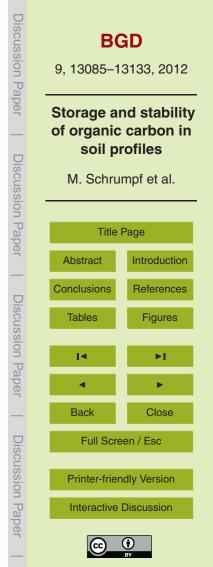
#### 2.3 Density fractionation

5

Density fractionation was carried out for 720 samples, with two analytical replicates per sample. The fractionation was performed following ideas of Golchin et al. (1994) and Sohi et al. (2001), using sodium polytungstate (SPT, C and N poor, Tungsten Compounds, Grub am Forst, Germany) solution of 1.6 g cm<sup>-3</sup> density.

Twenty five g of soil were placed into 750 ml centrifugation bottles and 125 ml SPT solution was added. Bottles were gently shaken by hand to release the free light fraction (fLF-OM). Suspensions were allowed to settle for one hour, and then centrifuged at

- <sup>15</sup> 5500 g for 30 min. The floating fLF was decanted onto glass fibre filters (GF 6, Whatman GmbH, Dassel, Germany) and filtered under vacuum. The SPT solution was placed back into the centrifugation bottles after adjustment of density. The occluded LF (oLF) was obtained by treating the samples with ultrasound. Tests were performed for each site to determine the sonication energy required for complete aggregate disruption by
- <sup>20</sup> observing the effects of stepwise increase of sonication energy (Schmidt et al., 1999; Wander, 2004; Cerli et al., 2012). Complete disruption of aggregates was assumed when no further occluded OC was released at the next sonication step and no aggregates were visible any more. OC concentrations of the oLF, visible plant debris still adhering to mineral particles in the HF, and scanning electron imaging were used as
- <sup>25</sup> indicators for the full separation of oLF and HF-OC (results not shown). Calorimetrical calibration of the sonicator (Bandelin GmbH, Berlin, Germany) according to Schmidt et al. (1999) was performed to provide an estimate for the energy applied. Energy input of 100 Jml<sup>-1</sup> was sufficient for sandy soils (Bugac, Bordeaux), and between 300 and



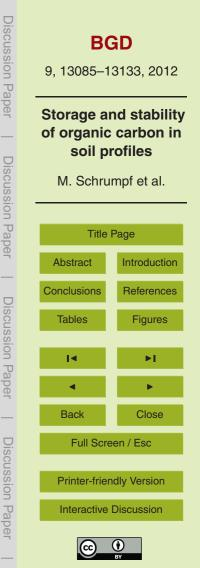
 $450 \text{ Jml}^{-1}$  for most other soils. For the clay-rich Hainich soil, the energy input had to be raised to up to 900 Jml<sup>-1</sup>. After sonication, samples were allowed to stand for one hour, and then centrifuged at 5500 g for 30 min. The floating oLF was collected on a glass fibre filter as described above. The fLF and oLF fractions were washed with deion-<sup>5</sup> ized water to remove SPT until the conductivity of the rinsing solution was < 50 µS. The settled heavy fraction (HF) was washed with deionised water to remove SPT until electrical conductivity was < 200 µS for soils containing carbonates (steady dissolution

- of carbonates maintained the electrical conductivity at that level) and < 50 μS for all other soils. The SPT collected from the filtration of the light fractions (fLF, oLF) was</li>
  cleaned and recycled as described by Six et al. (1999) to avoid transfer of C and N between samples. Light fractions were dried at 40 °C and subsequently ground in an
- agate mortar. The HF were freeze dried, sieved to < 2 mm and ground with a ball mill. Fractionation of samples from the andic soils at Laqueuille was performed on fieldmoist samples to avoid the occlusion of fLF material within aggregates forming during
- <sup>15</sup> drying. The density of the applied SPT solution was adapted to the samples' water content to achieve a final solution density of 1.6 g cm<sup>-3</sup>.

#### 2.4 Analyses of bulk soil samples and density fractions

Total C and N in < 2 mm soil separates and density fractions were determined by dry combustion (VarioMax CH analyser for bulk samples and heavy fractions; Vario EL for

- <sup>20</sup> light fractions; both Elementar Analysensysteme GmbH, Hanau, Germany). At the sites Hainich, Gebesee and Carlow, the carbonate C of bulk samples was determined after dry combustion of the samples in a muffle furnace at 450 °C for 16 h. Carbonate C of bulk soil samples of the sites Bugac and Sorø, of heavy fractions of the sites Hainich, Gebesee, Carlow, Bugac and Sorø was analysed by determining the evolution of CO<sub>2</sub>
- <sup>25</sup> upon treatment with phosphoric acid (C-MAT 550, Ströhlein GmbH, Viersen, Germany). Concentrations of OC were calculated as difference between total and inorganic C. Stocks of OC and TN were calculated based on the fine earth mass per area for each



sample (Schrumpf et al., 2011). For  $\delta^{13}$ C analyses, ground samples were weighted into tin capsules, and combusted in an oxygen stream using an elemental analyser (NA 1110, CE Instruments, Milan, Italy). Samples having carbonates were treated with sulphuric acid inside the capsules, and dried at 60 °C before combustion. Evolved CO<sub>2</sub> was analysed using an isotope ratio mass spectrometer (IRMS; Delta C or DELTA+XL, Thermo Finnigan MAT, Bremen, Germany). Isotope ratios are given as  $\delta^{13}$ C in per mille (‰) relative to the international reference standard v-PDB using NBS19 (Werner and Brand, 2001).


Three to five replicates of three soil depths (0-5, 10-20, 30-40 cm) were analysed for <sup>14</sup>C of all sites except for Le Bray; these samples were lost during postal trans-10 fer. For sites where density fractions showed no contribution of fossil C, corresponding bulk samples were also analysed. Sample preparation and analyses were performed at the <sup>14</sup>C laboratory at Jena, Germany (Steinhof et al., 2004). Samples were weighed into tin capsules and combusted in an elemental analyser. Samples containing carbonate were decalcified prior to combustion (as for  $\delta^{13}$ C analyses described above). The 15 evolved CO<sub>2</sub> was transferred into a glass tube cooled by liquid nitrogen and containing

an iron catalyst. Reduction of CO<sub>2</sub> to graphite was carried out at 600 °C under hydrogen gas atmosphere. The graphite was analysed by <sup>14</sup>C AMS (3MV Tandetron 4130 AMS <sup>14</sup>C system: High Voltage Engineering Europe, HVEE, The Netherlands). <sup>14</sup>C is given in per mille (‰)  $\Delta^{14}$ C, which is the relative difference in activity with respect to 20 a standard (oxalic acid standard NBS SRM 4990C), after normalization to  $\delta^{13}$ C (fractionation correction) and correction for decay between 1950 and analyses in 2009 and

25

2010.

Soil pH was measured in the supernatant after shaking a soil-distilled water suspension (1:1 by volume) for 2h, followed by sedimentation for 22h. Oxalate-extractable iron and aluminium (Fe<sub>0</sub>,Al<sub>0</sub>) were determined using 0.2 M oxalate solution (pH 3) (Schwertmann, 1964). Dithionite-extractable iron and aluminium (Fe<sub>d</sub>, Al<sub>d</sub>) were analysed by the cold dithionite-citrate method (Holmgren, 1967). Aluminium and iron in extracts were measured by Inductively-Coupled Plasma Atomic Emission Spectroscopy



(ICP-AES, Optima 3300 DV, Perkin-Elmer, Norwalk, CT, USA). Particle size distribution was carried out following Schlichting and Blume (1964), with fractions <  $63 \mu m$  being analysed using a Sedigraph 5100 (Micromeritics Corp., Nocross, USA).

#### 2.5 Statistical analysis

<sup>5</sup> Results are presented as means  $\pm$  standard error unless indicated otherwise. Analyses of variance (ANOVA) were used to test for significant differences between land use types or fractions (p < 0.05). Scheffé tests were used for post-hoc analysis. To determine relations between variables, Pearson correlation coefficients were calculated and tested for significance with a two tailed t-test (p < 0.05, or p < 0.01, as given in figures). Statistical analyses were performed using the software-package SPSS 16.0 for Windows.

#### 3 Results

15


20

3.1 Density fractionation

## 3.1.1 General trends for organic carbon, total nitrogen, and carbon isotopes in density fractions of soil profiles

Mass losses and OC recoveries during density fractionation for each site are given in Table S2. General trends in depth distributions of OC contents, OC-to-TN-ratios,  $\delta^{13}$ C, and  $\Delta^{14}$ C values for undisturbed soil profiles are presented in Fig. 1, while results of the cropland sites and the ploughed grassland site Easter Bush are shown in Fig. 2. Results of all individual sites are given in Fig. S1 and Table S3.

The study sites cover a range of climatic and geologic regions, resulting in a variety of different soil types and characteristics (Table S1). Accordingly, distribution of OC over LF and HF varied between sites and total OC stocks in 0–60 cm ranged from 0.4 to  $11.2 \text{ kgm}^{-2}$  for the LF and from 5.6 to  $22.0 \text{ kgm}^{-2}$  for the HF (Figs. 1, 2, 3a).



In accordance with total OC, stocks of LF-OC and HF-OC were largest in the uppermost layers and declined with depths at all sites. The decline with depth was more pronounced for LF-OC than for HF-OC. Accordingly, significantly larger proportions of total LF-OC ( $43 \pm 5\%$ ) than of HF-OC ( $29 \pm 2\%$ ) stocks were in the upper 10 cm of the mineral soil. On average across sites, the contribution of LF to total OC decreased from

 $30 \pm 16$  % (S.D.) in the 0–5 cm layer to  $14 \pm 12$  % in the 50–60 cm layer.

The OC-to-TN ratios differed significantly ( $\rho < 0.05$ ) between fractions in the 0–5 cm layer and decreased in the order fLF ( $28 \pm 3$ ) > oLF ( $24 \pm 3$ ) > HF ( $14 \pm 2$ ) across sites. The HF contributed on average  $8 \pm 1$ % more to TN stocks than to OC stocks in that layer. The OC-to-TN ratios of HF decreased with soil depth for most sites while OC-to-

10

TN ratios of LF increased (Fig. 1).

The low  $\Delta^{14}$ C values of the LF of the sites Easter Bush, Carlow, and Grignon compared to other sites suggest high contributions of fossil C (Fig. 2). This assumption is supported by wide OC-to-TN ratios (Fig. 2). Carlow and Easter Bush both developed on carboniferous sedimentary rocks and Grignon on loess over tertiary or cretaceous

<sup>15</sup> on carboniferous sedimentary rocks and Grignon on loess over tertiary or cretaceous sedimentary rocks. Accordingly, fossil C from the parent material could contribute to OC at these sites.

Otherwise, most fractions from the 0–5 cm layer had positive  $\Delta^{14}$ C values, reflecting influence of bomb-produced radiocarbon (except for Gebesee and Wetzstein), and  $\Delta^{14}$ C decreased in the order fLF > oLF > HF. In the 0–5 cm layer, only the fLF and HF were significantly different (p < 0.05). Correlations between  $\Delta^{14}$ C of fLF and of oLF as well as between  $\Delta^{14}$ C of oLF and HF at 0–5 cm point at a link between turnover times of fractions in the uppermost but not in deeper soil layers (Fig. 4).

The  $\Delta^{14}$ C of fLF showed no consistent trend with depth across sites and was usually above zero, while the  $\Delta^{14}$ C of oLF decreased with depth (Fig. 1). Except for the croplands, where the soil profiles were disturbed by ploughing, also the  $\Delta^{14}$ C of HF decreased linearly with soil depth (Fig. 1). Accordingly, differences between fractions became more pronounced at deeper soil layers.

### Discussion Paper BGD 9, 13085-13133, 2012 Storage and stability of organic carbon in soil profiles Discussion Paper M. Schrumpf et al. **Title Page** Introduction Abstract Conclusions References **Discussion** Paper **Tables Figures** Back Close **Discussion** Paper Full Screen / Esc **Printer-friendly Version** Interactive Discussion

The comparatively heavy  $\delta^{13}$ C values of fLF and oLF of the semiarid grassland site Bugac are due to the presence of C4 grasses, which were not observed at the other sites. Excluding that site and the sites affected by fossil C, the HF had significantly less negative  $\delta^{13}$ C values than fLF and oLF at all soil depths, while no general trend for differences between  $\delta^{13}$ C values of fLF and oLF was found (Fig. 1). The  $\delta^{13}$ C of all fractions increased with depth.

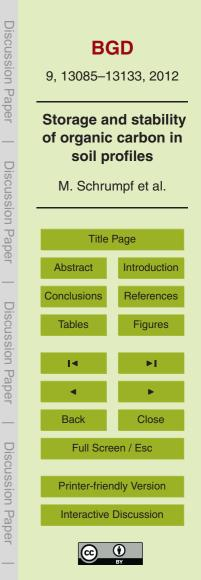
#### 3.1.2 Impact of land use and vegetation type

10

Homogenization of topsoil layers by ploughing was evident in the depth profiles of OC concentrations and stocks, OC-to-TN ratios,  $\delta^{13}$ C, and  $\Delta^{14}$ C of density fractions at the cropland sites (Fig. 2). Former ploughing affected the OC depth distribution of the grassland site at Easter Bush and the conifer forest at Le Bray.

Coniferous forests and grasslands had the largest LF-OC stocks in the upper 0–10 cm of all studied land uses (average  $1.38 \pm 0.57$  and  $1.17 \pm 0.19 \text{ kgm}^{-2}$ , respectively), while the croplands had the lowest stocks of LF-OC ( $0.42 \pm 0.15 \text{ kgm}^{-2}$ ). The

- <sup>15</sup> proportion of total OC stored as LF in the 0–10 cm soil depth was largest for the coniferous forest ( $45 \pm 10$ %) and smallest for the cropland sites ( $14 \pm 5$ %). Including the profiles down to 60 cm soil depths, croplands maintained the smallest LF-OC stocks of all land use types (Fig. 3). Greater contributions of LF-OC at Grignon were due to larger amounts of old (fossil) LF-OC, which does not reflect the current land use (Fig. 2).
- <sup>20</sup> The depth distribution of LF-OC also varied with land use. Contribution of LF-OC stored in the upper 0–10 cm to LF-OC within entire soil profiles was significantly larger at the grassland (71 ± 5%, excluding the ploughed site Easter Bush) than at the deciduous forest (41 ± 3%) and the cropland sites (35 ± 3%, excluding Grignon). Similarly, roots in the 0–10 cm layer of grasslands contributed more to total root masses within
- entire soil profiles than of deciduous forest soils ( $78 \pm 3\%$  at grasslands;  $43 \pm 4\%$  at deciduous forests) (Fig. 5). Overall, the relative contributions of the fLF-OC and oLF-OC in the 0–10 cm depth interval to the LF-OC and oLF-OC summed over the entire



profile both correlated with the proportion of roots sorted out of the 0–10 cm layer compared to the whole profile (Fig. 6). The HF-OC declined less strongly with depth than LF-OC at the grassland sites, with  $30 \pm 6$ % of the HF-OC of the entire profiles located in the 0–10 cm layer (Fig. 5).

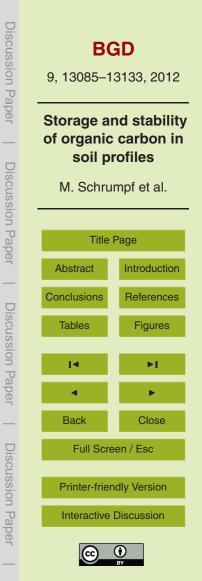
The link between the mass of sorted roots and OC storage in density fractions is further supported by the positive correlation between roots and fLF-OC as well as HF-OC in the 0–10 cm layer (Fig. 7). For fLF-OC of the coniferous forest sites and the sandy site Bugac, this relationship differed from those found for the remaining sites.

#### 3.1.3 Soil properties influencing density fractions

- The fraction of OC present as LF in the 0–10 cm layer depended on soil texture and pH (Fig. 8). The contribution of the LF to total OC declined with increasing clay content, while the proportion of HF-OC increased accordingly. The coniferous forests with low pH had larger proportions of OC in the LF than the other sites.
- Absolute HF-OC concentrations across sites in the 0–10 cm layer did not depend on the clay content but were positively correlated to oxalate- and dithionite-extractable Fe as well as to oxalate-extractable Al (Fig. 9). Also, stocks of HF-OC to 30 cm depth related positively to stocks of oxalate-extractable Al (r = 0.85, p < 0.01) and Fe (r = 0.82, p < 0.01) and of dithionite-extractable Fe (r = 0.85, p < 0.01) at the same depth (data not shown). Figure 10 shows that more OC was with the LF at sites with larger OM loading on minerals in the uppermost soil layer. Relations between texture or pedogenic oxides and OC in density fractions were less clear in subsoils, and either not significant
- or dependant on one sampling site only (i.e. the Andosol at Laqueuille for pedogenic oxides).

#### 3.2 Mineralization rates

<sup>25</sup> Evolution of CO<sub>2</sub> per g soil showed large variation among sites (Fig. S2) and decreased with soil depth from a mean ( $\pm$  S.E. for all sites) of  $13.7 \pm 8.4 \,\mu$ gCO<sub>2</sub>-



C (gdwt)<sup>-1</sup> day<sup>-1</sup> in the 0–5 cm layer to  $1.5 \pm 0.7 \ \mu gCO_2$ -C (gdwt)<sup>-1</sup> day<sup>-1</sup> in the 20–30 cm layer (Fig. 11). With the organic layers included, and summing over all depths, incubation-based total soil heterotrophic respiration rates were, on average,  $3.26 \pm 0.31$ ,  $2.44 \pm 0.19$ ,  $1.43 \pm 0.34$ , and  $0.91 \pm 0.11$  g CO<sub>2</sub>-C m<sup>-2</sup> day<sup>-1</sup> for the coniferous, deciduous, grassland, and cropland sites, respectively (Fig. 3b). The organic


<sup>5</sup> erous, deciduous, grassland, and cropland sites, respectively (Fig. 3b). The organic layers contributed on average  $73 \pm 8\%$  and  $37 \pm 8\%$  to the total CO<sub>2</sub> evolved in incubations of the coniferous and deciduous forest sites.

Mineralization rates for all sites and soil depths were positively correlated to OC concentrations of the incubated soil samples (Fig. 12). In the uppermost soil layer (0–

- <sup>10</sup> 5 cm), respiration rates were also positively related to OC of all three density fractions, although  $CO_2$ -release per g OC in the fraction was greater for the LF than for the HF (Fig. 13). The sandy soils of the sites Bugac and Le Bray had mineralization rates lower than expected from the proportion of OC in the fLF and from total OC (Fig. 12 and 13). In addition, mineralization rates correlated positively with the amounts of roots
- extracted from the 0–10 cm layer across all sites (r = 0.81, p < 0.01, data not shown), indicating that mineralization rates relate to the input of fresh OC entering the soil as roots. No significant relation between absolute mineralization rates and the OC in density fractions was observed across sites in deeper soil layers.

As absolute mineralization rates depend not only on the decomposability of OC in the samples, but also on the total amount of OC in the samples, OC-normalized CO<sub>2</sub>release (specific mineralization rates) should be used for correlations with OC quality indexes and with  $\Delta^{14}$ C. Similar to absolute mineralization rates, specific mineralization rates also declined consistently with soil depth (except for the grassland site Bugac), indicating reduced OC turnover at depth (Fig. 11, Fig. S2).

In order to determine the relation between density fractions and specific mineralization rates, we excluded the sites Grignon (large contribution of old OC not linked to current vegetation to LF) and Le Bray (high in subsoil LF due to deep ploughing before forest planting) from statistical analyses but still present them in Fig. 14. No significant relation between OC with density fractions and specific mineralization rates was found



for the uppermost soil layer (Fig. 14). In deeper soil layers however, specific mineralization rates were positively correlated with the contribution of fLF to total OC, and negatively with the contribution of HF. Here, OC-normalized CO<sub>2</sub>-release rates were also significantly positively related to the absolute amount of fLF-OC and the OC-to-TN

<sup>5</sup> ratio of the fLF. Specific mineralization rates also correlated significantly with the contribution of fLF and HF to total OC when values were integrated over the upper 30 cm of the mineral soil (r = 0.76, p < 0.01 for fLF and r = -0.61, p < 0.05 for HF, correlations not shown).

Release of CO<sub>2</sub> per unit OC was negatively related to bulk soil  $\Delta^{14}$ C at the 10–20 cm depth, indicating faster turnover of more recent OC (Fig. 15). Variable contributions of bomb C and smaller differences in <sup>14</sup>C between fractions probably obscured correlation across sites for the 0–5 cm laver.

#### 4 Discussion


25

#### 4.1 Sources and controlling factors of organic carbon in density fractions

<sup>15</sup> The results of our large-scale study support previous work showing that density fractionation separates total soil OC into fractions of different OC-to-TN ratios,  $\delta^{13}$ C values, and  $\Delta^{14}$ C values (Alvarez and Alvarez, 2000; Janzen et al., 1992; Swanston et al., 2005; Golchin et al., 1994). Isotopic signatures and the OC-to-TN ratios of density fractions were more similar in the uppermost than in deeper soil layers, indicating a stronger decoupling of fractions at depth. General characteristics of organic matter

in density fractions of total soil profiles are summarized in Fig. 16.


Above- and belowground plant litter and animal residues are considered as main sources for LF-OC (Gregorich et al., 2006). However, also charred or fossil C can contribute significantly to LF-OC (Marschner et al., 2008; Wagai et al., 2009; Gregorich et al., 2006). Rumpel and Kögel-Knabner (2011) pointed out that substrate-derived geogenic C can influence bulk <sup>14</sup>C values of subsoils. Fossil C contributed to LF-OC at



three out of our 12 sites. Greater contributions of old OC to deeper soil layers suggest that this fossil C (like coal) rather derived from the sedimentary parent material than from contamination by deposits of industrial old C as observed by Rethemeyer et al. (2004). Hence, possible contributions of old OC from the parent material need to <sup>5</sup> be considered when interpreting <sup>14</sup>C data.

Our results show that roots rather than above ground litter are the main sources for LF-OC. The fLF-OC in upper soil layers is directly related to the root mass removed from the soil before analysis. Jobbagy and Jackson (2000) showed that vegetation type influences depth distributions of total soil OC through differences in C allocation.


- Our results suggest general correspondence in depth distributions between roots and fLF as well as oLF fractions for unploughed grassland and deciduous forest sites, with less of a correspondence for HF fractions. These results are overall in line with recent studies showing that roots are more stable and more important for soil OC formation than aboveground litter (Mendez-Millan et al., 2010; Bird and Torn, 2006; Kong and Six, 2010; Kramer et al., 2010).
  - Differences in the rooting systems of plant functional types therefore affect the depth distribution of LF-OC. Grassland soils had larger concentrations of roots and LF-OC in the uppermost layers than deciduous forest soils, which had relatively more roots and LF-OC in deeper soil layers. However, LF-OC contents of the coniferous forests were greater than expected from the amount of sorted roots from non-coniferous sites
- were greater than expected from the amount of sorted roots from non-coniferous sites included in our study. Large LF-OC contents in coniferous forests have been observed before (e.g. by Crow et al., 2007; Laganière et al., 2011; Kaiser et al., 2002), and may reflect the additional influence of environmental constraints, such as soil acidity, or reduced litter quality (wide OC-to-TN ratio in conifers). The destruction of soil structure by
- tillage, subjecting formerly occluded OC to microbial degradation, has been assumed to be the reason for the reduced contributions of LF to total OC stocks in croplands compared to forests or grasslands (Balesdent et al., 2000; Alvarez et al., 1998; Roscoe and Buurman, 2003; John et al., 2005). Grubber-tillage before sampling caused mixing of fresh harvest residues into the upper soil layer at the sites Gebesee and Grignon.



Accordingly, soil management, but also sampling time, influence the contribution of LF to total OC of croplands.

Increasing LF-OC with decreasing clay contents, and increasing LF-OC at higher OC loadings of clay particles or pedogenic oxides in the uppermost soil layers indicate

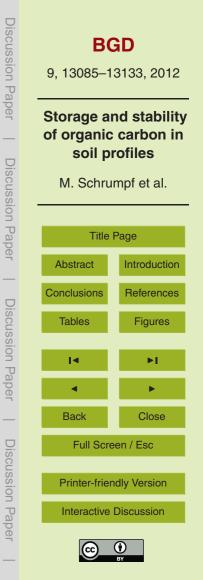
- a greater importance of LF-OC for OC storage at sites with limited sorption capacity of the HF. Gulde et al. (2008) showed in an agricultural experiment that increasing C input at some point only leads to increases in particulate OM, while other fractions stagnated. There seems to be a similar situation at our topsoils, but this does not imply that OC accumulation simply continues in the LF once HF is OC saturated. Due to
- the fast turnover of LF-OC in topsoils, increases in litter input will only lead to small stock changes in the LF. There were no clear indications of greater LF-OC stability with increasing amounts of HF-OC per g clay-sized minerals or pedogenic oxides across sites from <sup>14</sup>C data. Instead, low pH and litter quality reduce decomposition rates at the sandy coniferous forest sites, and environmental constraints like drought could have promoted accumulation of LF-OC at the sandy Hungarian site Bugac.
- Our study confirmed previous observations that secondary hydrous Fe and Al phases are generally more important to OC accumulation in the HF than clay-sized particles (Kögel-Knabner et al., 2008; Torn et al., 1997; Kaiser and Guggenberger, 2000). The OC-loading of minerals typically decreased with soil depth as for example the ratio of HF-OC to Al<sub>o</sub> + Fe<sub>d</sub> declined by roughly 60% from the 0–5 cm to the 10–20 cm soil layer at the deciduous forest sites. Little to no relation between mineral indicators and OC can be expected when available binding sites at mineral surfaces are not occupied. This could be one explanation for weaker or no correlation between HF-OC and pedogenic oxides across sites for deeper soil layers.
- <sup>25</sup> Decomposition products of LF-OC are a possible source for HF-OC upon sorption to mineral surfaces. Positive relations between  $\Delta^{14}$ C of fLF-OC and oLF-OC, and between oLF-OC and HF-OC indicate that these fractions are not entirely independent of each other in the topsoil. The relevance of roots as source of HF-OC is indicated by the relation between root mass and HF-OC in the uppermost soil layer and supported by



several studies highlighting the role of roots for soil OC storage (Rasse et al., 2005; Sanaullah et al., 2011; Bird and Torn, 2006). As root-derived C is quickly incorporated into microbial biomass (Liang et al., 2002), and microorganisms in soils are directly attached to particle surfaces or in biofilms around them (Mills, 2003), microbial residues and metabolites contribute to HF-OC formation (Poirier et al., 2005).

Direct transfer of OC from the LF to the HF would result in roughly similar depth distributions of both fractions; however, subsoils had much more HF- than LF-OC, especially at the grassland sites. Several studies suggested that transport of DOC contributes significantly to OC accumulation in subsoils (Baisden and Parfitt, 2007; Sanderman and Amundson, 2008; Kalbitz and Kaiser, 2008; Kaiser and Kalbitz, 2012). Different sorp-

- <sup>10</sup> Amundson, 2008; Kalbitz and Kaiser, 2008; Kaiser and Kalbitz, 2012). Different sorption rates of younger DOC from overlying horizons to minerals in subsoils should be reflected in different depth profiles of the  $\Delta^{14}$ C of the HF. The  $\Delta^{14}$ C of the HF at our study sites declined almost linearly with soil depth down to the 30–40 cm layer at undisturbed sites but slopes of the decline varied among sites (see example in Fig. 17 and
- <sup>15</sup> Fig. S1). These slopes were positively correlated with the DOC fluxes measured by Kindler et al. (2011) at some of the study sites, and with the amounts of dissolved OC sorbed in the subsoil (Fig. 17). A small increase in soil age with depth at sites with large fluxes and large sorption of DOC indicates an overall faster transport of younger OC into deeper soil layers. This is supported by the negative relation between soil pH and
- <sup>20</sup> the slopes of the  $\Delta^{14}$ C depth decline, which points at deeper penetration of younger OC with larger fluxes of dissolved OC in acidic soils (Fig. 17). Accordingly, the age-gradient of HF-OC in the upper parts of soil profiles can be an indicator for transport rates of DOC. As suggested by Masiello et al. (2004), our study shows, based on independent measures, that DOC is relevant to the formation of HF-OC in subsoils, irrespective of
- texture, acidity, or land use type. The Δ<sup>14</sup>C values of the HF of subsoils, therefore, reflect not only OC turnover in the given layer but the entire residence time of OC in the soil profile.



# 4.2 Link between organic carbon stability and density fractions in topsoils and subsoils

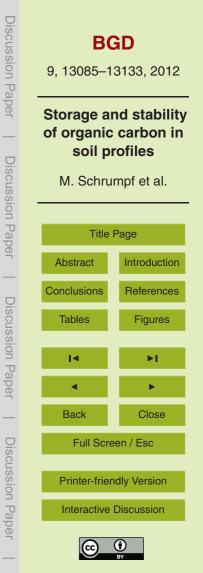
The combination of OC-normalized  $CO_2$ -release rates from incubations and  $\Delta^{14}C$  values as indicators for OC stability was useful to overcome limitations of each approach.

- <sup>5</sup> Incubations give potential mineralization rates of labile OC fractions and exclude interactions between plants and soil. Still, Kutsch et al. (2010) showed for the Hainich site that measured heterotrophic soil respiration rates in the field compare well to those obtained in our laboratory incubations, after correcting for soil temperature and moisture. The  $\Delta^{14}$ C of soils is one of the most important tracer for cycling of soil C under field
- <sup>10</sup> conditions on timescales of years to decades (Trumbore, 2009; Torn et al., 2009). However, at sites having charred or fossil OC in the LF, laboratory incubations gave better estimates of the fast cycling OC than radiocarbon measurements. Direct correlations between OC-normalized CO<sub>2</sub>-release rates and  $\Delta^{14}$ C values can only be expected for OC fractions with homogenous turnover times (Torn et al., 2009). This could be <sup>15</sup> one reason why we did not find good correlations between  $\Delta^{14}$ C data and incubation
  - results in the uppermost soil layer.

Modern  $\Delta^{14}$ C values of all fractions in the uppermost soil layer of sites not containing fossil C, and correlations between CO<sub>2</sub>-release rates and OC in all three density fractions suggest that OC in all three fractions turns over fast enough to contribute significantly to mineralization rates. Nevertheless, stronger responses of respiration rates to contents of fLF-OC than of HF-OC hint at fLF-OC being more bioavailable than HF-OC. Also lower  $\Delta^{14}$ C of the HF than of the fLF indicate that part of HF-OC in topsoils has longer turnover times, and thus, is stabilized against degradation. Alvarez


and Alvarez (2000) showed that fLF-OC was closely linked to microbial biomass. Ac-<sup>25</sup> cordingly, it seems that the input of fresh, potentially energy-rich OM with plant litter promotes overall greater biological activity.

Declining specific mineralization rates and increasing C age with soil depth suggest a general increase in the stability of OC with soil depth across sites. Similar results have



been obtained by Fang and Moncrieff (2005), Lomander et al. (1998) and by studies summarized in Kögel-Knabner et al. (2008). Especially HF-OC strongly increased in age with soil depth, while fLF-OC mostly remained modern (see e.g. studies in Kögel-Knabner et al., 2008). Reduced bioavailability of HF-OC at depth is supported by the negative correlation between OC-normalized CO<sub>2</sub> release and the proportion of OC

- with the HF, which is significant across sites, except for the uppermost soil layer. One explanation for stronger protection of mineral-associated OC in deeper soil layers is stronger sorption of OC to mineral surfaces with smaller OM loading, causing longer residence times of OC at mineral surfaces and reduced desorption, which is prereq-
- <sup>10</sup> uisite for degradation of mineral-bound OC (Guggenberger and Kaiser, 2003; Kaiser et al., 2007; Kögel-Knabner et al., 2008). The correlation between OC-normalized CO<sub>2</sub>release rates and bulk sample  $\Delta^{14}$ C, and the negative correlation between bulk sample  $\Delta^{14}$ C and the contribution of HF to total OC at 10–20 cm depth, confirms independently slower turnover of OC in deeper soil layers with more OC in the stabilized HF.
- <sup>15</sup> In case of HF-OC being less bioavailable at depth, LF-OC would become even more relevant as an energy and nutrient source in deeper soil layers. This is in agreement with the higher  $\Delta^{14}$ C values and explains the positive relation between OC-normalized CO<sub>2</sub> release, fLF-OC, and the proportion of OC with fLF for deeper soil layers. Greater OC-normalized CO<sub>2</sub> release at sites with large OC-to-TN ratios in the fLF suggests <sup>20</sup> that microbial growth in subsoils is N-limited, so that supplying N demands requires
- complete processing of the fLF. This is supported by increasing OC-to-TN ratios of fLF-OC with depth at most sites, probably resulting from lower fine root N-contents in deeper soil layers (Ugawa et al., 2010; Genenger et al., 2003; Göransson et al., 2007). The increase in TN relative to OC in HF with depth hints at unequal nutrient biopyrilebility in the two fractions, passibly because of better protection of OM in the
- <sup>25</sup> bioavailability in the two fractions, possibly because of better protection of OM in the HF, or large contributions of biologically unavailable mineral N in subsoils. Accordingly, the amount of OC with and the OC-to-TN ratio of the fLF were good indicators of OC turnover in subsoils. As absolute mineralization rates in subsoils were linked to total OC, which was dominated by HF-OC, a portion of that fraction seems to be active



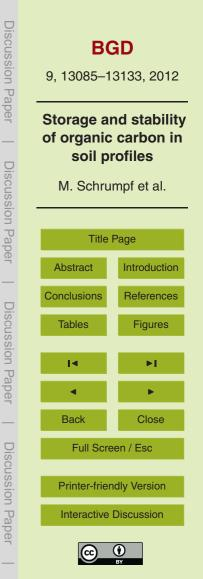
throughout the profile. This is in line with previous findings by Swanston et al. (2005), Tan et al. (2007) and Trumbore (1993).

Differences in OC-to-TN ratios and  $\delta^{13}$ C values between fLF and oLF were not consistent enough to support the idea of the oLF being generally more degraded than the

- <sup>5</sup> fLF. Overall, oLF rather resembled fLF than HF in terms of  $\delta^{13}$ C and OC-to-TN ratio while having an intermediate <sup>14</sup>C age, ranging between that of the fLF and the HF. This hints at some stabilization of LF-OC by occlusion within aggregates, especially in deeper layers, as suggested by Rasmussen et al. (2005) and Salomé et al. (2009). The rather small portion of OC with the oLF as compared to HF-OC might explain why
- no correlation between specific respiration rates and oLF-OC was found. Also, it was not possible to identify single factors or processes explaining oLF-OC contents across sites possibly due to variable contributions of selectively preserved organic material with large OC-to-TN ratios (like charred material), as suggested by Wagai et al. (2009). In addition, methodological problems must be considered when attempting to distin-
- <sup>15</sup> guish between "aggregate-protected" and "unprotected" organic matter. For example, larger organic particles, such as degrading roots, may be partially within aggregates but also partially without. In addition, sonication treatments, while optimized for aggregate disruption, have also been shown to cause redistribution of OC across fractions by differential dispersion of HF material (Kaiser and Guggenberger, 2007). For example,
- the large amount of oLF-OC in the sandy soil at Le Bray (Fig. S1) likely was not from within aggregates (the soils are weakly aggregated) but originates from disruption of weak organic-sand associations upon sonication. Characterizing oLF-OC is therefore more difficult than the fully unprotected fLF-OC and the mineral-associated OC.

#### 5 Summary

The distribution of OC over density fractions determined the overall stability of subsoil OC for all types of vegetation, land use, and soil. The combined application of density fractionation, laboratory incubations, and isotope analyses across a range of sites



mostly confirmed conceptual models of OC stability in soils. The following conclusions and implications arise from our study:

#### 5.1 Sources of LF-OC and HF-OC

25


Root distribution is a good predictor for LF-OC along the soil profile. Geogenic C and charcoal can also contribute to LF-OC at certain sites, strongly impacting Δ<sup>14</sup>C values. Direct transfer of fLF or oLF-OC to HF-OC in the course of LF decomposition seems relevant to the formation of HF-OC, especially in topsoils. Fast turnover of young fLF-OC indicates that it probably contributes less to the old HF-OC found in subsoils. Instead slow downward migration of DOC is a more important source of HF-OC in subsoils, contributing to the greater difference of isotopic signatures and OC-to-TN ratios between fractions in deeper soil layers.

#### 5.2 Association with minerals provides protection against mineralization

Our study confirmed association with minerals as the most important OC stabilization mechanism in the soil. The separation into a rather active fLF-OC and a largely inactive HF-OC was more pronounced in deeper soil layers than in the topsoil, probably as a result of greater stability of HF-OC at depth. Nevertheless, a more rapidly cycling component of the HF-OC contributed to CO<sub>2</sub> release in incubations, as already observed in some previous studies. In topsoils, HF-associated organic matter might be of more transient nature, prone to steady replacement by freshly produced reactive organic compounds.

## 5.3 Occlusion within aggregates increases the longevity of LF-OC throughout the soil profile

Occluded LF-OC often has an intermediate <sup>14</sup>C signature, between that of fLF-OC and HF-OC. The heterogeneous composition of oLF-OC does not allow for ascribing the reason for greater stability either to spatial separation from decomposers or the



presence of refractory or charred compounds. Since far less of the total OC is found with the oLF than with the HF, binding to minerals is the more relevant stabilization mechanism, especially in subsoils.

#### 5.4 fLF-OC fuels biological activity

- <sup>5</sup> The OC in the fLF and its OC-to-TN ratio were universal predictors of the biodegradability of soil OC in top- as well as in subsoils and represents fresh, unprotected OC. Enhanced root litter input will promote biological activity and turnover of a larger carbon stock as suggested by Bird et al. (2011). Whether, and how, root litter input facilitates the breakdown of HF-OC in subsoils is still to be resolved. The close correlation between fLF-OC and the CO<sub>2</sub>-release per g soil OC indicates that decomposition was months independent of site apacific differences in root litter quality or minorel composition.
- mostly independent of site-specific differences in root litter quality or mineral composition in deeper soil layers.


#### 5.5 Limited OC storage capacity in soils

25

One consequence of binding to minerals being the most important stabilizing process in soils is that long-term soil OC storage is finite. This is supported by greater shares of LF-OC in soils with small sorption capacity for OC of minerals. Unless other environmental constraints hamper decomposition, the OC storage capacity of soils will depend on the availability of binding sites and, accordingly, on the soil's mineral composition and depth.

#### 20 5.6 Interpretation of <sup>14</sup>C data and modelling of OC turnover

Conversion of  $\Delta^{14}$ C values of density fractions in a given soil layer into turnover rates needs to consider: (1) possible contributions of fossil C, either of industrial sources or inherited by the parent material; (2) transfer of OC between fractions, (3) OC transport along the soil profile, and (4) lags between the time of fixation and the time OC enters the soil (Gaudinski et al., 2001; Sah et al., 2011; Trumbore, 2009). As this requires



a more complex modelling approach and further constraints, such as litter input, this is beyond the scope of this study and remains a future task.

## Supplementary material related to this article is available online at: http://www.biogeosciences-discuss.net/9/13085/2012/ bqd-9-13085-2012-supplement.pdf.

- Acknowledgements. The study was funded by the European Union. We are grateful to Matthias Grabe, Marco Pöhlmann, and Gerlinde Hardt for their help with soil sampling, preparation, and fractionation. We thank the Institute of Geosciences of the University Halle and the Centre for Environmental Research for the uncomplicated use of the laboratories. We would further like to
- thank the central facilities departments Routine Measurements and Analyses (Roma), and <sup>14</sup>C Analytik, both Max-Planck Institute for Biogeochemistry. We thank Susan Trumbore for helpful discussions and comments on an earlier version of this manuscript. Finally, we thank all site managers for their support during sampling and with site-related questions.

The service charges for this open access publication


<sup>15</sup> have been covered by the Max Planck Society.

#### References

5

20

- Alvarez, C. R., Alvarez, R., Grigera, S., and Lavado, R. S.: Associations between organic matter fractions and the active soil microbial biomass, Soil Biol. Biochem., 30, 767–773, 1998.
- Alvarez, R. and Alvarez, C. R.: Soil organic matter pools and their associations with carbon mineralization kinetics, Soil Sci. Soc. Am. J., 64, 184–189, 2000.
- Baisden, W. T. and Parfitt, R. L.: Bomb C-14 enrichment indicates decadal C pool in deep soil?, Biogeochemistry, 85, 59–68, 2007.
- Balesdent, J., Chenu, C., and Balabane, M.: Relationship of soil organic matter dynamics to physical protection and tillage, Soil Tillage Res., 53, 215–230, 2000.
- Bird, J. A. and Torn, M. S.: Fine roots vs. needles: a comparison of C-13 and N-15 dynamics in a ponderosa pine forest soil, Biogeochemistry, 79, 361–382, 2006.
  - Bird, J. A., Herman, D. J., and Firestone, M. K.: Rhizosphere priming of soil organic matter by bacterial groups in a grassland soil, Soil Biol. Biochem., 43, 718–725, 2011.



Cerli, C., Celi, L., Kalbitz, K., Guggenberger, G., and Kaiser, K.: Separation of light and heavy organic matter fractions in soil – testing for proper density cut-off and dispersion level, Geoderma, 170, 403–416, 2012.

Crow, S. E., Swanston, C. W., Lajtha, K., Brooks, J. R., and Keirstead, H.: Density fractionation

- of forest soils: methodological questions and interpretation of incubation results and turnover time in an ecosystem context, Biogeochemistry, 85, 69–90, 2007.
  - Don, A., Scholten, T. and Schulze, E. D.: Conversion of cropland into grassland: implications for soil organic-carbon stocks in two soils with different texture, J. Plant Nutr. Soil Sci., 172, 53–62, 2009.
- <sup>10</sup> Dungait, J. A. J., Hopkins, D. W., Gregory, A. S., and Whitmore, A. P.: Soil organic matter turnover is governed by accessibility not recalcitrance, Glob. Change Biol., 18, 1781–1796, 2012.

Fang, C. M. and Moncrieff, J. B.: The variation of soil microbial respiration with depth in relation to soil carbon composition, Plant Soil, 268, 243–253, 2005.

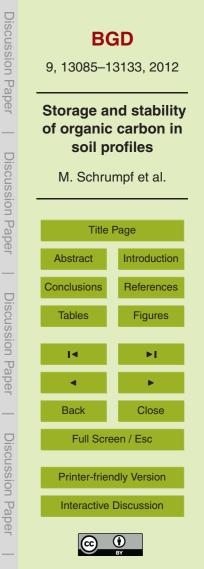
Fierer, N., Allen, A. S., Schimel, J. P., and Holden, P. A.: Controls on microbial CO<sub>2</sub> production: a comparison of surface and subsurface soil horizons, Glob. Change Biol., 9, 1322–1332, 2003.

Fontaine, S., Barot, S., Barre, P., Bdioui, N., Mary, B., and Rumpel, C.: Stability of organic carbon in deep soil layers controlled by fresh carbon supply, Nature, 450, 277-U210, 2007.

Gärdenäs, A. I., Agren, G. I., Bird, J. A., Clarholm, M., Hallin, S., Ineson, P., Katterer, T., Knicker, H., Nilsson, S. I., Nasholm, T., Ogle, S., Paustian, K., Persson, T., and Stendahl, J.: Knowledge gaps in soil carbon and nitrogen interactions – from molecular to global scale, Soil Biol. Biochem., 43, 702–717, 2011.

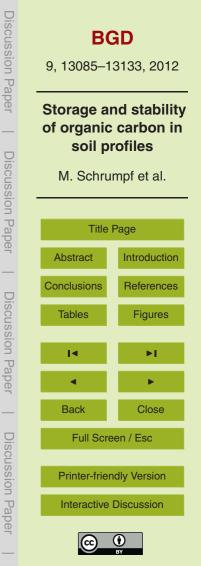
Gaudinski, J. B., Trumbore, S. E., Davidson, E. A., Cook, A. C., Markewitz, D., and Richter, D. D.:

- <sup>25</sup> The age of fine-root carbon in three forests of the Eastern United States measured by radiocarbon, Oecologia, 129, 420–429, 2001.
  - Genenger, M., Jaeggi, M., Siegwolf, R., Chalot, M., Frossard, E., and Brunner, I.: Rapid N-15 uptake and metabolism in fine roots of Norway spruce, Trees-Struct. Funct., 17, 144–152, 2003.
- Golchin, A., Oades, J. M., Skjemstad, J. O., and Clarke, P.: Study of free and occluded particulate organic-matter in soils by solid-state C-13 Cp/Mas Nmr-Spectroscopy and scanning electron-microscopy, Aust. J. Soil Res., 32, 285–309, 1994.



- Göransson, H., Fransson, A. M., and Jonsson-Belyazid, U.: Do oaks have different strategies for uptake of N, K and P depending on soil depth?, Plant Soil, 297, 119–125, 2007.
- Gregorich, E. G., Beare, M. H., McKim, U. F., and Skjemstad, J. O.: Chemical and biological characteristics of physically uncomplexed organic matter, Soil Sci. Soc. Am. J., 70, 975–985, 2006.

- Guggenberger, G. and Kaiser, K.: Dissolved organic matter in soil: challenging the paradigm of sorptive preservation, Geoderma, 113, 293–310, 2003.
- Gulde, S., Chung, H., Amelung, W., Chang, C., and Six, J.: Soil carbon saturation controls labile and stable carbon pool dynamics, Soil Sci. Soc. Am. J., 72, 605–612, 2008.
- Harrison, R. B., Adams, A. B., Licata, C., Flaming, B., Wagoner, G. L., Carpenter, P., and Vance, E. D.: Quantifying deep-soil and coarse-soil fractions: avoiding sampling bias, Soil Sci. Soc. Am. J., 67, 1602–1606, 2003.
  - Hassink, J.: Density fractions of soil macroorganic matter and microbial biomass as predictors of C-mineralization and N-mineralization, Soil Biol. Biochem., 27, 1099–1108, 1995.
- Holmgren, G. G.: A rapid citrate-dithionite extractable iron procedure, Soil Sci. Soc. Am. Pro., 31, 210–211, 1967.
  - Janzen, H. H., Campbell, C. A., Brandt, S. A., Lafond, G. P., and Townleysmith, L.: Light-fraction organic-matter in soils from long-term crop rotations, Soil Sci. Soc. Am. J., 56, 1799–1806, 1992.
- Jobbagy, E. G. and Jackson, R. B.: The vertical distribution of soil organic carbon and its relation to climate and vegetation, Ecol. Appl., 10, 423–436, 2000.
  - John, B., Yamashita, T., Ludwig, B., and Flessa, H.: Storage of organic carbon in aggregate and density fractions of silty soils under different types of land use, Geoderma, 128, 63–79, 2005.
- <sup>25</sup> Kaiser, K. and Guggenberger, G.: The role of DOM sorption to mineral surfaces in the preservation of organic matter in soils, Org. Geochem., 31, 711–725, 2000.
  - Kaiser, K. and Guggenberger, G.: Distribution of hydrous aluminium and iron over density fractions depends on organic matter load and ultrasonic dispersion, Geoderma, 140, 140–146, 2007.
- Kaiser, K. and Kalbitz, K.: Cycling downwards dissolved organic matter in soils, Soil Biol. Biochem., 52, 29–32, 2012.



- 13112
- pools, Soil Sci. Soc. Am. J., 66, 845–847, 2002. Lomander, A., Katterer, T., and Andren, O.: Carbon dioxide evolution from top- and subsoil as affected by moisture and constant and fluctuating temperature, Soil Biol. Biochem., 30, 2017–2022, 1998.

Liang, B. C., Wang, X. L., and Ma, B. L.: Maize root-induced change in soil organic carbon

and Hanson, P. J.: Recent (< 4 years old) leaf litter is not a major source of microbial carbon in a temperate forest mineral soil, Soil Biol. Biochem., 42, 1028–1037, 2010.</li>
Kutsch, W., Persson, T., Schrumpf, M., Moyano, F. E., Mund, M., Andersson, S., and Schulze, E. D.: Heterotrophic soil respiration and soil carbon dynamics in the deciduous Hainich forest obtained by three approaches, Biogeochemistry, 100, 167–183, 2010.

Laganière, J., Angers, D. A., Pare, D., Bergeron, Y., and Chen, H. Y. H.: Black spruce soils accumulate more uncomplexed organic matter than aspen Soils, Soil Sci. Soc. Am. J., 75,

1125-1132, 2011.

30

- Kong, A. Y. Y. and Six, J.: Tracing root vs. residue carbon into soils from conventional and alternative cropping systems, Soil Sci. Soc. Am. J., 74, 1201–1210, 2010.
  Kramer, C., Trumbore, S., Froberg, M., Dozal, L. M. C., Zhang, D. C., Xu, X. M., Santos, G. M.,
- ecosystem carbon balance, Glob. Change Biol., 17, 1167–1185, 2011.
   Kögel-Knabner, I., Guggenberger, G., Kleber, M., Kandeler, E., Kalbitz, K., Scheu, S., Eusterhues, K., and Leinweber, P.: Organo-mineral associations in temperate soils: integrating biology, mineralogy, and organic matter chemistry, J. Plant Nutr. Soil Sci., 171, 61–82, 2008.
- Osborne, B., Pilegaard, K., Rebmann, C., Saunders, M., Schmidt, M. W. I., Schrumpf, M., Seyfferth, J., Skiba, U., Soussana, J. F., Sutton, M. A., Tefs, C., Vowinckel, B., Zeeman, M. J., and Kaupenjohann, M.: Dissolved carbon leaching from soil is a crucial component of the net ecosystem carbon balance, Glob. Change Biol., 17, 1167–1185, 2011.
- mineral soils, J. Plant Nutr. Soil Sci., 171, 52–60, 2008.
  Kindler, R., Siemens, J., Kaiser, K., Walmsley, D. C., Bernhofer, C., Buchmann, N., Cellier, P., Eugster, W., Gleixner, G., Grunwald, T., Heim, A., Ibrom, A., Jones, S. K., Jones, M., Klumpp, K., Kutsch, W., Larsen, K. S., Lehuger, S., Loubet, B., McKenzie, R., Moors, E., Osborne, B., Pilegaard, K., Rebmann, C., Saunders, M., Schmidt, M. W. I., Schrumpf, M.,
- of organic matter by soil minerals investigations of density and particle-size fractions from two acid forest soils, J. Plant Nutr. Soil Sci., 165, 451–459, 2002.
   Kaiser, K., Mikutta, R., and Guggenberger, G.: Increased stability of organic matter sorbed to ferrihydrite and goethite on aging, Soil Sci. Soc. Am. J., 71, 711–719, 2007.
   Kalbitz, K. and Kaiser, K.: Contribution of dissolved organic matter to carbon storage in forest

Kaiser, K., Eusterhues, K., Rumpel, C., Guggenberger, G., and Kogel-Knabner, I.: Stabilization

# **BGD** 9, 13085–13133, 2012

Discussion Paper

**Discussion** Paper

**Discussion** Paper

**Discussion** Paper

Storage and stability of organic carbon in soil profiles

M. Schrumpf et al.





- Marschner, B., Brodowski, S., Dreves, A., Gleixner, G., Gude, A., Grootes, P. M., Hamer, U., Heim, A., Jandl, G., Ji, R., Kaiser, K., Kalbitz, K., Kramer, C., Leinweber, P., Rethemeyer, J., Schaeffer, A., Schmidt, M. W. I., Schwark, L., and Wiesenberg, G. L. B.: How relevant is recalcitrance for the stabilization of organic matter in soils?, J. Plant Nutr. Soil Sci., 171,
- <sup>5</sup> 91–110, 2008.


- Masiello, C. A., Chadwick, O. A., Southon, J., Torn, M. S., and Harden, J. W.: Weathering controls on mechanisms of carbon storage in grassland soils, Glob. Biogeochem. Cycle, 18, GB 4023, doi:10.1029/2004GB002219, 2004.
- Mendez-Millan, M., Dignac, M. F., Rumpel, C., Rasse, D. P., and Derenne, S.: Molecular dy-
- namics of shoot vs. root biomarkers in an agricultural soil estimated by natural abundance C-13 labelling, Soil Biol. Biochem., 42, 169–177, 2010.
  - Michalzik, B., Tipping, E., Mulder, J., Lancho, J. F. G., Matzner, E., Bryant, C. L., Clarke, N., Lofts, S., and Esteban, M. A. V.: Modelling the production and transport of dissolved organic carbon in forest soils, Biogeochemistry, 66, 241–264, 2003.
- <sup>15</sup> Mikutta, R., Kleber, M., Torn, M. S., and Jahn, R.: Stabilization of soil organic matter: association with minerals or chemical recalcitrance?, Biogeochemistry, 77, 25–56, 2006.
  - Mills, A. L.: Keeping in touch: microbial life on soil particle surfaces, Adv. Agronom., 78, 1–43, 2003.

Persson, T. and Wiren, A.: Effects of experimental acidification on C and N mineralization in forest soils, Agric. Ecosyst. Environ., 47, 159–174, 1993.

Persson, T., Lundkvist, H., Wiren, A., Hyvonen, R., and Wessen, B.: Effects of acidification and liming on carbon and nitrogen mineralization and soil organisms in mor humus, Water Air Soil Poll., 45, 76–96, 1989.

Poirier, N., Sohi, S. P., Gaunt, J. L., Mahieu, N., Randall, E. W., Powlson, D. S., and Ev-

- ershed, R. P.: The chemical composition of measurable soil organic matter pools, Org. Geochem., 36, 1174–1189, 2005.
  - Rasmussen, C., Torn, M. S., and Southard, R. J.: Mineral assemblage and aggregates control carbon dynamics in a California conifer forest, Soil Sci. Soc. Am. J., 69, 1711–1721, 2005.
    Rasse, D. P., Rumpel, C., and Dignac, M. F.: Is soil carbon mostly root carbon? Mechanisms for
- <sup>30</sup> a specific stabilisation, Plant Soil, 269, 341–356, 2005.
  - Rethemeyer, J., Grootes, P. M., Bruhn, F., Andersen, N., Nadeau, M. J., Kramer, C., and Gleixner, G.: Age heterogeneity of soil organic matter, Nucl. Instrum. Meth. B, 223, 521–527, 2004.



- Roscoe, R. and Buurman, P.: Tillage effects on soil organic matter in density fractions of a Cerrado Oxisol, Soil Tillage Res., 70, 107-119, 2003.
- Rumpel, C. and Kögel-Knabner, I.: Deep soil organic matter-a key but poorly understood component of terrestrial C cycle, Plant Soil, 338, 143-158, 2011.
- 5 Sah, S. P., Jungner, H., Oinonen, M., Kukkola, M., and Helmisaari, H. S.: Does the age of fine root carbon indicate the age of fine roots in boreal forests?, Biogeochemistry, 104, 91-102, 2011.
  - Salomé, C., Nunan, N., Pouteau, V., Lerch, T. Z., and Chenu, C.: Carbon dynamics in topsoil and in subsoil may be controlled by different regulatory mechanisms, Glob. Change Biol., 16, 416-426, 2009.
- 10

30

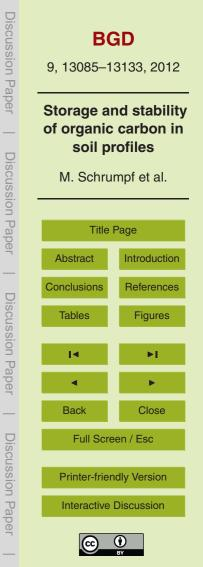
Sanaullah, M., Chabbi, A., Leifeld, J., Bardoux, G., Billou, D., and Rumpel, C.: Decomposition and stabilization of root litter in top- and subsoil horizons; what is the difference?. Plant Soil. 338, 127-141, 2011.

Sanderman, J. and Amundson, R.: A comparative study of dissolved organic carbon trans-

- port and stabilization in California forest and grassland soils. Biogeochemistry, 89, 309-327. 15 2008.
  - Schlichting, E. and Blume, H. P.: Bodenkundliches Praktikum, Verlag Paul Paney, Hamburg, 1964.

Schmidt, M. W. I., Rumpel, C., and Kögel-Knabner, I.: Particle size fractionation of soil containing coal and combusted particles, Eur. J. Soil Sci., 50, 515-522, 1999.

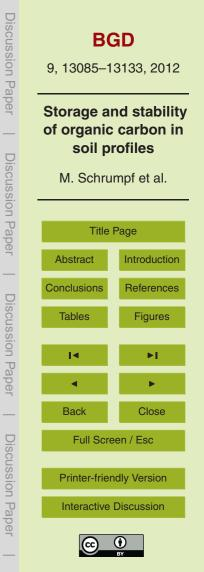
- Schmidt, M. W. I., Torn, M. S., Abiven, S., Dittmar, T., Guggenberger, G., Janssens, I. A., Kleber, M., Kögel-Knabner, I., Lehmann, J., Manning, D. A. C., Nannipieri, P., Rasse, D. P., Weiner, S., and Trumbore, S. E.: Persistence of soil organic matter as an ecosystem property, Nature, 478, 49-56, 2011.
- Schrumpf, M., Schulze, E. D., Kaiser, K., and Schumacher, J.: How accurately can soil organic carbon stocks and stock changes be quantified by soil inventories?, Biogeosciences, 8, 1193-1212, doi:10.5194/bg-8-1193-2011, 2011.
  - Schwertmann, U.: Differenzierung der Eisenoxide des Bodens durch Extraktion mit Ammoniumoxalat-Lösung, Zeitschrift für Pflanzenernährung, Düngung und Bodenkunde, 105. 194-202. 1964.
  - Six, J., Elliott, E. T., Paustian, K., and Doran, J. W.: Aggregation and soil organic matter accumulation in cultivated and native grassland soils, Soil Sci. Soc. Am. J., 62, 1367-1377, 1998.



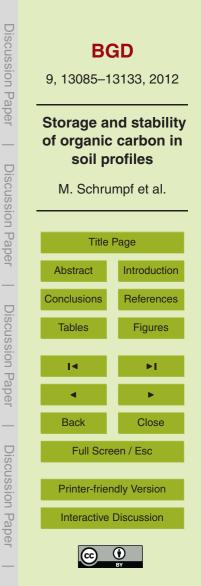
- Six, J., Schultz, P. A., Jastrow, J. D., and Merckx, R.: Recycling of sodium polytungstate used in soil organic matter studies, Soil Biol. Biochem., 31, 1193–1196, 1999.
- Sohi, S. P., Mahieu, N., Arah, J. R. M., Powlson, D. S., Madari, B., and Gaunt, J. L.: A procedure for isolating soil organic matter fractions suitable for modeling, Soil Sci. Soc. Am. J., 65, 1121–1128, 2001.

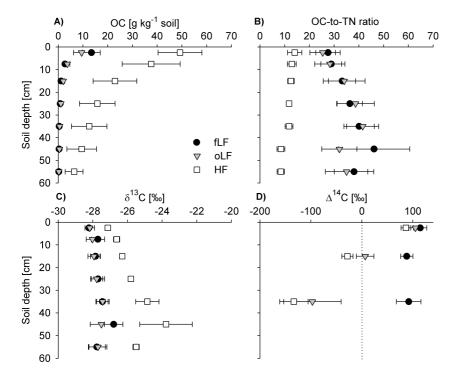
25

- Sohi, S. P., Mahieu, N., Powlson, D. S., Madari, B., Smittenberg, R. H., and Gaunt, J. L.: Investigating the chemical characteristics of soil organic matter fractions suitable for modeling, Soil Sci. Soc. Am. J., 69, 1248–1255, 2005.
- Steinhof, A., Adamiec, G., Gleixner, G., van Klinken, G. J., and Wagner, T.: The new C-14 analysis laboratory in Jena, Germany, Radiocarbon, 46, 51–58, 2004.
- Swanston, C. W., Caldwell, B. A., Homann, P. S., Ganio, L., and Sollins, P.: Carbon dynamics during a long-term incubation of separate and recombined density fractions from seven forest soils, Soil Biol. Biochem., 34, 1121–1130, 2002.
  - Swanston, C. W., Torn, M. S., Hanson, P. J., Southon, J. R., Garten, C. T., Hanlon, E. M.,
- and Ganio, L.: Initial characterization of processes of soil carbon stabilization using forest stand-level radiocarbon enrichment, Geoderma, 128, 52–62, 2005.
  - Tan, Z., Lal, R., Owens, L., and Izaurralde, R. C.: Distribution of light and heavy fractions of soil organic carbon as related to land use and tillage practice, Soil Tillage Res., 92, 53–59, 2007.
- Torn, M. S., Trumbore, S. E., Chadwick, O. A., Vitousek, P. M., and Hendricks, D. M.: Mineral control of soil organic carbon storage and turnover, Nature, 389, 170–173, 1997.
  - Torn, M. S., Swanston, C. W., Castanha, C., and Trumbore, S. E.: Storage and turnover of organic matter in soils, in: Biophysico-Chemical Processes Involving Natural Nonliving Organic Matter in Environmental Systems, edited by: Senesi, N., Xing, B., and Huang, P. M., John Wiley & Sons, Inc., Hoboken, NJ, USA, 215–268, 2009.
  - Trumbore, S.: Radiocarbon and soil carbon dynamics, Annu. Rev. Earth Planet. Sci., 37, 47–66, 2009.
  - Trumbore, S. E.: Comparison of carbon dynamics in tropical and temperate soils using radiocarbon measurements, Glob. Biogeochem. Cy., 7, 275–290, 1993.
- <sup>30</sup> Ugawa, S., Miura, S., Iwamoto, K., Kaneko, S., and Fukuda, K.: Vertical patterns of fine root biomass, morphology and nitrogen concentration in a subalpine fir-wave forest, Plant Soil, 335, 469–478, 2010.




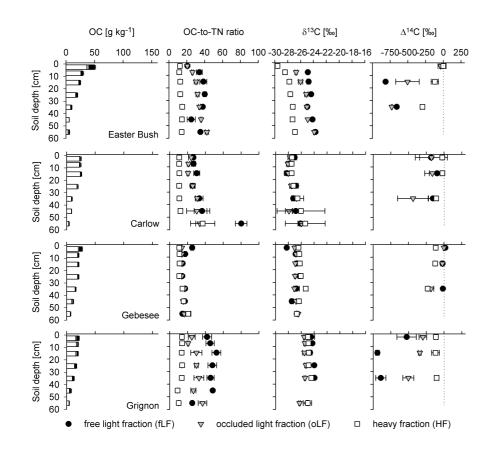
- Wagai, R., Mayer, L. M., and Kitayama, K.: Nature of the "occluded" low-density fraction in soil organic matter studies: a critical review, Soil Sci. Plant Nutr., 55, 13–25, 2009.
- Wander, M.: Soil organic matter fractions and their relevance to soil function, in: Soil Organic Matter in Sustainable Agriculture, edited by: Magdoff, F. and Weil, R. R., Advances in Agroecology, CRC Press Inc., Boca Raton, 67–102, 2004.
- Werner, R. A. and Brand, W. A.: Referencing strategies and techniques in stable isotope ratio analysis, Rapid Commun. Mass Spectrom., 15, 501–519, 2001.



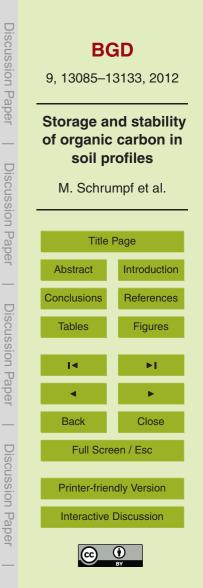


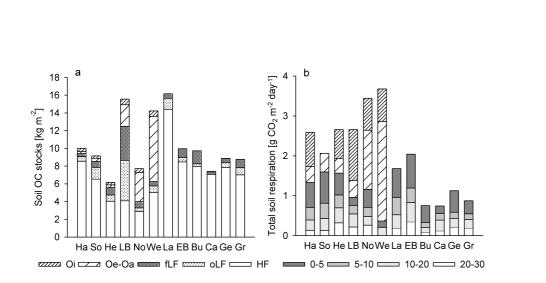
**Fig. 1.** Depth profiles of average **(A)** masses of OC in the fLF (free light fraction), oLF (occluded light fraction) and HF (heavy fraction) per kg soil, **(B)** OC-to-TN-ratios of fractions, **(C)**  $\delta^{13}$ C of OC in fractions, and **(D)**  $\Delta^{14}$ C values of OC in fractions of unplowed sites (Hainich, Hesse, Soroe, Bugac, Laqueuille, Norunda). As C4 grasses occurred at the grassland site Bugac it was excluded from the average of  $\delta^{13}$ C values. Error bars are standard errors (n = 6 except for  $\delta^{13}$ C n = 5). Wetzstein was not included because of different depth increments analysed (see Fig. S1). TN contents close to the detection limit in some subsoils probably contributed to greater variability of OC-to-TN ratios at depth.






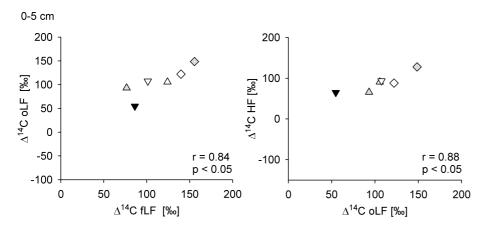
**Fig. 2.** Depth profiles of average masses of OC in the fLF, oLF and HF per kg soil, the OCto-TN-ratios of fractions, the  $\delta^{13}$ C of OC in fractions, and the  $\Delta^{14}$ C values of OC in density fractions for the cropland sites Carlow, Gebesee, and Grignon, and the plowed grassland site Easter Bush (fLF: free light fraction, oLF: occluded light fraction; HF: heavy fraction).



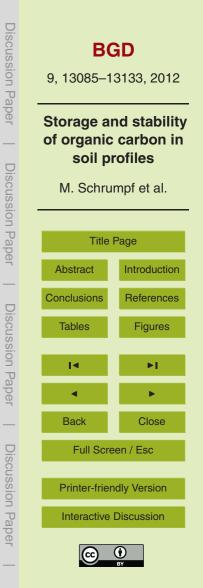


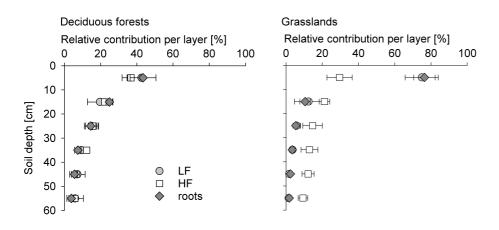
**Fig. 3.** The left graph **(a)** presents soil OC stocks of the litter layer (Oi, Oe-Oa) and in density fractions (fLF: free light fraction, oLF: occluded light fraction, HF: heavy fraction) of the mineral soil (0–30 cm); the right graph **(b)** C mineralization rates per unit area for each studied soil layer (Wetzstein: first bar below Oe-Oa is 0–10 cm, second bar 10–30 cm).



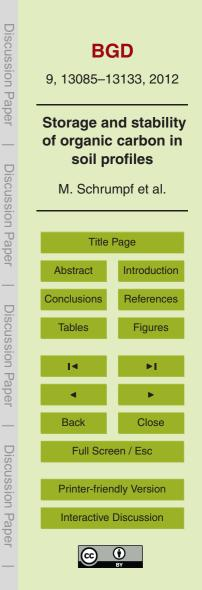


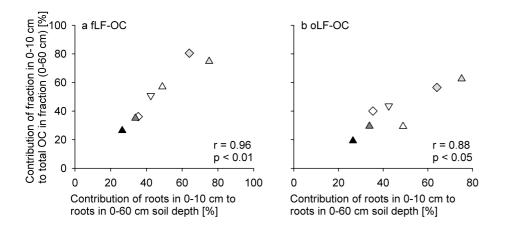
**Fig. 4.** Relation between the  $\Delta^{14}$ C of fLF (free light fraction) and oLF (occluded light fraction) (left), and between the OC of the oLF and HF (heavy fraction) at 0–5 cm soil depth. Only undisturbed sites having no fossil C are shown (Hainich, Hesse, Soroe, Bugac, Laqueuille, Norunda).

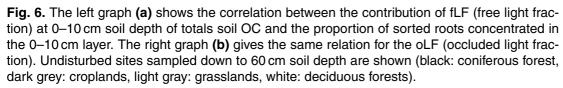





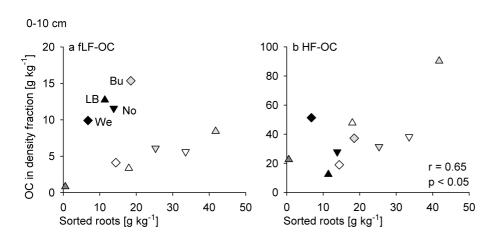
**Fig. 5.** Relative contributions of 10 cm depth increments to total stocks in 0-60 cm (100 %) of OC with LF (light fraction) and HF (heavy fraction) and roots sorted out during sample preparation. Averages for deciduous forest and undisturbed grassland sites are shown.



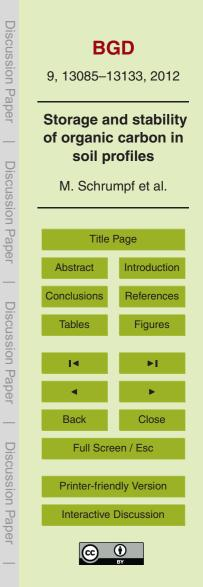


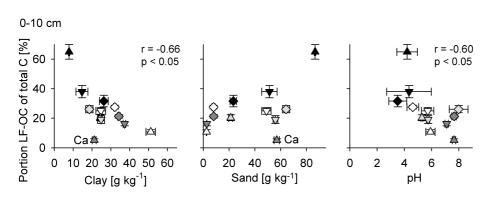




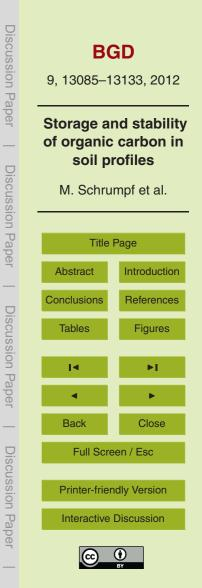


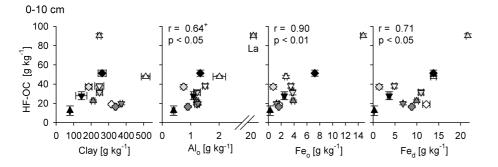
**Fig. 7.** Correlation between the amounts of sorted out roots in 0–10 cm with OC in the fLF (free light fraction, left graph) and OC in the HF (heavy fraction, right graph) for the study sites. Cropland sites Gebesee and Grignon were ploughed before sampling and therefore excluded (black: coniferous forest, dark grey: croplands, light gray: grasslands, white: deciduous forests).



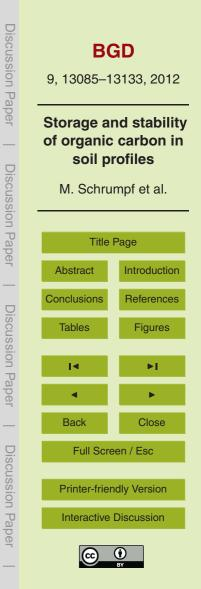


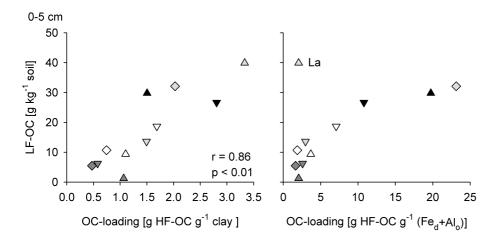
**Fig. 8.** Relation of the contribution of the LF (light fraction) at 0–10 cm soil depth to total OC to clay and sand content, and pH at 0–10 cm soil depth (black: coniferous forest, dark grey: croplands, light gray: grasslands, white: deciduous forests).



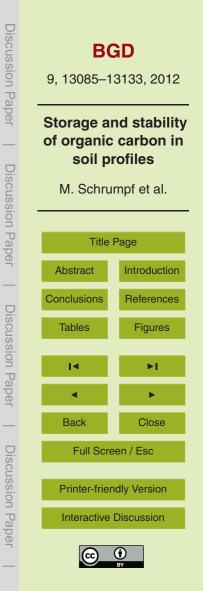


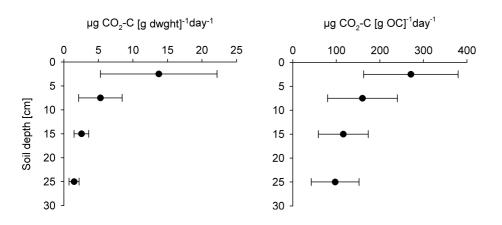
**Fig. 9.** Relation of the HF (heavy fraction)-OC per gram soil at 0–10 cm soil depth to concentrations of clay, oxalate-extractable AI ( $AI_o$ ) and Fe ( $Fe_o$ ), and dithionite-extractable Fe ( $Fe_d$ ). Note, the x-axis break before the data point of the site Laqueuille (Andosol, La) for  $AI_o$ , which was excluded from the correlation analyses (black: coniferous forest, dark grey: croplands, light gray: grasslands, white: deciduous forests).






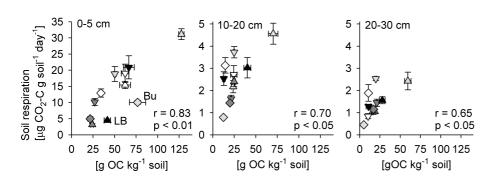
**Fig. 10.** Correlation between the amount of the LF (light fraction)-OC at 0–5 cm soil depth and HF (heavy fraction)-OC normalized to clay (left figure) and dithitonite-extractable Fe (Fe<sub>d</sub>) plus oxalate extractable AI (Al<sub>o</sub>) (black: coniferous forest, dark grey: croplands, light gray: grasslands, white: deciduous forests).



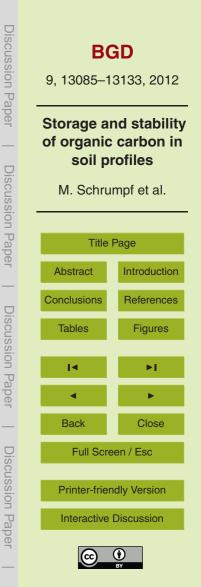


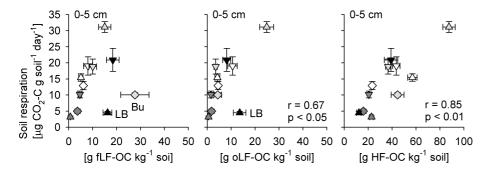
**Fig. 11.** Average C mineralization in the mineral soil over 20 days across all sites, given per g soil dry weight and per g OC ( $\pm$  standard deviation).






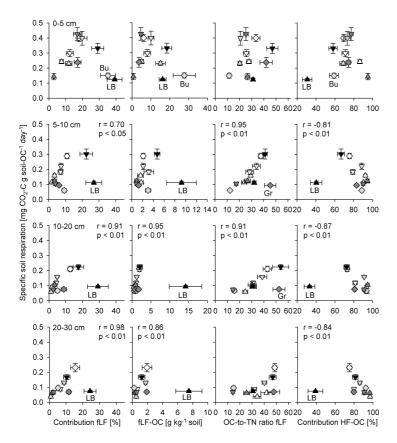
**Fig. 12.** Soil respiration per gram dry soil as related to OC concentrations for three soil depths (black: coniferous forest, dark grey: croplands, light gray: grasslands, white: deciduous forests).



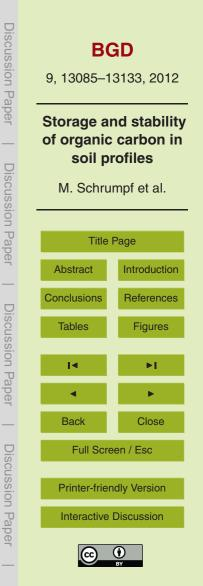


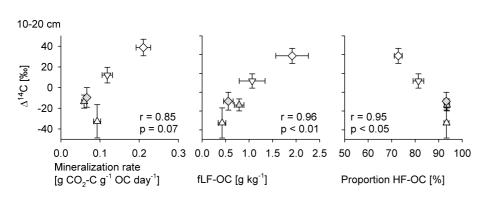
**Fig. 13.** Soil respiration per gram soil in relation to fLF-OC, oLF-OC and HF-OC per dry weight soil at 0–5 cm depth (fLF free light fraction, oLF occluded light fraction, HF heavy fraction, black: coniferous forest, dark grey: croplands, light gray: grasslands, white: deciduous forests).

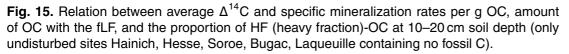





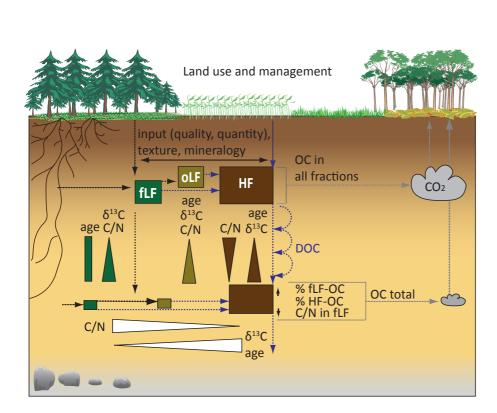
**Fig. 14.** Specific soil respiration per gram OC in relation to the proportion of free light fraction OC (fLF-OC), heavy fraction OC (HF-OC), the amount of fLF-OC per gram soil and the OC-to-TN ratio of the fLF for soil depths 0–5 cm, 5–10 cm, 10–20 cm, 20–30 cm. The sites Le Bray (black filled triangle up, LB) and Grignon (dark grey diamond, Gr) were excluded from correlation analyses (see text for details) (black: coniferous forest, dark grey: croplands, light gray: grasslands, white: deciduous forests).











**Discussion** Paper **Title Page** Abstract Introduction Conclusions References **Discussion** Paper Tables Figures Close Back Full Screen / Esc **Discussion** Paper **Printer-friendly Version** Interactive Discussion

BGD

9, 13085–13133, 2012

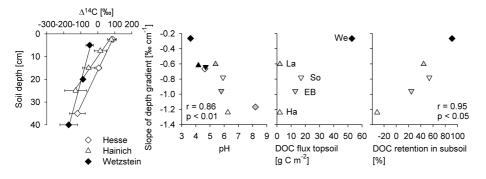
Storage and stability of organic carbon in

soil profiles

M. Schrumpf et al.

Discussion Paper

Fig. 16. Summary of characteristics of density fractions in topsoil and subsoil layers and their relation to soil respiration (fLF: free light fraction, oLF: occluded light fraction, HF: heavy fraction, C/N: OC-to-TN ratio, DOC: dissolved organic carbon).



**Fig. 17.** The left graph shows examples for depth declines of  $\Delta^{14}$ C in the heavy fraction for three of the study sites. The three graphs to the right show the relation between the slope of the decline of HF  $\Delta^{14}$ C with soil depth and (1) pH values of the upper 30 cm of the soil, (2) dissolved OC fluxes in the topsoil (values taken from Kindler et al., 2011), and (3) OC retention in the subsoil (values taken from Kindler et al., 2011) (black: coniferous forest, dark grey: croplands, light gray: grasslands, white: deciduous forests).

