Biogeosciences Discuss., 9, 9759–9790, 2012 www.biogeosciences-discuss.net/9/9759/2012/ doi:10.5194/bgd-9-9759-2012 © Author(s) 2012. CC Attribution 3.0 License.



This discussion paper is/has been under review for the journal Biogeosciences (BG). Please refer to the corresponding final paper in BG if available.

# Interactions between leaf nitrogen status and longevity in relation to N cycling in three contrasting European forest canopies

L. Wang<sup>1</sup>, A. Ibrom<sup>2</sup>, J. F. J. Korhonen<sup>3</sup>, K. F. Arnoud Frumau<sup>4</sup>, J. Wu<sup>2</sup>, M. Pihlatie<sup>3</sup>, and J. K. Schjoerring<sup>1</sup>

<sup>1</sup>Plant and Soil Science Section, Department of Plant and Environmental Sciences, Faculty of Sciences, University of Copenhagen Thorvaldsensvej 40, 1871 Frederiksberg C, Denmark

<sup>2</sup>Technical University Denmark, Department of Chemical and Biochemical Engineering, Centre for Ecosystem and Environmental Sustainability, Lyngby, Denmark


<sup>3</sup>Department of Physics, P.O. Box 48, 00014 University of Helsinki, Finland

<sup>4</sup>ECN, Environmental Assessment group, P.O. Box 1, 1755 ZG, Petten, The Netherlands

Received: 4 July 2012 - Accepted: 16 July 2012 - Published: 31 July 2012

Correspondence to: J. K. Schjoerring (jks@life.ku.dk)

Published by Copernicus Publications on behalf of the European Geosciences Union.




## Abstract

Seasonal and spatial variations in foliar nitrogen (N) parameters were investigated in three European forests with different tree species, viz. beech (*Fagus sylvatica* L.), Douglas fir (*Pseudotsuga menziesii*, Mirb., Franco) and Scots pine (*Pinus sylvestris* L.) in Dependent The Netherlands and Finland, respectively. This was done in order to obtain

Denmark, The Netherlands and Finland, respectively. This was done in order to obtain information about functional acclimation, tree internal N conservation and its relevance for both ecosystem internal N cycling and foliar N exchange with the atmosphere.

Leaf N pools generally showed much higher seasonal variability in beech trees than in the coniferous canopies. The concentrations of N and chlorophyll in the beech leaves were synchronized with the seasonal course of solar radiation implying close physio-

- <sup>10</sup> were synchronized with the seasonal course of solar radiation implying close physiological acclimation, which was not observed in the coniferous needles. During phases of intensive N metabolism in the beech leaves, the  $NH_4^+$  concentration rose considerably. This was compensated for by a strong pH decrease resulting in relatively low  $\Gamma$ values (ratio between tissue  $NH_4^+$  and  $H^+$ ). The  $\Gamma$  values in the coniferous were even
- <sup>15</sup> smaller than in beech, indicating low probability of NH<sub>3</sub> emissions from the foliage to the atmosphere as an N conserving mechanism. The reduction in foliage N content during senescence was interpreted as N re-translocation from the senescing leaves into the rest of the trees. The N re-translocation efficiency ( $\eta_r$ ) ranged from 37 to 70% and decreased with the time necessary for full renewal of the canopy foliage. Compar-
- <sup>20</sup> ison with literature data from in total 23 tree species showed a general tendency for  $\eta_r$  to on average be reduced by 8% per year the canopy stays longer, i.e. with each additional year it takes for canopy renewal. The boreal pine site returned the lowest amount of N via foliage litter to the soil, while the temperate Douglas fir stand which had the largest peak canopy N content and the lowest  $\eta_r$  returned the highest amount
- of N to the soil. These results support the hypothesis that a high N status, e.g. as a consequence of chronically high atmospheric N inputs, increases ecosystem internal over tree-bulk-tissue internal N cycling in conifer stands. The two evergreen tree species investigated in the present study behaved very differently in all relevant parameters, i.e.




needle longevity, N<sub>c</sub> and  $\eta_r$ , showing that generalisations on tree internal vs. ecosystem internal N cycling cannot be made on the basis of the leaf habit alone.

# 1 Introduction

- Forests cover 44 % of the land area in Europe (FAO, 2006). Nitrogen (N) fluxes and
  turnover in forests are therefore relevant for biogeochemical cycling of N in Europe (Sutton et al., 2011). Forest ecosystems are generally considered to be adapted to N limitation rather than N excess (Vitousek and Howarth, 1991; Rennenberg et al., 1998; Aerts, 1996; Xia and Wan, 2008). Due to deposition of atmospheric NH<sub>3</sub>, the critical N load for European forest ecosystems may often be exceeded (Cape et al., 2009; Pinho et al., 2012). This may in turn lead to elevated concentrations of NH<sub>4</sub><sup>+</sup> and organic N
- et al., 2012). This may in turn lead to elevated concentrations of NH<sub>4</sub><sup>+</sup> and organic N compounds in the trees and NH<sub>3</sub> emission events (Rennenberg et al., 1998; Fowler et al., 2009). The physiological drivers controlling the direction and magnitude of NH<sub>3</sub> exchange between trees and the atmosphere are not well established. For this reason, more information about seasonal changes in plant N status and turnover is required to improve modelling of NH<sub>3</sub> exchange over forest ecosystems (Massad et al., 2008,
  - 2010).

Even under conditions with high atmospheric N deposition loads to forests, internal N fluxes between the trees and the soil (ecosystem internal cycling) and within trees (tree internal cycling) are generally larger than the external N fluxes associated with leaching

- and gaseous emissions (Gundersen, 1998; Nadelhoffer et al., 1999). Ecosystem internal N cycling takes place via processes such as litter production, mineralisation and root uptake, while tree internal N cycling occurs via assimilation, re-translocation and storage. By these processes, large amounts of N are kept plant available in the system and are being moderately protected against immobilisation in stable soil organic
  compounds or losses via leaching and gaseous emission. N in the ecosystem internal
- cycle is more prone to being lost than N in the tree internal cycle, although foliar N may




contribute to  $NH_3$  emission in fertile systems under conditions with low atmospheric  $NH_3$  concentrations (Wang et al., 2011).

Internal N re-translocation and cycling patterns in trees are seasonally programmed and closely linked to tree phenology. For instance, in deciduous trees, leaf N tends to

- <sup>5</sup> be translocated into the woody roots and/or the trunks before leaf fall, to support tree growth in the following spring. In evergreen trees, N stored in previous-years leaves can nourish new leaf growth and, especially in most conifers, the youngest age class of needles are the main sites of N storage (Millard and Grelet, 2010). In N-limited forests, trees face a relatively high selection pressure to balance the N economy with acquisition, retention and remobilization (Pearson et al., 2002). Knowledge about inter-
- action between foliar N status and N re-translocation efficiency in tree species differing in leaf longevity is still limited.

It can be hypothesized that deciduous canopies will distribute N more closely according to the needs for photosynthesis than is the case for longer-lived conifer needles and

- that the proportion of tree internal N re-translocation in general will be larger in deciduous canopies than in coniferous canopies. Along with this it will be expected that N pollution may lead to an opening of the N cycle, i.e. increase the importance of ecosystem internal over tree internal N cycling with the consequence of higher probability of N losses via leaching and gaseous emissions. To test these hypotheses, the objective
- of the present work was to investigate the distribution of N pools within the canopies of different forests and relate this distribution to factors and plant strategies controlling leaf development throughout the seasonal course of a vegetation period. The experimental sites included a deciduous and a coniferous forest situated in strong and medium N polluted areas in temperate Europe (The Netherlands and Denmark, respectively)
- <sup>25</sup> together with a conifer forest in Central Finland with low N pollution. Different N parameters such as chlorophyll, N concentration per unit dry matter, C/N ratio, soluble  $NH_4^+$ ,  $H^+$ , and the N content per unit leaf surface area were measured in order to obtain information on the relation to  $CO_2$  assimilation, tree and ecosystem internal N cycling, and potential for  $NH_3$  exchange with the atmosphere.



### 2 Materials and methods

## 2.1 Site description and sampling of plant material

The experimental sites included a Danish beech forest, a Dutch Douglas fir forest and a Finnish Scots pine forest. Details of the three localities are given in Table 1. The mean annual air temperatures in the experimental years were 9.2 and 8.6 °C for the beech forest, 10.2, 10.2 and 8.7 °C for the fir forest and 3.2 and 3.9 °C for the pine forest (Fig. 1). The corresponding precipitation values were 794 and 703 mm, 825, 735 and 780 mm, and 903 and 496 mm (Fig. 1).

It is important to note that the pollution with atmospheric N components differed largely between the sites. The average atmospheric  $NH_3$  concentrations at the Dutch Douglas fir site was much higher  $(3.9 \,\mu\text{g}\,\text{NH}_3\text{-N}\,\text{m}^{-3})$  than at the Danish beech forest site  $(1.3 \,\mu\text{g}\,\text{NH}_3\text{-N}\,\text{m}^{-3})$  and at the Finish pine site  $(0.1 \,\mu\text{g}\,\text{NH}_3\text{-N}\,\text{m}^{-3})$ . The  $NH_3$  concentrations were measured with denuders at the sites and are annual averages from monthly integrating samples (Flechard et al., 2011).

15


20

25

Leaves and needles were collected once or twice per month in 2008 and 2009 from the top (representing sun branches) and base (shade branches) of the crowns of 4 sample trees. In addition, monthly samples were taken in the fir forest in 2010. The needle samples were collected to obtain a representative mixture of different age classes. All plant samples were quickly weighed and frozen in liquid nitrogen upon sampling. Representative subsamples were lyophilized or oven dried at 70 °C.

## 2.2 Leaf analyses

Chlorophyll a (Chl *a*) and chlorophyll b (Chl *b*) concentrations in the leaves and needles were measured because these parameters are useful indicators of the physiological activity and degree of senescence of the tissues. Extraction of chlorophyll was carried out by use of methanol for beech leaves, while dimethyl sulfoxide (DMSO) was used for coniferous needles. For analysis of bulk tissue  $NH_4^+$  concentrations and pH,



frozen leaves were ground in 10 mM formic acid or milli-Q water, respectively.  $NH_4^+$  was analyzed using fluorometric detection after derivatization with *o*-pthaldialdehyde by FLUOstar (BMG LABTECH, Germany). For bulk tissue pH measurements, 0.2 g of leaf tissue was homogenized in a mortar on ice using 2 ml of deionized water with a little sand. The homogenate was centrifuged at 14 000 g (4 °C) for 10 min and pH in the supernatant measured with a microelectrode (Metrohm, Herisau, Switzerland).

The  $NH_3$  emission potential of bulk tissue extract was estimated based on the parameter  $\Gamma$  which is defined as:

$$\Gamma = \frac{\left[\mathsf{NH}_4^+\right]}{\left[\mathsf{H}^+\right]}$$

5


where  $[NH_4^+]$  and  $[H^+]$  are the  $NH_4^+$  concentration and the proton concentration  $([H^+]=10^{-pH})$  in the extracts, respectively.

Dried samples were analysed for total C and N by mass spectrometry in a system consisting of an ANCA-SL Elemental Analyzer coupled to a 20-20 Tracermass Mass spectrometer (SerCon Ltd., Crewe, UK).

# 15 2.3 Calculation of canopy N content and N re-translocation from senescing leaves and needles

The canopy N content (N<sub>c</sub>), i.e. the N content of the leaves or needles per unit ground area, was calculated as the product of the measured leaf area index (LAI) and the N content per unit leaf area using measured N concentrations and specific leaf areas

- <sup>20</sup> (SLA) from beech leaves (30 and  $15 \text{ m}^2 \text{ kg}^{-1}$  for leaves in canopy top and base, respectively) and Douglas fir needles (79 and  $54 \text{ m}^2 \text{ kg}^{-1}$  for canopy top and base, respectively). For the boreal pine stand, N<sub>c</sub> was calculated as the product of average needle N content, obtained in the present study, and estimated needle masses (466 g DW m<sup>-2</sup>) that were derived from biometric relationships based on measured trunk diameters at
- 1.3 m and tree heights as input (Repola, 2009).



The N re-translocation in beech was estimated as the product of the measured LAI and the difference in N content per unit leaf area in summer and that of fallen leaves. In the conifer stands the fallen needles were separated from the rest of the litter. The annual dry mass of green and active needles that were later shed in a year was esti-<sup>5</sup> mated as the product of a published mass loss factor between green and brown needles (1 × 1.53<sup>-1</sup>, Helmisaari, 1992) and the measured amount of needle litter production. This needle mass was then multiplied with the differences in N contents between green and brown needles. From mass balance equations and litter production the mass loss factor for the Dutch fir forest was estimated to be 1 × 1.48<sup>-1</sup>, i.e. very similar to that of pine.

# 3 Results

25


# 3.1 Chlorophyll in leaves and needles

Both the chlorophyll concentration and the Chl *a*/Chl *b* ratio in beech increased steeply (Fig. 2a1, a2) during the first half of the vegetation period (May to August), i.e. far be-<sup>15</sup> yond the leaf expansion phase, which lasted only until June. Senescence started at the end of September and was accompanied by a strong decrease in chlorophyll concentration and subsequent sharp reduction of Chl *a*/Chl *b*. (Fig. 2, a2). Totally different from the deciduous trees, the chlorophyll concentration as well as the Chl *a*/Chl *b* in the evergreen trees remained constant throughout the seasons (Fig. 2b1, b2, c1, c2).

<sup>20</sup> In general, the chlorophyll concentration at the canopy base was larger than that at the canopy top in both deciduous and coniferous trees.

# 3.2 Total nitrogen and carbon concentrations

The seasonal pattern of foliar dry matter N concentration differed among the two leaf habits (Fig. 3a1, b1, c1). The highest N concentrations were observed in beech leaves, peaking at about 3.5 % in very young leaves and thereupon steadily declining to around




1% in senescent leaves. In the late summer period of both observed years, senescence started earlier and the reduction in N concentration progressed faster in leaves in the top of the beech canopy, i.e. sun crown leaves, compared to leaves at the base, i.e. shade crown leaves (Fig. 3a1).

- The N concentration in Douglas fir needles did not show any seasonal trend but 5 varied almost randomly between 1.5 and 2.2%. In the Scots pine needles, the N concentration increased steadily from around 1% to 1.3% over the summer period and thereafter gradually declined over the following winter and spring. The beech and Scots pine canopies had slightly larger N concentrations at the canopy base compared to the
- top, while the Douglas fir trees had similar N concentrations in both canopy layers. 10 The midsummer N concentration was largest in beech leaves (2.5%) compared to Douglas fir (2%) and the boreal pine (1.5%). The ratio between C and N was relatively low, around 11, in very young beech leaves, but increased dramatically to above 40 during senescence, reflecting N re-translocation from the senescing beech leaves
- into the tree (Fig. 3a2). Douglas fir needles had a relatively constant C/N around 25 15 (Fig. 3b2, Table 2), while Scots pine needles during most of the season had values above 40 (Fig. 3c2), i.e. 10% higher than the beech leaves that were shed from the trees in autumn. Beech leaves had the lowest N content per unit surface area and showed a progressive decline compared to needles of fir and pine, which showed lit-
- tle seasonal variation (Fig. 3a3, b3, c3). The vertical variation in beech leaves was 20 strongest with shade leaves containing only 50% of the N per unit leaf area compared to the sun crown leaves. Douglas fir shade needles contained approx. 30 % less N, i.e.  $2.3 \text{ gNm}^{-2}$ , than the sun crown needles with approximately  $3.4 \text{ gNm}^{-2}$ . In contrast, the N content in pine needles was similar at both heights within the canopy, attaining a
- value of around  $3.3 \,\mathrm{g}\,\mathrm{N}\,\mathrm{m}^{-2}$ . 25

# 3.3 Bulk tissue $NH_4^+$ and ratio between $NH_4^+$ and $H^+$ ( $\Gamma$ value)

Surprisingly high bulk tissue  $NH_4^+$  concentrations, 10 mM in the top canopy leaves, were measured in very young beech leaves sampled in the canopy top just after bud break.



In fully developed green leaves, bulk tissue NH<sub>4</sub><sup>+</sup> levels were relatively low (around 0.5–1.0 mM), but increased during senescence (Fig. 4a1). Tissue  $NH_{4}^{+}$  concentrations in Douglas fir needles were on average around 1.3 mM in base needles and 0.8 mM in top needles, except for the first summer period, where lower values were recorded (Fig. 4b1). Scots pine needles had  $NH_{4}^{+}$  concentrations around 0.4 mM, increasing to about 0.6 mM during the summer period, but showed smaller seasonal variation than the other two species (Fig. 4c1).


Bulk tissue  $\Gamma$  (Fig. 4a3, b3, c3), the ratio between tissue concentrations of NH<sup>4</sup> (Fig. 4a1, b1, c1) and H<sup>+</sup> (Fig. 4a2, b2, c2), was calculated as a simple indicator for comparison of  $NH_2$  exchange potential among the different tree species. The seasonal 10 variation of  $\Gamma$  values in beech leaves paralleled that of bulk tissue H<sup>+</sup> rather than that of  $NH_{A}^{+}$  concentration. Consequently, due to low pH in the young beech leaves,  $\Gamma$  values also turned relatively low (200–400). Beech  $\Gamma$  values peaked at around 400–500 during late summer, but decreased again to around 200 during senescence (Fig. 4a3). This decline occurred in spite of increasing NH<sub>4</sub><sup>+</sup> concentrations due to the substantial de-15 crease in bulk tissue pH (Fig. 4a2).

The coniferous trees exhibited much lower  $\Gamma$  values than the beech (Fig. 4). Douglas fir trees showed clear differences in  $\Gamma$  values between needles in the top and the base of the canopies. The largest  $\Gamma$  values, fluctuating between 20 and 120, were recorded in the base needles due to higher  $NH_4^+$  concentrations and lower  $H^+$  (higher pH). In the 20 top layer,  $\Gamma$  in Douglas fir needles consistently remained very low (< 10 in most cases). Scots pine showed only moderate differences in  $\Gamma$  values between needles between the top and the base of the canopy (Fig. 4a3). In both layers, the  $\Gamma$  values reached a minimum of around 10 during late summer and increased to around 40 during the winter and spring.

25

#### 3.4 Canopy nitrogen contents, N re-translocation and foliar litter production

The foliage N concentration data obtained in this study were combined with field data from the intensively investigated forest sites in order to obtain information on N cycling



in the tree stands and in the ecosystems (see Sect. 2.3). Table 2 gives an overview on how the C/N ratio differed between the green and fully active leaves/needles and the brown senescent ones. The change in foliar N content was used to calculate leaf N stocks and fluxes on ecosystem scale. During senescence the C/N ratio increased by

<sup>5</sup> 37 % to 50 %. The reduction in N concentration is like in many other studies interpreted as being caused by tree internal N re-translocation, despite possible other mechanisms that might lead to the same phenomenon (see further discussion in 4.3).

The average longevity of the leaves and needles differed not only between the deciduous and the evergreen canopies but as well among the two coniferous tree species

- <sup>10</sup> (Table 2). The needles were kept longer in the Douglas fir stand compared to the boreal pine stand. Very large differences between the sites were shown in the values for peak summer canopy N content ( $N_c$ ). The N content of the temperate Douglas fir canopy was 4–5 times larger than those in the two other forests, which had very similar  $N_c$  despite their different leaf habits.
- The ratios between the fraction of tree internal N cycling (F<sub>i</sub>, i.e. N re-translocation) and ecosystem internal N cycling (F<sub>e</sub>, i.e. the N flux in total aboveground litter), was calculated as 60 %, 50 % and 89 % for the beech, the fir and the pine forests, respectively (Table 2). In the beech forest intensive fruit production increased the N flux in the litter by 60 % compared to normal years. In such normal years F<sub>i</sub>/F<sub>e</sub> would most probably be higher. The fraction F<sub>i</sub>/F<sub>e</sub> depended on the combined effects of the amount and longevity of leaves in relation to the rate of litter production from structural and reproductive plant material. All these factors differed across the investigated forests. The forest with the lowest N status had the highest F<sub>i</sub>/F<sub>e</sub>.

The absolute amount of N re-translocation was very similar between the two temperate sites (4.4 and 3.4 g N m<sup>-2</sup> yr<sup>-1</sup>), despite their contrasting leaf habit and N<sub>c</sub>, while the boreal site re-translocated much less (1.7 g N m<sup>-2</sup> yr<sup>-1</sup>). In relative terms, this picture changed completely. The fraction of N re-translocation relative to the initial N content in the green leaves, or in other words the N re-translocation efficiency ( $\eta_r$ ) was lowest in the Douglas fir stand (37 %) and similar among the temperate beech (70 %) and the



boreal pine stand (62%). The  $\eta_r$  decreased strongly with increasing time it takes on average to renew the foliage completely (Fig. 5). For comparison, we also show similar literature data on this relationship (Staaf, 1982; Son and Gover, 1991; Näsholm et al., 1994; Reich et al., 1995; Escudero and Mediavilla, 2003) in the same graph. When N


- <sup>5</sup> re-translocation was related to N<sub>c</sub>, the contrasts between the sites became even more obvious. Assuming steady state of N<sub>c</sub> in the time scale of a few years, we calculated the amount of N that was invested in new leaves during year 2009. The N investment in new foliage is by definition strictly related to the N<sub>c</sub> and the averaged longevity of leaves or needles. More interesting is how much of this is covered by formerly re-translocated
- <sup>10</sup> N and which additional amount needs to be taken from either external N uptake or tree internal reorganisation of N reserves. The resulting additional N-uptake, which is numerically identical with the N flux in foliage litter production, ranged between 19 and 30% of N<sub>c</sub> with beech having the highest and pine the lowest value (Table 2).

### 4 Discussion

# 15 4.1 Differences in seasonal and spatial variation of foliar N concentrations in tree canopies across the investigated forest stands

Foliar N concentrations in beech trees decreased during spring as the leaves expanded and increased in dry matter weight over only a few weeks. During this phase the leaf N was diluted by the build-up of C rich leaf structural material. Thereafter the N concentrations remained constant until the onset of senescence, when N became remobilized from the leaves to perennial woody parts, leading to a rapid decrease in both the N and chlorophyll concentrations (Figs. 3a1 and 2a1; see also Bauer et al., 1997; Millard and Grelet, 2010). The intensive N re-translocation is necessary to conserve N for leaf establishment in spring independently of soil N availability (Santa-Regina and

<sup>25</sup> Tarazona, 2001). The N re-translocation efficiency was about 55 % and 76 % for leaves at the canopy base and top of the beech trees, respectively. Similar values have been



observed for beech trees at different sites in The Netherlands (Staaf, 1982) and in Japan (Yasumura et al., 2005). Beech leaves at the top and the base of the canopy started the growing season with similar dry matter N concentrations, whereupon the base leaves attained higher N concentrations during summer and autumn, reflecting higher chlorophyll concentrations (Fig. 2a1).


5

10

Increasing chlorophyll concentrations and Chl a/Chl b ratio in beech trees during the mature green leaf period in June–August (Fig. 2a1) reflects physiological acclimation to increased irradiation. Chlorophyll a participates directly in the light requiring reactions of photosynthesis, while chlorophyll b is an accessory antenna pigment acting indirectly in photosynthesis by transferring the absorbed light to chlorophyll a.


The evergreen coniferous trees showed much smaller seasonal changes in N pools, including total N,  $NH_4^+$  and chlorophyll, compared to the deciduous beech trees (Figs. 2, 3 and 4). The analysed needle samples included both current year needles as well as needles from previous years, which may have dampened seasonal changes in N pools.

- <sup>15</sup> Minor differences in N concentration between different age classes of Douglas fir have previously been observed at the Dutch site, older needles having slightly higher N values than young needles as was also the case for sunlit compared to shade needles (Evers et al., 1991). Slightly higher N concentrations in older needles compared to current year needles was later confirmed by Boxman et al. (1995) and Koopmans
- et al. (1997). Similar differences in N concentration between young and old needles also occurred in other conifer species (Chapin and Kedrowski, 1983; Hatcher, 1990; Gebauer and Schulze, 1991; Thomas and Mead, 1992). These changes in N concentration reflect that N stored in older needles becomes remobilized to newly emerging and re-growing old needles (Millard and Grelet, 2010).
- Evergreen conifers in boreal forests such as the Finnish site studied in the present work have evolved a conservative mechanism of nutrient turnover in order to cope with the relatively infertile soil conditions (Chabot and Hicks, 1982; Givnish, 2002). Their needles are persistent and serve as significant storage organs for carbohydrate and nutrients such as N. This storage reservoir can effectively buffer plant requirements



when nutrients are not available for uptake from the soil under adverse conditions such as the drought period which occurred in 2009 at the Finnish site (Fig. 1c). Storage forms of N, e.g. vegetative storage proteins, are under these conditions converted to more metabolically active forms, thereby maintaining an overall relatively stable N sta-

- <sup>5</sup> tus (Fig. 3b1, see also Chabot and Hicks, 1982; Millard and Grelet, 2010). The retranslocation of N in Scots pine needles in Finland has been estimated to be around 73% (Helmisaari, 1992). Across a number of evergreen shrubs and trees, the N retranslocation efficiency was on average reported to be 50% (Aerts, 1996; Santa-Regina and Tarazona, 2001; see Fig. 5).
- <sup>10</sup> The higher plasticity of the N contents and chlorophyll concentrations in beech, even after full leaf development, compared to the coniferous trees supported our initial hypothesis that the short lived leaves in deciduous canopies are more flexible to adjust their functioning according to the seasonally changing weather conditions during the vegetation period. The higher degree of shade modification in beech leaves (50 % re-
- <sup>15</sup> duced N content per unit area in shade leaves) as compared to the coniferous canopies shows that beech trees can account for micrometeorlocal gradients comparably closely. There were also differences between the evergreen canopies – the fir canopy showed still significant shade modification (30%), the pine forest not. It is obvious that the higher LAI leads to stronger photosynthetically active radiation (PAR) extinction in the
- fir canopy as compared to the pine forest and, consequently, shade modification is necessary to maintain needles in dark canopy zones. With regard to shade modification the leaf habit is important for the leaf structural development. In deciduous canopies leaves can develop according to the local conditions which might vary little over the course of a year. In conifer canopies leaves live longer and thus their relative position
- in the crown can change due to growth of new branches in the top. N economy can lead to transient physiological modification to transient shading but needle structures stay more or less the same. This might set limits on shade modification in dense growing conifer canopies compared to deciduous canopies. The findings of this study support this relationship.



## 4.2 Seasonal variations in bulk tissue Γ

A useful temperature-normalized parameter for evaluation and modelling of NH<sub>3</sub> exchange between plant leaves and the atmosphere is the apoplastic  $\Gamma$  value ( $\Gamma_{apo}$ ) which is equal to the ratio between [NH<sub>4</sub><sup>+</sup>] and [H<sup>+</sup>] in the leaf apoplastic solution (Ne-

<sup>5</sup> mitz et al., 2000; Mattsson and Schjoerring, 2002; Massad et al., 2010; Zhang et al., 2010). In the present work, apoplastic data were not available and we instead looked at the ratio between bulk tissue concentrations of NH<sub>4</sub><sup>+</sup> and H<sup>+</sup> to evaluate its relevance regarding the NH<sub>3</sub> exchange potential at the 3 experimental sites.

The largest bulk tissue  $\Gamma$  values ( $\Gamma_{\text{bulk}}$ ) were 500 in beech leaves, while in most cases  $\Gamma_{\text{bulk}}$  values in Douglas fir and Scots pine needles were below 75 and 40, respectively (Fig. 4). Obviously, the relative differences between the three canopies were not directly related to the atmospheric NH<sub>3</sub> concentrations at the three sites, which were on average 3.9, 1.3 and 0.1 µgNH<sub>3</sub>-Nm<sup>-3</sup> at the Dutch Douglas fir site, the Danish beech forest site and the Finish Scots pine site, respectively (see Sect. 2.1). Such relation-

- <sup>15</sup> ship would not be anticipated because tissue NH<sup>+</sup><sub>4</sub> relations are affected by a range of species-dependent physiological processes involved in N uptake and N turnover in the leaves (Schjoerring et al., 2000). Rather than differences in atmospheric concentrations, the  $\Gamma_{\text{bulk}}$  values therefore reflect foliage N status, in agreement with that beech leaves had the highest N concentration, followed by Douglas fir and Scots pine
- <sup>20</sup> (Fig. 3). The  $\Gamma_{\text{bulk}}$  values measured in the 3 tree species were in all cases much lower than those measured previously in grass species (Kruit et al., 2007; David et al., 2009; Mattsson et al., 2009). The question is to what an extent  $\Gamma_{\text{bulk}}$  can be used as an estimate of the NH<sub>3</sub> exchange potential of plant leaves. For the coniferous species, the  $\Gamma_{\text{bulk}}$  values were considerably lower than previously reported  $\Gamma_{\text{apo}}$  values as reviewed
- <sup>25</sup> by Zhang et al. (2010). Also, a clear seasonal trend in  $\Gamma_{\text{bulk}}$  values was not observed for the coniferous species in the present work (Fig. 4). In contrast,  $\Gamma_{\text{apo}}$  in Scots pine needles in a mixed coniferous forest subjected to high N deposition were relatively high (3300) during spring and declined to 1375 during the summer/autumn (Neirynck



and Ceulemans, 2008). The difference in seasonal variations between  $\Gamma_{bulk}$  and  $\Gamma_{apo}$  may reflect that NH<sub>4</sub><sup>+</sup> and H<sup>+</sup> concentrations are better regulated in the bulk tissue than in the apoplastic solution. In beech leaves,  $\Gamma_{bulk}$  was very low during leaf development, increased during the mature green leaf period, and declined again during leaf senescence (Fig. 4). This pattern did not match the results derived from the NH<sub>3</sub> flux measurement, showing the lowest NH<sub>3</sub> emission during the green leaf period (Wang et al., 2011). Further gas exchange measurement and bioassays of apoplastic solution in coniferous needles are needed to evaluate the possibility of substituting  $\Gamma_{apo}$  with the simpler  $\Gamma_{bulk}$  value.

<sup>10</sup> The strong seasonality of  $NH_4^+$  concentrations in beech leaves points to a surprising relationship between  $\Gamma_{bulk}$  values and N re-translocation. In phases when leaves either grow or start to decay, the  $NH_4^+$  concentrations increased – during spring even dramatically. N translocation is connected with biochemical reactions that can increase cellular  $NH_4^+$  concentrations (Britto and Kronzucker, 2002) and thus the partial pressure of  $NH_3$  in the leaf solution. In trees with a high N status this might lead to N

- Is sure of NH<sub>3</sub> in the leaf solution. In trees with a high N status this hight lead to N losses during times when the atmospheric  $NH_3$  concentrations are low. Our measurements showed, however, that the  $\Gamma_{bulk}$  values were even lower during these periods, because the bulk tissue pH values decreased rapidly. This pH drop can be interpreted as a so far unconsidered physiological N conservation mechanism in beech leaves.
- <sup>20</sup> The discussion of the relationships between cellular N transformations and proton production/consumption is beyond the scope of this article.

# 4.3 Other effects than N re-translocation that might have been contributed to decreasing N contents in leaves and needles

Like in many other studies we interpreted the strong reduction in leaf N content as N re-translocation (May and Killingbeck, 1992; Killingbeck, 1996; Escudero et al., 2003), while we neglected NH<sub>3</sub> emission and N leaching from senescing leaves and needles as processes involved in N content reduction. As explained above, the contribution of NH<sub>3</sub> emission to the N loss in the leaves and needles during senescence could be



excluded, because the measured bulk tissue  $\Gamma$  values were too small to build up a high enough  $NH_3$  partial pressure in the leaves.

Possible leaching losses from fallen leaves were minimised by fast sampling and analysis. Leaching losses from senescing needles in the canopy were, however, not <sup>5</sup> investigated. If this was a substantial process, it would have been observed as very strong N enrichment in the rain underneath the beech canopy compared to wet deposition. Such enrichment was not observed in canopy throughfall measurements, e.g. at the beech forest, the annual sum of canopy N enrichment in the years 1998 and 1999 was on average 0.66 g Nm<sup>-2</sup>; the monthly rates during September and October ranged between 0.02 and 0.25 g Nm<sup>-2</sup> (Beier et al., 2001), i.e. only ca. 6% of the estimated N re-translocation measured over one to two months in our study. At least part of this enrichment accounted also for dry N deposition, which makes a major contribution of N leaching to the N loss in senescing leaves even less likely. We cannot entirely exclude any effects of N leaching or NH<sub>3</sub> volatilisation from senescing leaves, but given these

<sup>15</sup> considerations the contribution would very likely be small.


# 4.4 Relationships between nitrogen cycling, leaf habit and N status of the ecosystem

We expected that producing every year an entirely new canopy or not should have large implications for N cycling in forest trees and ecosystems and thus expected that the leaf habit, deciduous vs. evergreen, was a major determinant for the internal N turnover in forest ecosystems. The aboveground litter production is a dominant component of the ecosystem internal N cycle and as long as N is cycling within the treesit is protected against losses via e.g. leaching (NO<sub>3</sub><sup>-</sup>), volatilization (NO) and soil immobilisation (NH<sub>4</sub><sup>+</sup> fixation or formation of stable N containing soil organic mattercompounds). Trees can and do control how much N cycles in the ecosystem and how much will be stored within the trees. Our results show that the investigated deciduous forest supplied the ecosystem internal N cycle with only 1.8 gNm<sup>-2</sup> yr<sup>-1</sup> leaf litter production compared to 5.8 gNm<sup>-2</sup> yr<sup>-1</sup> in the temperate evergreen forest pointing to




strong differences between trees with different leaf habit. Our data, however, also show that evergreen is not evergreen, meaning that the N flux in needle litter in the boreal pine forest was even lower than in the beech stand, i.e. only 16–17% of that of the temperate Douglas fir stand, despite the fact that the pine forest renews the canopy

- <sup>5</sup> on average every 2 yr rather than every 2.6 yr as with the Douglas fir stand. The key difference between the two coniferous forest canopies was in  $N_c$  which was 5 times larger in the temperate Douglas fir stand than in the boreal pine stand (Table 2). The dominant effect of  $N_c$  was alleviated by the differing needle longevity or in other words the fraction of needles renewed every year. Looking at these differences, the role of
- N re-translocation becomes more obvious. The N re-translocation per unit leaf area of the pine trees reached almost the same efficiency as that of the deciduous forest (62 % as compared to 70 %) whereas the Douglas fir stand relocated only 53–60 % as efficient compared to beech and pine, respectively (Table 2). The high re-translocation in beech matched our expectations, while on the contrary the N re-translocation in the
- <sup>15</sup> coniferous trees, especially in the pine forest was higher than expected. Comparison with literature data revealed that N re-translocation varies also among deciduous trees. The data show that a simple distinction between deciduous and evergreen mode is not sufficient to generalise our findings. The leaf habit is one factor among others. The two coniferous sites showed that the canopy needle mass and its N content must be
- <sup>20</sup> taken into account together with differences in the way the evergreen forests renew their canopies and save N via translocation. The results from the three forest sites suggest that some of these processes are not independent to each other; the efficiency with which the N was re-translocated before leaf fall ( $\eta_r$ ) and the time needed to renew the canopy, mainly determined by leaf longevity, were related. The longer the needles
- stayed green, the lower was the  $\eta_r$ . This can be interpreted as a functional adaptation against N losses in trees with short living leaves or needles, i.e. frequent need for canopy renewal. When results from various other studies were included for comparison, the rather strong relationship observed across our three forest sites became weakened (Fig. 5). However, despite large variability especially between temperate



vs. Mediterranean deciduous trees, the data still show a highly significant decrease in  $\eta_r$  with increasing canopy renewal time (CRT). Because of species specific differences we recommend investigating the relationship between  $\eta_r$  and CRT with a larger data set of forests and possibly other natural and semi-natural systems.

- Another explanation for the observed differences in N re-translocation efficiencies could be that the high N availability in the Douglas fir site might have lead to the reduced N re-translocation, because e.g. tree internal buffers for N reserves were already filled. The canopy N content reflects the N status of the system. Higher air concentrations of reactive N compounds (e.g. NH<sub>3</sub>) and N deposition loads together with a more
- <sup>10</sup> productive climate enable the establishment of a larger and more fertile canopy in the Douglas fir stand. The unexpectedly effective N re-translocation in the boreal pine forest supports a possible distinction between N scarce and N rich evergreen ecosystems, leading to a more strict N economy, i.e. reduced ecosystem internal N cycling as our initial hypothesis stated.
- <sup>15</sup> Summarising the results from this study, we showed that forests can realise very different mechanisms to keep N losses in foliage litter production low: (i) increased N re-translocation efficiency, (ii) increased leaf longevity, (iii) decreased foliage N content and and (iv) decreased foliage mass. Despite the lowest leaf longevity and highest leaf N contents the beech canopy reduced the N losses via leaf litter production with very
- 20 efficient N re-translocation and grew only a small amount of leaf mass per unit ground. The N scarce boreal pine forest carried a twice as high foliage mass compared to the beech stand, which was renewed on average every 2 yr with a very low N content. Together with still very efficient N re-translocation, the N losses to the soil via foliage litter production were lowest in the boreal pine forest. The temperate, N rich Douglas
- <sup>25</sup> fir stand had a high leaf N content, built up the by far highest foliage mass and thus canopy N content and had the lowest N re-translocation efficiency. The only mechanism that kept the foliage N in the trees was the longevity of the needles, which was largest among the investigated forests.

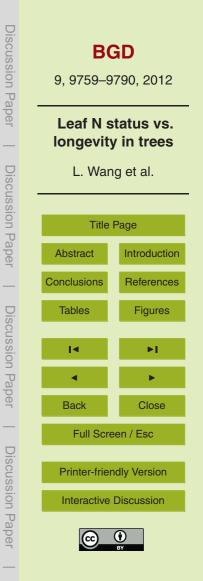


Mechanistic models that aim to represent the dynamics of carbon and N pools and budgets need to include these factors and their relative contribution to conserve the N in forest trees. In general, the N dynamics modules require information about the N supply in the soil, N uptake demand of the tree, N loss and also the N re-translocation <sup>5</sup> before litter fall, e.g. Jansson and Karlberg (2004) and Zhang et al. (2006), where  $\eta_c$ is a necessary input parameter. For realistic modelling the canopy specific differences and possibly interactions between N status and N re-translocation need to be taken into account. The indicated relationship between  $\eta_c$  and CRT might help to describe systematic variation in  $\eta_c$  across forests.

#### 10 5 Conclusions

Leaf N pools showed clear seasonal changes in beech trees while remained relatively constant in the evergreen canopies, i.e. Douglas fir and Scots pine. The simple to measure Γ in bulk tissue (ratio between bulk tissue concentrations of NH<sub>4</sub><sup>+</sup> and H<sup>+</sup>) did not directly relate to the atmospheric NH<sub>3</sub> concentrations at the three sites, while it reflected plant N status in agreement with that beech leaves had the highest N concentration, followed by Douglas fir and Scots pine. Irrespective of the leaf habit, all investigated trees kept the majority of the canopy foliage N in the trees. This was done through effective N re-translocation (beech), higher foliage longevity (fir) or both (boreal pine forest). A simple generalisation of the mechanisms of the tree internal N cycling based on the leaf habit could not be made; the differences between the two investi-

- gated evergreen forests were as large as those measured relative to the deciduous canopy. Efficient N re-translocation is not restricted to deciduous canopies but can also be found in the N limited forests, which released the lowest amount of N to the soil via foliage litter and to ecosystem internal cycling in this study. Apart from the efficiency of
- N re-translocation, the amount of N in the canopy and the fraction of annual leaf renewal are important determinants for the N turnover in trees and the contribution of N uptake from and release to the ecosystem internal N cycle. Our results have indicated that



there might be a general relationship of decreasing N re-translocation efficiency with the time needed for canopy renewal, i.e. leaves that live longer re-translocate relatively less N during senescence. In the most fertile stand the amount of N in foliage litter was largest, meaning that higher N fertility leads to higher turnover in the ecosystem N 5 cycle with higher risks of losses such as leaching and gas emissions.

Acknowledgements. The work was supported financially by the European Union framework programme 6 as part of the integrated project NitroEurope (www.nitroeurope.eu), Maj and Tor Nessling Foundation (grants 2009204, 2010065 and 2011250), the Academy of Finland (projects 1118615, 1127756, 263149), and EU-funded projects GHG-Europe and ICOS-EU, and the Danish national project ECOCLIM (FSR-ECOCLIM).

#### References

Aerts, R.: Nutrient resorption from senescing leaves of perennials: are there general patterns?, J. Ecol., 84, 597–608, 1996.


Bauer, G., Schulze, E. D., and Mund, M.: Nutrient contents and concentrations in relation to

- <sup>15</sup> growth of *Picea abies* and *Fagus sylvatica* along a European transect, Tree Physiol., 17, 777–786, 1997.
  - Beier, C., Rasmussen, L., Pilegaard, K., Ambus, P., Mikkelsen, T., Jensen, N. O., Kjøller, A., Priemé, A., and Ladekarl, U. L.: Fluxes of NO<sub>3</sub><sup>-</sup>, NH<sub>4</sub><sup>+</sup>, NO, NO<sub>2</sub>, and N<sub>2</sub>O in an old Danish beech forest, Water Air Soil Pollut., 1, 187–195, 2001.
- Boxman, A. W., Van Dam, D., Van Dijk, H. F. G., Hogervorst, R. F., and Koopmans, C. J.: Ecosystem responses to reduced nitrogen and sulphur inputs into two coniferous forest stands in The Netherlands, Forest Ecol. Manag., 71, 7–29, 1995.

Britto, D. T. and Kronzucker, H. J.: NH<sub>4</sub><sup>+</sup> toxicity in higher plants: a critical review, J. Plant Physiol., 159, 567–584, 2002.

<sup>25</sup> Cape, J. N., van der Eerden, L. J., Sheppard, L. J., Leith, I. D., and Sutton, M. A.: Evidence for changing the critical level for ammonia, Environ. Pollut., 157, 1033–1037, 2009.

Chabot, B. F. and Hicks, D. J.: The ecology of leaf life span, Annu. Rev. Ecol. Syst., 13, 229–259, 1982.



- Discussion Pape Chapin, F. S., and Kedrowski, R. A.: Seasonal changes in nitrogen and phosphorus fractions and autumn retranslocation in evergreen and deciduous taiga trees, Ecology, 1983.
- David, M., Loubet, B., Cellier, P., Mattsson, M., Schjoerring, J. K., Nemitz, E., Roche, R., Riedo, M., and Sutton, M. A.: Ammonia sources and sinks in an intensively managed grass-
- land canopy, Biogeosciences, 6, 1903–1915, doi:10.5194/bg-6-1903-2009, 2009. 5 Escudero, A. and Mediavilla, S.: Decline in photosynthetic nitrogen use efficiency with leaf age and nitrogen resorption as determinants of leaf life span, J. Ecol., 91, 880–889, 2003.
  - Escudero, A., Iriondo, J. M., and Torres, M. E.: Spatial analysis of genetic diversity as a tool for plant conservation, Biol. Conserv., 113, 351-365, 2003.
- Evers, P. W., Jans, W. W. P., and Steingröver, E. G.: Impact of Air Pollution on Ecophysiological 10 Relations in Two Douglas Fir Stands in The Netherlands, De Dorschkamp, Research Institute for Forestry and Urban Ecology, Wageningen, Rep. 637, 306 pp., 1991.
  - FAO: Global forest resources assessment 2005. Progress towards sustainable forest management., FAO Forestry paper 147, Rome, Italy, 11-36, 2006.
- Flechard, C. R., Nemitz, E., Smith, R. I., Fowler, D., Vermeulen, A. T., Bleeker, A., Eris-15 man, J. W., Simpson, D., Zhang, L., Tang, Y. S., and Sutton, M. A.: Dry deposition of reactive nitrogen to European ecosystems: a comparison of inferential models across the NitroEurope network, Atmos. Chem. Phys., 11, 2703–2728, doi:10.5194/acp-11-2703-2011, 2011. Fowler, D., Pilegaard, K., Sutton, M. A., Ambus, P., Raivonen, M., Duyzer, J., Simpson, D.,
- Fagerli, H., Fuzzi, S., Schjoerring, J. K., Granier, C., Neftel, A., Isaksen, I. S. A., Laj, P., 20 Maione, M., Monks, P. S., Burkhardt, J., Daemmgen, U., Neirynck, J., Personne, E., Wichink-Kruit, R., Butterbach-Bahl, K., Flechard, C., Tuovinen, J. P., Coyle, M., Gerosa, G., Loubet, B., Altimir, N., Gruenhage, L., Ammann, C., Cieslik, S., Paoletti, E., Mikkelsen, T. N., Ro-Poulsen, H., Cellier, P., Cape, J. N., Horvath, L., Loreto, F., Niinemets, U., Palmer, P. I.,
- Rinne, J., Misztal, P., Nemitz, E., Nilsson, D., Pryor, S., Gallagher, M. W., Vesala, T., Skiba, U., 25 Brueggemann, N., Zechmeister-Boltenstern, S., Williams, J., O'Dowd, C., Facchini, M. C., de Leeuw, G., Flossman, A., Chaumerliac, N., and Erisman, J. W.: Atmospheric composition change: ecosystems-atmosphere interactions, Atmos. Environ., 43, 5193-5267, 2009.
- Gebauer, G. and Schulze, E. D.: Carbon and nitrogen isotope ratios in different compartments of a healthy and a declining *Picea abies* forest in the Fichtelgebirge, NE Bavaria, Oecologia, 30 87. 198-207. 1991.
  - Givnish, T. J.: Adaptive significance of evergreen vs. deciduous leaves: solving the triple paradox, Silva Fennica, 36, 703-743, 2002.

	BC	D		
	9, 9759–9790, 2012			
)	Leaf N status vs.			
	longevity in trees			
2	L. Wang et al.			
)	Title Page			
	Abstract	Introduction		
	Conclusions	References		
2	Tables	Figures		
	<b>I</b> •	►I.		
J	•	•		
	Back	Close		
	Full Screen / Esc			
2	Printer-friendly Version			
	Interactive Discussion			
)	e	BY		

Discussion Pape

Discussion Paper

Discussion Paper

- Gundersen, P., Emmett, B. A., Kjonaas, O. J., Koopmans, C. J., and Tietema, A.: Impact of nitrogen deposition on nitrogen cycling in forests: a synthesis of NITREX data, Forest Ecol. Manag., 101, 37–55, 1998.
- Hatcher, P. E.: Seasonal and age-related variation in the needle quality of five conifer species, Oecologia, 85, 200–212, 1990.

5


- Helmisaari, H. S.: Nutrient retranslocation within the foliage of *Pinus sylvestris*, Tree Physiol., 10, 45–58, 1992.
- Jansson, P. and Karlberg, L.: Coup manual coupled heat and mass transfer model for soilplantatmosphere systems, technical manual for the CoupModel, Royal Institute of Technol-
- ogy, Department of Civil and Environmental Engineering, Stockholm, Sweden, 1–435, 2004. Killingbeck, K. T.: Nutrients in senesced leaves: keys to the search for potential resorption and resorption proficiency, Ecology, 77, 1716–1727, 1996.
  - Koopmans, C. J., van Dam, D., Tietema, A., and Verstraten, J. M.: Natural H<sup>15</sup>N abundance in two nitrogen saturated forest ecosystems, Oecologia, 111, 470–480, 1997.
- <sup>15</sup> Kruit, R. J. W., van Pul, W. A. J., Otjes, R. P., Hofschreuder, P., Jacobs, A. F. G., and Holtslag, A. A. M.: Ammonia fluxes and derived canopy compensation points over non-fertilized agricultural grassland in The Netherlands using the new gradient ammonia – high accuracy – monitor (GRAHAM), Atmos. Environ., 41, 1275–1287, 2007.

Launiainen, S.: Seasonal and inter-annual variability of energy exchange above a boreal Scots

pine forest, Biogeosciences, 7, 3921–3940, doi:10.5194/bg-7-3921-2010, 2010. Massad, R. S., Loubet, B., Tuzet, A., and Cellier, P.: Relationship between ammonia stomatal compensation point and nitrogen metabolism in arable crops: current status of knowledge and potential modelling approaches, Environ. Pollut., 154, 390–403, 2008.

Massad, R. S., Tuzet, A., Loubet, B., Perrier, A., and Cellier, P.: Model of stomatal ammonia


- compensation point (STAMP) in relation to the plant nitrogen and carbon metabolisms and environmental conditions, Ecol. Model., 221, 479–494, 2010.
  - Mattsson, M. and Schjoerring, J. K.: Dynamic and steady-state responses of inorganic nitrogen pools and NH<sub>3</sub> exchange in leaves of *Lolium perenne* and *Bromus erectus* to changes in root nitrogen supply, Plant Physiol., 128, 742–750, 2002.
- Mattsson, M., Herrmann, B., David, M., Loubet, B., Riedo, M., Theobald, M. R., Sutton, M. A., Bruhn, D., Neftel, A., and Schjoerring, J. K.: Temporal variability in bioassays of the stomatal ammonia compensation point in relation to plant and soil nitrogen parameters in intensively managed grassland, Biogeosciences, 6, 171–179, doi:10.5194/bg-6-171-2009, 2009.



- May, J. D. and Killingbeck, K. T.: Effects of preventing nutrient resorption on plant fitness and foliar nutrient dynamics, Ecology, 73, 1868–1878, 1992.
- Migita, C., Chiba, Y., and Tange, T.: Seasonal and spatial variations in leaf nitrogen content and resorption in a *Quercus serrata* canopy, Tree Physiol., 27, 63–70, 2007.
- <sup>5</sup> Millard, P. and Grelet, G. A.: Nitrogen storage and remobilization by trees: ecophysiological relevance in a changing world, Tree Physiol., 30, 1083–1095, 2010.
  - Nadelhoffer, K. J., Emmett, B. A., Gundersen, P., Kjonaas, O. J., Koopmans, C. J., Schleppi, P., Tietema, A., and Wright, R. F.: Nitrogen deposition makes a minor contribution to carbon sequestration in temperate forests, Nature, 398, 145–148, 1999.
- <sup>10</sup> Neirynck, J. and Ceulemans, R.: Bidirectional ammonia exchange above a mixed coniferous forest, Environ. Pollut., 154, 424–438, 2008.
  - Nemitz, E., Sutton, M. A., Schjoerring, J. K., Husted, S., and Wyers, G. P.: Resistance modelling of ammonia exchange over oilseed rape, Agr. Forest Entomol., 105, 405–425, 2000.
  - Näsholm, T.: Removal of nitrogen during needle senescence in Scots pine (*Pinus sylvestris* L.), Oecologia, 99, 290–296, 1994.

15

- Pearson, J., Woodall, J., Clough, E. C. M., Nielsen, K. H., and Schjoerring, J. K.: Production and consumption of NH<sub>3</sub> in trees, in: Gasche, R., Papen, H. and Rennenberg, H. (Eds.) Trace Gas Exchange in Forest Ecosystems, Kluwer Academic Publishers, Dordrecht, The Netherlands, 53–77, 2002.
- Pilegaard, K., Ibrom, A., Courtney, M. S., Hummelshoj, P., and Jensen, N. O.: Increasing net CO<sub>2</sub> uptake by a Danish beech forest during the period from 1996 to 2009, Agr. Forest Meteorol., 151, 934–946, 2011.
  - Pinho, P., Theobald, M. R., Dias, T., Tang, Y. S., Cruz, C., Martins-Loução, M. A., Máguas, C., Sutton, M., and Branquinho, C.: Critical loads of nitrogen deposition and critical levels of at-
- mospheric ammonia for semi-natural Mediterranean evergreen woodlands, Biogeosciences,
  9, 1205–1215, doi:10.5194/bg-9-1205-2012, 2012.
  - Reich, P. B., Ellsworth, D. S., and Uhl, C.: Leaf carbon and nutrient assimilation and conservation in species of differing successional status in an oligotrophic Amazonian forest, Funct. Ecol., 9, 65–76, 1995.
- Rennenberg, H., Kreutzer, K., Papen, H., and Weber, P.: Consequences of high loads of nitrogen for spruce (*Picea abies*) and beech (*Fagus sylvatica*) forests, New Phytol., 139, 71–86, 1998.




- Repola, J.: Biomass equations for Scots pine and Norway spruce in Finland, Silva Fennica, 43, 625–647, 2009.
- Santa-Regina, I. and Tarazona, T.: Nutrient cycling in a natural beech forest and adjacent planted pine in Northern Spain, Forestry, 74, 11–28, 2001.
- <sup>5</sup> Schjoerring, J. K., Husted, S., Mack, G., Nielsen, K. H., Finnemann, J., and Mattsson, M.: Physiological regulation of plant-atmosphere ammonia exchange, Plant Soil, 221, 95–102, 2000.
  - Skiba, U., Drewer, J., Tang, Y. S., van Dijk, N., Helfter, C., Nemitz, E., Famulari, D., Cape, J. N., Jones, S. K., Twigg, M., Pihlatie, M., Vesala, T., Larsen, K. S., Carter, M. S., Ambus, P.,
- <sup>10</sup> Ibrom, A., Beier, C., Hensen, A., Frumau, A., Erisman, J. W., Bruggemann, N., Gasche, R., Butterbach-Bahl, K., Neftel, A., Spirig, C., Horvath, L., Freibauer, A., Cellier, P., Laville, P., Loubet, B., Magliulo, E., Bertolini, T., Seufert, G., Andersson, M., Manca, G., Laurila, T., Aurela, M., Lohila, A., Zechmeister-Boltenstern, S., Kitzler, B., Schaufler, G., Siemens, J., Kindler, R., Flechard, C., and Sutton, M. A.: Biosphere-atmosphere exchange of reactive ni-
- trogen and greenhouse gases at the NitroEurope core flux measurement sites: measurement strategy and first data sets, Agr. Ecosyst. Environ., 133, 139–149, 2009.
  - Son, Y. and Gower, S. T.: Aboveground nitrogen and phosphorus use by five plantation-grown trees with different leaf longevities, Biogeochemistry, 14, 167–191, 1991.

Staaf, H.: Plant nutrient changes in beech leaves during senescence as influenced by site characteristics, Acta Oecol.-Oec. Plant., 3, 161–170, 1982

20

30

- Su, Z., Timmermans, W. J., van der Tol, C., Dost, R., Bianchi, R., Gómez, J. A., House, A., Hajnsek, I., Menenti, M., Magliulo, V., Esposito, M., Haarbrink, R., Bosveld, F., Rothe, R., Baltink, H. K., Vekerdy, Z., Sobrino, J. A., Timmermans, J., van Laake, P., Salama, S., van der Kwast, H., Claassen, E., Stolk, A., Jia, L., Moors, E., Hartogensis, O., and
- Gillespie, A.: EAGLE 2006 Multi-purpose, multi-angle and multi-sensor in-situ and airborne campaigns over grassland and forest, Hydrol. Earth Syst. Sci., 13, 833–845, doi:10.5194/hess-13-833-2009, 2009.
  - Sutton, M. A., Howard, C. M., Erisman, J. W., Billen, G., Bleeker, A., and Grennfelt, P. (Eds.): The European Nitrogen Assessment: Sources, Effects and Policy Perspectives, Cambridge University Press, New York, USA, 2011.
- Thomas, R. C. and Mead, D. J.: Uptake of nitrogen by *Pinus radiata* and retention within the soil after applying H<sup>15</sup>N-labelled urea at different frequencies. 2. seasonal trends and processes, Forest Ecol. Manag., 53, 153–174, 1992.



- Vitousek, P. M. and Howarth, R. W.: Nitrogen limitation on land and sea how can it occur, Biogeochemistry, 13, 87–115, 1991.
- Wang, L., Xu, Y. C., and Schjoerring, J. K.: Seasonal variation in ammonia compensation point and nitrogen pools in beech leaves (*Fagus sylvatica*), Plant Soil, 343, 51–66, 2011.
- 5 Xia, J. Y. and Wan, S. Q.: Global response patterns of terrestrial plant species to nitrogen addition, New Phytol., 179, 428–439, 2008.
  - Yasumura, Y., Onoda, Y., Hikosaka, K., and Hirose, T.: Nitrogen resorption from leaves under different growth irradiance in three deciduous woody species, Plant Ecol., 178, 29–37, 2005.
  - Zhang, G. L., Jiang, H., Niu, G. D., Liu, X. W., and Peng, S. L.: Simulating the dynamics of carbon and nitrogen in litter-removed pine forest, Ecol. Model., 195, 363–376, 2006.

10

Zhang, L., Wright, L. P., and Asman, W. A. H.: Bi-directional air-surface exchange of atmospheric ammonia: a review of measurements and a development of a big-leaf model for applications in regional-scale air-quality models, J. Geophys. Res., 115, D20310, doi:10.1029/2009JD013589, 2010.




Table 1. The detailed geographic and climatic information of the three forest sites.(http://nitrogen.ceh.ac.uk/nitrogen2011/\_oral\_presentations/S11\_3\_lbrom.pdf;Skiba et al., 2009).

Ecosystem	Location	Altitude (m)	Soil	Species	Annual Precip- itation (mm)	Annual Tempera- ture / (T > 10°C)	Age/ height of trees	Leaf Area In- dex	More details
Deciduous broad- leaved forest	Soro, DK (55° 29' N, 11° 38' E)	40	Oxyaquic hapludalf	Beech ( <i>Fagus sylvatica</i> L.)	730	8.6 (161 d)	90 y/ 25 m	4.6	(Pilegaard et al., 2011)
Evergreen conifer- ous forests	Speulderbos, NL (52° 15′ N 5° 45′ E)	52	Orthic podzol	Douglas fir ( <i>Pseudot-</i> <i>suga menziesii</i> (Mirb.) Franco)	900	9.4 (173 d)	46 y/ 32 m	5	(Su et al., 2009)
	Hyytiälä, Fl (61° 50′ N 24° 17′ E)	181	Haplic podzol	Scots pine ( <i>Pi-nus sylvestris</i> L)	709	2.9 (116 d)	46 y/ 16 m	4.8	(Launiainen, 2010)

Abbreviation: DK – Denmark, NL – The Netherlands, FI – Finland.




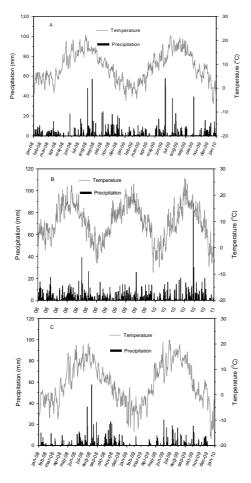
Table 2. Leaf, needle and canopy properties, N re-translocation and N litter fluxes in three different forests estimated for the year 2009.

	<b>Sorø</b> temperate Euopean beech	Speulderbos temperate Douglas fir	Hyytiälä boreal Scots Pine
C/N in green leaves (Jun–Aug)		25	43
C/N in brown leaves (fallen)	38	31	77
Average leaf longevity	0.5 { 1}	2.6 { 2.6}	2 { 2
{average time span of complete canopy re- newal} (yr)	( )	- ( -)	
Peak summer canopy N content, $N_c$ (gNm <sup>-2</sup> )	6.2	24	5.4
N flux in total aboveground litter	7.3 <sup>a</sup>	6.8	1.9
production (gNm <sup><math>-2</math></sup> yr <sup><math>-1</math></sup> )			
N flux in foliage litter production $(gNm^{-2}yr^{-1})$	1.8	5.8	1.(
N re-translocation by the trees $(gNm^{-2}yr^{-1})$	4.4	3.4	1.3
N re-translocation efficiency $(\% yr^{-1})^{b}$	70	37	6
N re-translocation by the trees per unit ground area ( $\% \text{ yr}^{-1}$ relative to N <sub>c</sub> )	70	14	32
N flux in the production of new leaves (% $yr^{-1}$ relative to N <sub>c</sub> )	100	38	5
N uptake for the production of new leaves $(\% \text{ yr}^{-1} \text{ relative to } N_c)$	30	24	1:

<sup>a</sup>2009 was a mast year. Fluxes were 36 % and 60 % higher than in normal years for C and N, respectively.

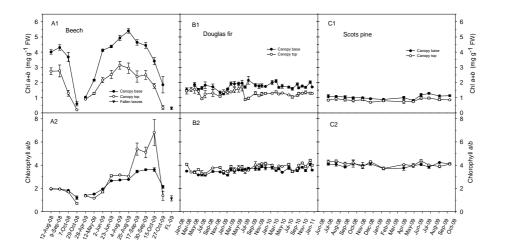
<sup>b</sup> N re-translocation relative to the N content of green fully active leaves in summer.

Discussion Paper	9, 9759–9 Leaf N s	BGD 9, 9759–9790, 2012 Leaf N status vs. longevity in trees				
<b>Discussion</b> Paper	L. War	L. Wang et al.				
sion Pa	Title	Title Page				
aper	Abstract	Introduction				
—	Conclusions	References				
<b>Discussion</b> Paper	Tables	Figures				
ssion	I	►I				
ר Pap	•	•				
Der	Back	Close				
– Dis	Full Scr	Full Screen / Esc				
cussio	ndly Version					
Discussion Paper	œ	ву				




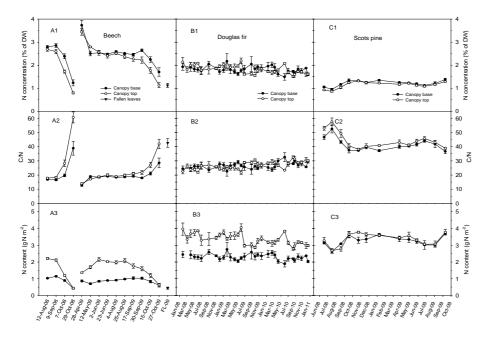
**Fig. 1.** Seasonal variations of air temperature (grey line) and precipitation (black columns) in the Danish beech forest from 2008 to 2009 **(A)**, the Dutch Douglas fir forest from 2008 to 2010 **(B)** and the boreal Scots pine forest from 2008 to 2009 **(C)**.

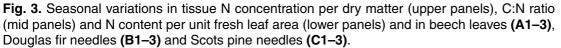





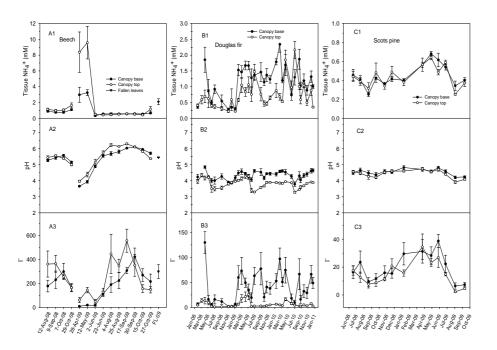
**Fig. 2.** Seasonal variations in leaf chlorophyll (a + b) concentrations and chlorophyll a/b in beech leaves **(A1–2)**, Douglas fir needles **(B1–2)**, and Scots pine needles **(C1–2)**.





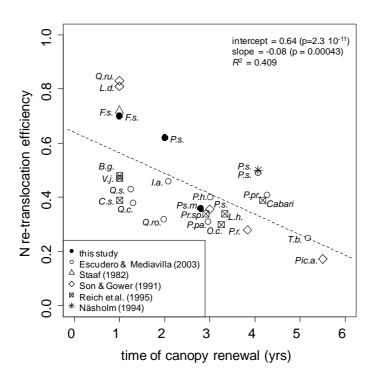






**Fig. 4.** Seasonal variations in bulk tissue  $NH_4^+$  concentration, pH and tissue  $\Gamma$  in beech leaves **(A1–3)**, Douglas fir needles **(B1–3)** and Scots pine needles **(C1–3)**.





**Fig. 5.** Relationship between N re-translocation efficiency and time needed for complete foliage canopy renewal in this and other studies. Abbreviated plant taxa: *B.g.: Bellucia grossularioides, C.s.: Clidemia serice, Cabari: Cabari, F.s.: Fagus sylvatica, I.a.: Ilex aquifolium, L.d.: Larix decidua, L.h.: Licania heteromorpha, O.c.: Ocotea costulata, P.h.: Pinus halepensis, P.pa.: Pinus pinea, P.pr.: Pinus pinaster, P.r.: Pinus resinosa, P.s.: Pinus sylvestris, P.s.: Pinus strobus, Pic.a.: Picea abies, Pr.sp.: Protium sp., Ps.m.: Pseudotsuga menziesii, Q.c.: Quercus coccifera, Q.ro.: Quercus rotundifolia, Q.ru.: Quercus rubra, Q.s.: Quercus suber, T.b.: Taxus baccata, V.j.: Vismia japurensis. The canopy renewal time for <i>P.s.* needles in Näsholm et al. (1994) was assumed to be the same as that for *P.s.* in Escudero and Mediavilla (2003).

