



Is dark carbon fixation relevant for oceanic primary production estimates?

Federico Baltar¹ and Gerhard J. Herndl^{1,2}

Department of Limnology & Bio-Oceanography, University of Vienna, Althanstrasse 14, Vienna, 1090, Austria

²NIOZ, Department of Marine Microbiology and Biogeochemistry, Royal Netherlands Institute for Sea Research, Utrecht University, PO Box 59, 1790 AB Den Burg, The Netherlands

Correspondence to: Federico Baltar (federico.baltar@univie.ac.at) and Gerhard J. Herndl (gerhard.herndl@univie.ac.at)

Abstract. About half of the global primary production (PP) is generated in the euphotic layer of the ocean. The ¹⁴C method developed by Steemann-Nielsen (Nielsen, 1952) more than half a century ago has been the most frequently used method to determine PP in all aquatic systems. This method includes dark incubations to exclude the non-phototrophic CO₂ fixation. The presence of significant dark DIC fixation rates has been habitually used to suggest the inaccuracy of the ¹⁴C method to determine autotrophic phytoplankton primary production. However, we suggest that the dark CO₂ fixation rates should be incorporated into global oceanic carbon production estimates since the total production of organic matter is not originating only from photosynthesis but also from other processes such as chemoautotrophic and anaplerotic processes. Here we analyzed data collected over almost 30 years from the longest available oceanic time series and calculated that the inclusion of dark dissolved inorganic carbon (DIC) fixation would increase oceanic PP estimates by 5-22% when total dark DIC fixation is included or by 2.5-11% when only considering the nighttime DIC fixation. We conclude that dark DIC fixation should be included into global oceanic primary production estimates as it represents newly synthesized organic carbon (ca. 1.2 -11 Pg C y⁻¹) available for the marine food web.

1 Introduction

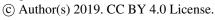
Primary production (PP) is arguably one of the most important metabolic processes, and half of the global PP is generated in the euphotic layer of the ocean (Field et al., 1998). Thus, it is crucial to accurately estimate marine PP rates. The ¹⁴C method to estimate aquatic primary production is based on incubating environmental water samples with a known concentration of ¹⁴C-bicarbonate, and measure the concentration of ¹⁴C incorporated into microbial biomass, i.e, the conversion rate of inorganic to organic carbon. One of the key issues associated with the interpretation of the results derived from this method is the need to assume that dissolved inorganic carbon (DIC) uptake is associated essentially only with photosynthetic activity of phytoplankton (Harris et al., 1989; Ignatiades et al., 1987; Legendre et al., 1983; Petersen, 1979; Prakash et al., 1991; Taguchi, 1983). That implies that dark DIC fixation of other organisms like heterotrophs or chemoautotrophs is considered insignificant, because if substantial DIC fixation would occur in the dark then this method would not be a reliable measure of photosynthetic primary production (Prakash et al., 1991). Although Steeman Nielsen originally thought

https://doi.org/10.5194/bg-2019-223 Preprint. Discussion started: 11 June 2019 © Author(s) 2019. CC BY 4.0 License.





- 41 that dark fixation rates would only amount to about 1% of DIC fixation in the presence of solar
- 42 radiation, he promptly realized that dark DIC fixation could be up to >50% of that under solar radiation
- 43 (Nielsen, 1960; Prakash et al., 1991). Despite these findings, the standard protocol of the ¹⁴C method,
- 44 analyses and interpretation of the data have remained essentially unchanged for decades.
- 45 However, over the past two-three decades our understanding of the metabolic potential of marine
- 46 microbes has expanded dramatically. It is now accepted that, besides autotrophic phytoplankton, there
- 47 are many chemoautotrophs and hetero- and mixotrophs inhabiting the oxygenated upper ocean with the
- 48 ability to mediate dark DIC fixation. A great metabolic potential related to DIC fixation was uncovered
- 49 with the development and application of (meta)genomic tools to marine microbial communities
- 50 (Moran, 2008). High dark DIC fixation rates attributed to chemoautotrophic and heterotrophic
- 51 prokaryotes have been reported in surface (Alonso-Sáez et al., 2010; Li and Dickie, 1991; Li et al.,
- 52 1993; Markager, 1998; Prakash et al., 1991), and the deep ocean (Baltar et al., 2010; Baltar et al., 2016;
- Herndl et al., 2005; Reinthaler et al., 2010). In particular, the rates of DIC fixation parallel those of
- 54 prokaryotic heterotrophic production in the deep ocean (Baltar et al., 2016; Reinthaler et al., 2010). The
- 55 contribution of the organic carbon supplied by dark DIC fixation to the prokaryotic carbon demand in
- 56 the deep ocean is comparable to the supply of sinking particulate organic carbon flux (Baltar et al.,
- 57 2010). DIC fixation due to chemoautotrophy is assumed to be relatively more important in aphotic than
- 58 photic waters due to the reported light sensitivity of ammonia oxidation which is a chemoautotrophic
- 59 process (citation on light sensitivity). However, substantial chemoautotrophy such as nitrification was
- found to take place not only in the meso- but also in epipelagic waters, where it plays a significant role
- 61 in providing N for oceanic new production (Yool et al., 2007). In general, chemoautotrophy is
- 62 widespread in the marine environment amounting to an estimated global oceanic DIC fixation of 0.77
- 63 Pg C per year (Middelburg, 2011). This estimated DIC fixation rate is similar to the amount of organic
- 64 C supplied by the worlds' rivers and buried in oceanic sediments (Middelburg, 2011).
- 65 DIC fixation is not only performed by photoautotrophs, but chemoautotrophs and heterotrophs
- 66 incorporate CO₂ via a wide range of carboxylation reactions (anaplerotic reactions and the synthesis of
- 67 fatty acids, nucleotides and amino acids) that form part of their central and peripheral metabolic
- pathways (Dijkhuizen and Harder, 1984; Erb, 2011). Since many ecologically relevant compounds are
- 69 metabolized via these "assimilatory carboxylases", it has been recently suggested that these enzymes
- 70 can be relevant for the global C cycle along with "autotrophic carboxylases" (Erb, 2011). In the ocean
- 71 in particular, anaplerotic DIC incorporation plays an important role in compensating metabolic
- 72 imbalances in marine bacteria under oligotrophic conditions, contributing up to >30% of the carbon
- 73 incorporated into biomass (González et al., 2008; Palovaara et al., 2014). Moreover, it has also been
- shown that if the heterotrophic metabolism of bacteria is suddenly intensified (e.g., after an input of
- 75 organic matter), dark DIC fixation rates and the expression of transcripts associated to key anaplerotic
- enzymes increase proportionally (Baltar et al., 2016). Considering the oligotrophic nature of most of the ocean and the sporadic, pulsed input of organic matter it is possible that anaplerotic reactions may
- 78 at times contribute a larger proportion to dark (and total) DIC fixation. However, despite evidence of



81

85





79 dark DIC fixation taking place, it remains unknown how much anaplerotic reactions contribute to

80 oceanic DIC fixation.

Bearing all these discoveries on oceanic DIC fixation in mind, it is not surprising that the dark DIC

fixation rates have been an issue for the interpretation of the ¹⁴C method to measure phytoplankton PP.

83 Traditionally, the way to deal with the dark fixation in the ¹⁴C method is to perform light and dark

84 incubations, and subtract the rates obtained under dark conditions from that in the light incubations.

The presence of significant dark DIC fixation rates has been habitually attributed to the inaccuracy of

86 the ¹⁴C method to determine phytoplankton primary production.

87 However, we believe that it might be sensible to go a step further and suggest that the dark DIC

88 fixation rates measured with the ¹⁴C method should be incorporated into global carbon production

89 estimates. In the oceanic environment, the total production of organic matter is not only originating

90 from photosynthesis but also from chemoautotrophic and anaplerotic processes. These other DIC

91 fixation pathways also produce organic C not only in the daytime but also during nighttime. Thus,

although it makes sense to exclude the dark DIC fixation rates if the aim is to estimate

photoautotrophic production only, dark DIC fixation (at least the one occurring during the nighttime)

94 should actually be added to the photoautotrophic production if we want to arrive at a realistic estimate

on total organic carbon production via DIC fixation.

96

97

112

92

93

2 Contribution of dark inorganic carbon fixation to overall oceanic photoautotrophic carbon

98 dioxide fixation

99 Here, we used the publically available data on the ¹⁴C PP method from the longest oceanic time series

100 stations (ALOHA [22°45'N 158°00'W] and BATS [31°40'N 64°10'W]) to determine the relative

101 importance of dark DIC fixation relative to light-based DIC fixation in the epipelagic ocean. Herein, PP

refers to the traditional way of estimating PP in the ocean (i.e., the carbon fixed in the light minus that

103 fixed in the dark incubation). We defined "total DIC fixation" as the sum of light + dark DIC fixation.

104 First we compared the temporal and vertical changes in the ratio between dark and light DIC fixation.

Then, we integrated the rates and used the stoichiometry of nitrification to calculate the overall relative

106 contribution of dark DIC fixation and nitrification-based DIC fixation to the dark and total organic

107 carbon production. With this, we aim at providing an estimate on the amount of C being missed with

the traditionally light-based PP estimates, and make a case for the inclusion of the dark DIC fixation in

109 oceanic organic carbon production estimates.

110 The available data (i.e., light and dark DIC fixation rates) were obtained from the databases of BATS

111 between 1989 and 2017 and of ALOHA between 1989 and 2000 (Fig. 1). The maximum sampling

depth was deeper for ALOHA (175 m) than for BATS (150 m). Yet, both the ALOHA and BATS

station showed a pronounced increase with depth in the dark to light DIC fixation ratio spanning from 0





114 to >2.5 (Fig. 1). This ratio of dark to light DIC fixation was generally lower at ALOHA than at BATS, 115 particularly in the top 100 m layer. A clearer and stronger seasonality was found for BATS than for 116 ALOHA, provoked by differences in stratification during the summer and vertical mixing during the 117 winter due to their differences in latitude (Fig. 1 and 2). Interestingly, in the BATS dataset, there was a 118 tendency detectable towards a higher ratio of dark to light DIC fixation in the top half of the euphotic 119 layer (0-65 m) from the year 2012 to 2017 than in the preceding years. It is not clear what the reason 120 might be for this increase in the dark to light DIC fixation ratio in recent years. It might be associated, 121 however, to changes in the vertical structure of the water column over this time span as indicated in the 122 shifts observed in temperature, salinity and sigma-t during the same period. The σ_t isopycnal of 26 123 reached and remained deeper than 200 m during the years 2012-2017 (Fig. 2). This has caused a 124 deepening of the mixed layer, causing a decrease in chlorophyll-a concentrations in shallow waters and 125 a deepening of the deep chlorophyll maximum (Fig. 2D). 126 We then compiled and integrated the data for all available depths (down to 150 and 175 m at BATS 127 and ALOHA, respectively) to calculate how much the inclusion of dark DIC fixation would increase 128 the total PP estimates in the epipelagic waters (Table 1). Due to the strong vertical differences observed 129 in the ratio of dark to light DIC fixation (Fig. 1), we also decided to subdivide the integration of the 130 epipelagic water column into a shallow and a deep layer. At ALOHA, the inclusion of dark fixation 131 would increase PP by 3.7% in the shallow layer (0-65 m) and by 8.6% in the deep layer (65-175 m). When integrating for the whole depth range of the euphotic layer at ALOHA, the inclusion of dark 132 fixation increases PP estimates by 5.1%. At BATS, this contribution is much higher with 17.3% and 133 134 36.5% for the shallow (0-70 m) and deep (70-150 m) layer. When integrated for the whole water 135 column, the dark DIC fixation increases PP estimated at BATS by 22.1%. 136 To estimate the potential relative contribution of chemoautotrophy and anaplerotic reactions to dark DIC fixation, we calculated the potential proportion of nitrification to dark DIC fixation based on the 137 global euphotic nitrification rate of 0.195 d⁻¹ obtained by (Yool et al., 2007). For that we used 138 published NH₄⁺ concentrations from ALOHA (Segura-Noguera MM et al., 2014) and from BATS 139 (Lipschultz, 2001). The calculated depth-integrated ammonium oxidation by this method (1.5 mmol m 140 141 ² d⁻¹) is remarkably similar to the rate (1.6 mmol m⁻² d⁻¹) obtained by Dore & Karl (Dore and Karl, 1996) for ALOHA using inhibitor-sensitive dark ¹⁴C uptake assays. We then used the stoichiometry of 142 143 ammonia oxidation (i.e., ratio of CO₂ fixed per NH₄⁺ oxidized of 0.1) to calculate the potential 144 contribution of ammonia oxidation (nitrification) to the dark DIC fixation. The remaining dark fixation 145 was assumed to originate from other chemoautotrophic processes and anaplerotic metabolism. We 146 found that the integrated contribution of nitrification to dark DIC fixation is relatively low at both stations (8.8% and 2% at ALOHA and BATS, respectively), suggesting that most of the dark fixation 147 (91.2 and 98% at ALOHA and BATS, respectively) is performed by chemoautotrophs other than 148 149 ammonia-oxidizers and/or anaplerotic metabolism. 150 Since C fixation occurs both at daytime (photosynthesis, chemosynthesis, anaperotism) and nighttime 151 (chemosynthesis, anaplerotism), a more appropriate measure of the total PP would include the DIC





fixation over the entire day (and not only during daytime). The DIC fixation in the light incubation represents the fixation performed by all organisms (photoautotrophs, chemoautotrophs and anaplerotic metabolism) hence, including dark fixation during the daytime. The DIC fixation in the dark bottle accounts for the DIC fixation by all organisms during the nighttime. Assuming that the dark DIC fixation is constant during over the diel cycle, we can calculate the nighttime DIC fixation by dividing the dark daily DIC fixation (in mg C m² d¹) by half (assuming a 12 h dark period). That would imply that the inclusion of dark DIC fixation in PP estimates would increase total PP (DIC fixation) by 2.5% at ALOHA and 11% at BATS. It is important to realize that for anaplerotic DIC fixation this would be a conservative estimate since it has been observed that proteorhodopsin-harboring heterotrophic marine bacteria increase their DIC fixation due to anaplerotic reactions in response to light (González et al., 2008; Palovaara et al., 2014). Moreover, chemoautotrophic DIC fixation rates such as nitrification are reduced in the presence of light. Thus, the chemoautotrophic fixation taking place in the light bottles also represent a conservative estimate.

165

166

167

168169

170

171172

173

174

175176

177

178179

180

181

182 183

184 185

186

152

153

154

155

156

157

158 159

160

161

162

163164

3 Conclusions and implications

Collectively, these results suggest that including total dark DIC fixation into actual PP estimates increases the total PP rates by 5 and 22% at ALOHA and BATS, respectively, and by 2.5 to 11% when only the nighttime DIC fixation is considered. Considering a net primary production (photoautrotrophic) in the global ocean (Field et al., 1998) of ca. 50 Pg C y⁻¹, this range of contribution of the dark DIC fixation (2.5 to 22% of total PP) would translate into ca. 1.2 to 11 Pg C y⁻¹. To put these numbers into context, the C flux associated to dark ocean (>200 m) chemoautotrophy is 0.11 Pg C y⁻¹, and the total respiration C fluxes in the global ocean sediments, the dark ocean and in the euphotic zone are 1.2, 7.3 and 44 Pg C y⁻¹, respectively (Dunne et al., 2007; Middelburg, 2011). This is a substantial amount of organic C produced via DIC fixation currently not accounted for in global C budget estimates, which might have implications for the carbon cycling by the heterotrophic food web. For instance, this, thus far, largely ignored and thus unaccounted source of newly synthesized organic C might help resolving the contrasting views of whether the ocean is net heterotrophic or net autotrophic (Duarte et al., 2013; Ducklow and Doney, 2013; Williams et al., 2013), as well as reconcile the imbalance between the deep ocean heterotrophic C demand and the sinking particulate organic C flux (Baltar et al., 2009; Burd et al., 2010; Steinberg et al., 2008). Moreover, the relevance of incorporating this dark DIC fixation in the estimates of total PP might become even more crucial if the tendency continues towards an increasing ratio of dark to total PP we observed over the past five year period for BATS. Overall, we suggest that the DIC fixation measured with the ¹⁴C method under dark conditions (particularly during nighttime) should be seen as an integral part of the global ocean PP generating new particulate organic carbon potentially available for the marine food web.

© Author(s) 2019. CC BY 4.0 License.





188 References

- 189 Alonso-Sáez, L., Galand, P. E., Casamayor, E. O., Pedrós-Alió, C., and Bertilsson, S.: High
- bicarbonate assimilation in the dark by Arctic bacteria, The ISME Journal, 4, 1581-1590, 2010.
- 191 Baltar, F., Arístegui, J., Gasol, J. M., Sintes, E., and Herndl, G. J.: Evidence of prokaryotic metabolism
- 192 on suspended particulate organic matter in the dark waters of the subtropical North Atlantic,
- 193 Limnology and Oceanography, 54, 182-193, 2009.
- 194 Baltar, F., Arístegui, J., Sintes, E., Gasol, J. M., Reinthaler, T., and Herndl, G. J.: Significance of non-
- 195 sinking particulate organic carbon and dark CO2 fixation to heterotrophic carbon demand in the
- mesopelagic northeast Atlantic, Geophysical research letters, 37, L09602/02010GL043105, 2010.
- 197 Baltar, F., Lundin, D., Palovaara, J., Lekunberri, I., Reinthaler, T., Herndl, G. J., and Pinhassi, J.:
- 198 Prokaryotic responses to ammonium and organic carbon reveal alternative CO2 fixation pathways and
- importance of alkaline phosphatase in the mesopelagic North Atlantic, Frontiers in Microbiology, 7,
- 200 1670, 2016.
- 201 Burd, A. B., Hansell, D. A., Steinberg, D. K., Anderson, T. R., Arístegui, J., Baltar, F., Beaupre, S. R.,
- Buesseler, K. O., DeHairs, F., Jackson, G. A., Kadko, D. C., Koppelmann, R., Lampitt, R. S., Nagata,
- 203 T., Reinthaler, T., Robinson, C., Robison, B. H., Tamburini, C., and Tanaka, T.: Assessing the apparent
- 204 imbalance between geochemical and biochemical indicators of meso-and bathypelagic biological
- activity: What the@ \$#! is wrong with present calculations of carbon budgets?, Deep Sea Research Part
- 206 II: Topical Studies in Oceanography, 57, 1557-1571, 2010.
- 207 Dijkhuizen, L. and Harder, W.: Current views on the regulation of autotrophic carbon dioxide fixation
- via the Calvin cycle in bacteria, Antonie van Leeuwenhoek, 50, 473-487, 1984.
- 209 Dore, J. E. and Karl, D. M.: Nitrification in the euphotic zone as a source for nitrite, nitrate and nitrous
- 210 oxide at Station ALOHA., Limnol. Oceanogr., 41, 1619-1628, 1996.
- 211 Duarte, C. M., Regaudie-de-Gioux, A., Arrieta, J. M., Delgado-Huertas, A., and Agustí, S.: The
- oligotrophic ocean is heterotrophic, Annual Review of Marine Science, 5, 551-569, 2013.
- 213 Ducklow, H. W. and Doney, S. C.: What is the metabolic state of the oligotrophic ocean? A debate,
- Annual Review of Marine Science, 5, 525-533, 2013.
- 215 Dunne, J. P., Sarmiento, J. L., and Gnanadesikan, A.: A synthesis of global particle export from the
- 216 surface ocean and cycling through the ocean interior and on the seafloor, Global Biogeochemical
- 217 Cycles, 21, GB4006, 2007.
- 218 Erb, T. J.: Carboxylases in natural and synthetic microbial pathways, Applied and environmental
- 219 microbiology, 77, 8466-8477, 2011.
- 220 Field, C. B., Behrenfeld, M. J., Randerson, J. T., and Falkowski, P.: Primary production of the
- biosphere: integrating terrestrial and oceanic components, Science, 281, 237-240, 1998.
- 222 González, J. M., Fernández-Gómez, B., Fernández-Guerra, A., Gómez-Consarnau, L., Sánchez, O.,
- 223 Coll-Lladó, M., del Campo, J., Escudero, L., Rodríguez-Martínez, R., Alonso-Sáez, L., Latasa, M.,
- Paulsen, I., Nedashkovskaya, O., Lekumberri, I., Pinhassi, J., and Pedrós-Alió, C.: Genome analysis of
- 225 the proteorhodopsin-containing marine bacterium Polaribacter sp. MED152 (Flavobacteria),
- Proceedings of the National Academy of Sciences, 105, 8724-8729, 2008.



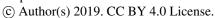


- 227 Harris, G. P., Griffiths, F. B., and Thomas, D. P.: Light and dark uptake and loss of 14 C:
- 228 methodological problems with productivity measurements in oceanic waters, Hydrobiologia, 173, 95-
- 229 105, 1989.
- 230 Herndl, G. J., Reinthaler, T., Teira, E., Aken, H. v., Veth, C., Pernthaler, A., and Pernthaler, J.:
- 231 Contribution of Archaea to total prokaryotic production in the deep Atlantic Ocean., Appl. Environ.
- 232 Microbiol., 71, 2303-2309, 2005.
- 233 Ignatiades, L., Karydis, M., and Pagou, K.: Patterns of dark 14 CO 2 incorporation by natural marine
- phytoplankton communities, Microbial ecology, 13, 249-259, 1987.
- Legendre, L., Demers, S., Yentsch, C. M., and Yentsch, C. S.: The 14C method: Patterns of dark CO2
- fixation and DCMU correction to replace the dark bottle 1, 2, Limnology and Oceanography, 28, 996-
- 237 1003, 1983.
- 238 Li, W. and Dickie, P.: Light and dark 14C uptake in dimly-lit oligotrophic waters: relation to bacterial
- activity, Journal of Plankton Research, 13, 29-44, 1991.
- 240 Li, W. K. W., Irwin, B. D., and Dickie, P. M.: Dark fixation of ¹⁴C: Variations related to biomass and
- productivity of phytoplankton and bacteria., Limnol. Oceanogr., 38, 483-494, 1993.
- 242 Lipschultz, F.: A time-series assessment of the nitrogen cycle at BATS, Deep Sea Research Part II:
- 243 Topical Studies in Oceanography, 48, 1897-1924, 2001.
- Markager, S.: Dark uptake of inorganic ¹⁴C in oligotrophic oceanic waters., J. Plankton Res., 20, 1813-
- 245 1836, 1998.
- 246 Middelburg, J. J.: Chemoautotrophy in the ocean, Geophysical research letters, 38, L24604, 2011.
- 247 Moran, M. A.: Genomics and metagenomics of marine prokaryotes, Microbial Ecology of the Oceans,
- 248 Second Edition, 2008. 91-129, 2008.
- 249 Nielsen, E. S.: Dark fixation of CO2 and measurements of organic productivity. With remarks on
- chemo-synthesis, Physiologia Plantarum, 13, 348-357, 1960.
- 251 Nielsen, E. S.: The Use of Radio-active Carbon (C14) for Measuring Organic Production in the Sea,
- 252 ICES Journal of Marine Science, 18, 117-140, 1952.
- 253 Palovaara, J., Akram, N., Baltar, F., Bunse, C., Forsberg, J., Pedrós-Alió, C., González, J. M., and
- 254 Pinhassi, J.: Stimulation of growth by proteorhodopsin phototrophy involves regulation of central
- 255 metabolic pathways in marine planktonic bacteria, Proceedings of the National Academy of Sciences,
- 256 111, E3650-E3658, 2014.
- 257 Petersen, G. H.: On the analysis of dark fixation in primary production computations, ICES Journal of
- 258 Marine Science, 38, 326-330, 1979.
- 259 Prakash, A., Sheldon, R., and Sutcliffe Jr, W.: Geographic Variation of Oceanic ¹⁴C Dark Uptake,
- 260 Limnology and Oceanography, 1991. 30-39, 1991.
- 261 Reinthaler, T., Van Aken, H. M., and Herndl, G. J.: Major contribution of autotrophy to microbial
- 262 carbon cycling in the deep North Atlantic, Äôs interior, Deep Sea Research Part II: Topical Studies in
- 263 Oceanography, 57, 1572-1580, 2010.
- 264 Segura-Noguera MM, Curless SE, Church MJ, and Karl, D. M.: Ammonium distribution at Station
- 265 ALOHA in the North Pacific Subtropical Gyre, 2014.





266 Steinberg, D. K., B. A. Van Mooy, K. Buesseler, P. W. Boyd, T. Kobari, and Karl, D. M.: Bacterial vs. zooplankton control of sinking particle flux in the ocean's twilight zone, Limnology and 267 268 Oceanography, 53, 1327-1338, 2008. 269 Taguchi, S.: Dark fixation of CO2 in the subtropical north Pacific Ocean and the Weddell Sea, Bulletin 270 of Plankton Society of Japan (Japan), 30, 115-124, 1983. 271 Williams, P. J. l. B., Quay, P. D., Westberry, T. K., and Behrenfeld, M. J.: The oligotrophic ocean is 272 autotrophic, Annual review of marine science, 5, 535-549, 2013. 273 Yool, A., Martin, A. P., Fernandez, C., and Clark, D. R.: The significance of nitrofication for oceanic 274 new production., Nature, 447, 999-1002, 2007. 275 276 277 278 Acknowledgments 279 We would like to acknowledge the great effort of BATS (Bermuda Atlantic Time-series) and ALOHA 280 (A Long-term Oligotrophic Habitat Assessment) stations for generating and making publically available their data. This study was funded by the Austrian Science Fund (FWF) project ARTEMIS 281 282 (P28781-B21) to GJH, and the Rutherford Discovery Fellowship (by the Royal Society of New 283 Zealand). 284 285 286 **Authors contribution** 287 F.B. and G.J.H contributed equally to the development of the paper. 288 289 290 Data availability statement 291 All data are available and were downloaded from the BATS (Bermuda Atlantic Time-series) and 292 ALOHA (A Long-term Oligotrophic Habitat Assessment) stations websites. 293 294 295 Competing interests 296 The authors declare no competing interests.







300

Table 1. Integrated total primary production (PP) (i.e., light - dark DIC fixation), dark DIC fixation and percentage of dark to total PP at station ALOHA (0-175 m) from 1989 to 2000 (11 y) and at station BATS (0-150 m) from 1989 to 2017 (29 y). The contribution of nitrification to dark fixation was calculated based on the global euphotic nitrification rate of 0.195 d-1 (Yool et al., 2007) using published NH₄⁺ concentrations from ALOHA (Segura-Noguera et al., 2014) and from BATS 305 (Lipschultz 2001). The stoichiometry of ammonia oxidation (ratio of CO₂ fixed per NH₄⁺ oxidized of 0.1) was used to calculate the potential contribution of ammonia oxidation (nitrification) to the dark CO2 fixation. The remaining dark fixation was assumed to be from other chemoautotrophic and anaplerotic processes.

ALOHA				
Depth range (m)	Total PP (mg C m ⁻² d ⁻¹)	Dark DIC fixation (mg C m ⁻² d ⁻¹)	% of dark to total	% of dark to total PP (calculated for daily 12h
0-65	289.1	10.7	3.7	dark fix)
65-175	117.5	10.1	8.6	4.3
0-175	406.6	20.8	5.1	2.5

Depth range (m)	nitrification (mmol NH ₄ ⁺ m ⁻² d ⁻¹)	% dark DIC fixation from nitrification	% dark DIC fixation from other chemolitho-autotrophic and anaplerotic reactions	% of dark DIC fixation from other chemolithoautotrophic and anaplerotic processes to total PP
0-70	0.5	5.4	94.6	3.5
70-150	1.1	12.5	87.5	7.5
0-150	1.5	8.8	91.2	4.7

https://doi.org/10.5194/bg-2019-223 Preprint. Discussion started: 11 June 2019 © Author(s) 2019. CC BY 4.0 License.





BATS				
Depth	Total PP	Dark DIC fixation	% of dark to total PP	% of dark to total PP
range (m)	(mg C m ⁻² d ⁻¹)	(mg C m ⁻² d ⁻¹)		(calculated for daily 12h
				dark fix)
0-70	314.2	54.3	17.3	8.6
70-150	103.8	37.9	36.5	18.2
0-150	418.0	92.2	22.1	11

Depth range (m)	nitrification (mmol NH ₄ ⁺ m ⁻² d ⁻¹)	% of dark DIC fixation from nitrification	% of dark DIC fixation from other chemolithoautotrophic and anaplerotic processes	% of dark DIC fixation from other chemolithoautotrophic and anaplerotic processes to total PP
0-70	0.7	1.5	98.5	17.0
70-150	0.9	2.7	97.3	35.5
0-150	1.6	2.0	98.0	21.6





315 Figures

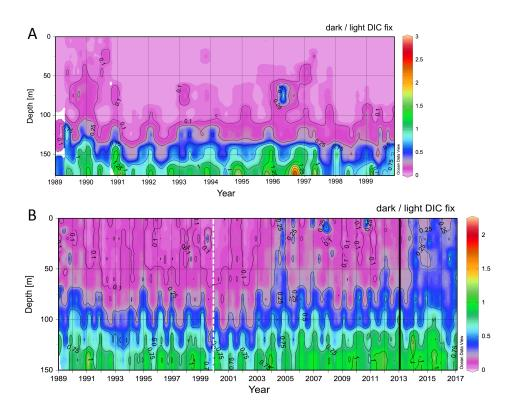


Fig 1. Variation in the ratio of dark to light DIC fixation rates (A) at ALOHA (from 1989 to 2000) and (B) at BATS (from 320 1989 to 2017). The dashed line in the plots for BATS indicates the recent years in record in the ALOHA dataset. The solid black line highlights a potential shift in the year 2013.





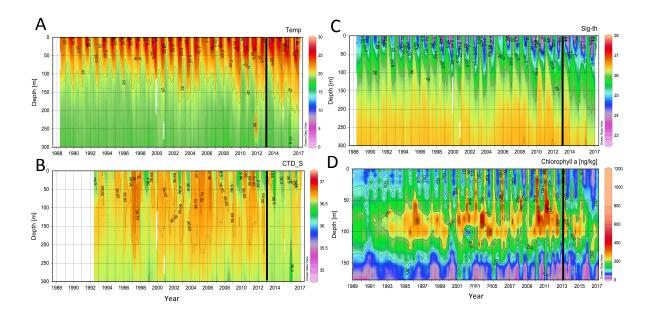


Fig 2. Variation in (A) temperature (°C), (B) salinity, (C) sigma-t, and (D) Chlorophyll-*a* at BATS (from 1989 to 2017). The solid black line highlights a potential shift in the year 2013.

330

325